South Alaska Peninsula Salmon Fisheries Overview

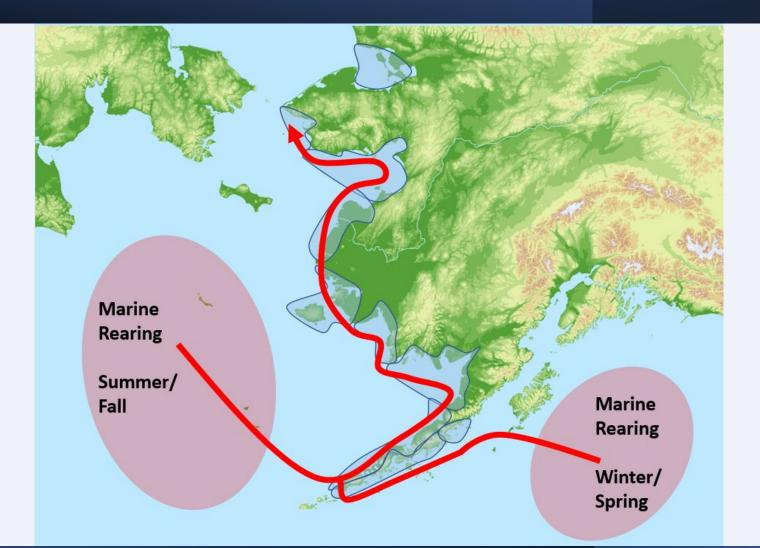
Senate Resources Committee April 28, 2023

Commissioner Doug Vincent-Lang



Coastal Western Alaska Chum Salmon Marine Life History





Coastal Western Alaska Chum Salmon Marine Life History



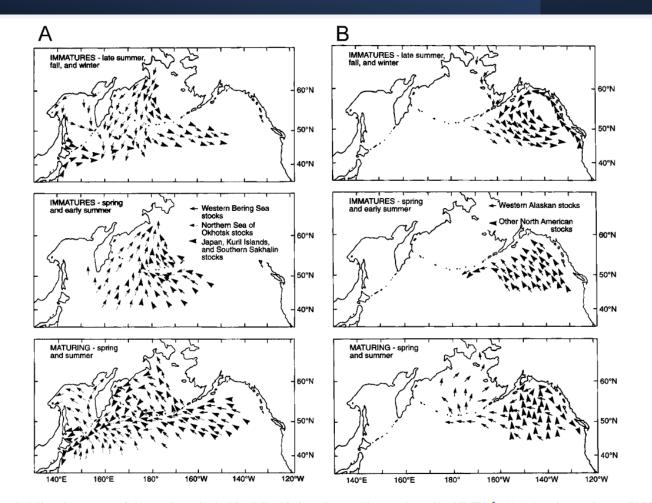
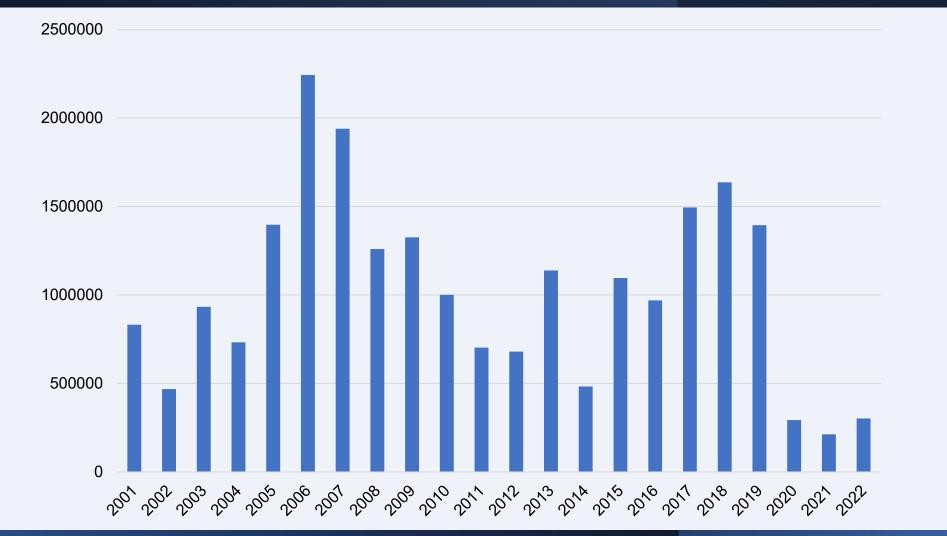


Figure 1. Migration routes of chum salmon in the North Pacific based on studies conducted by NMFS.² (A) Asian chum salmon, (B) North American chum salmon.

Bristol Bay Chum Salmon Harvests





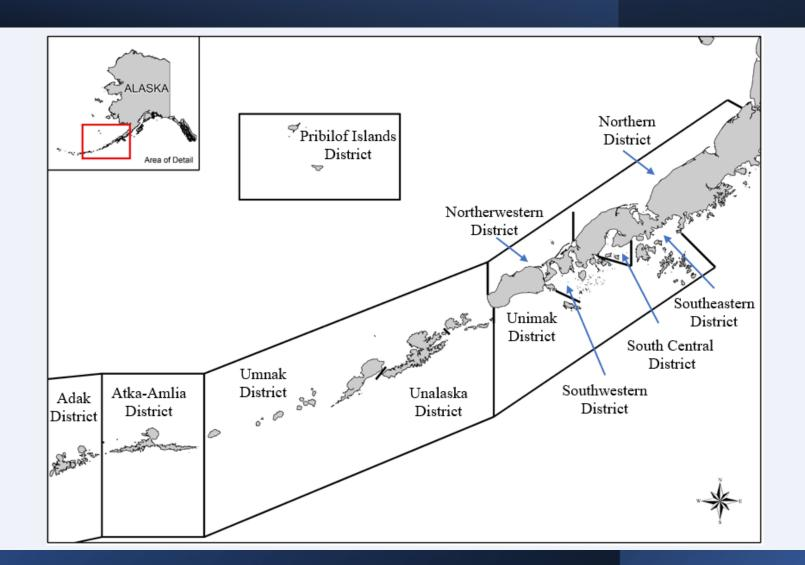
Every Salmon Counts





Area M Geography





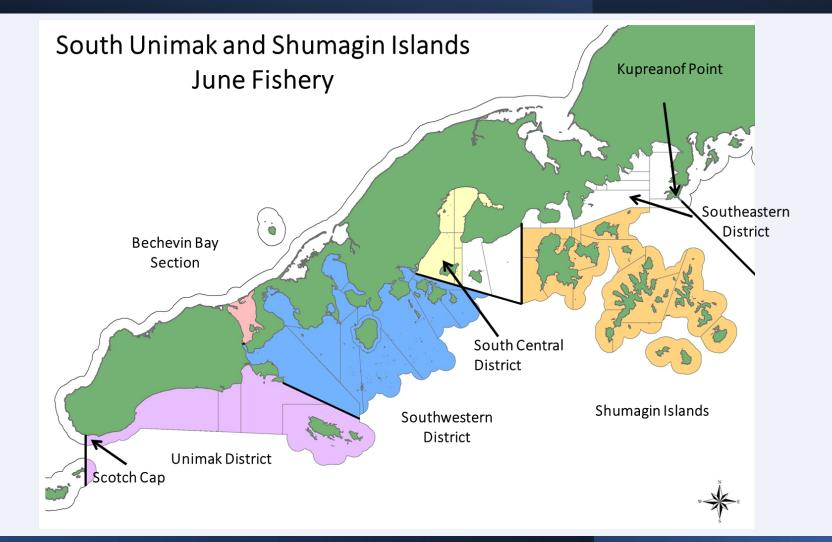
South Alaska Peninsula Geography





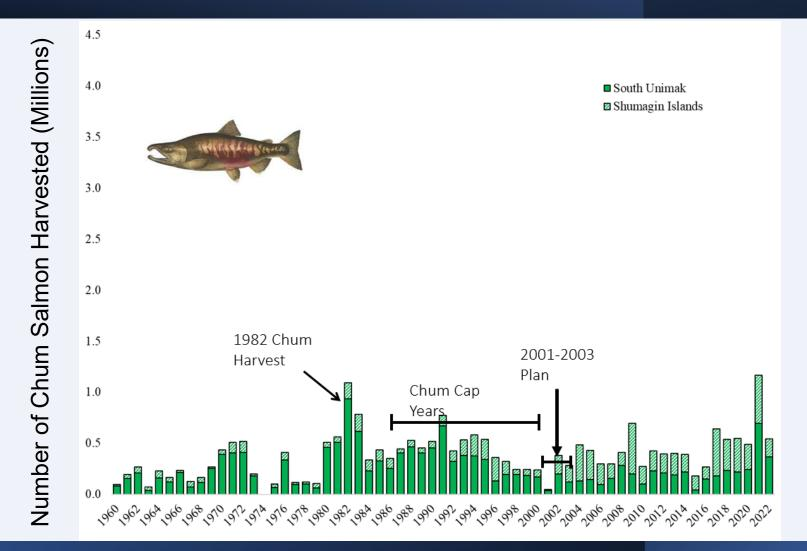
South Alaska Peninsula Fishing Districts





South Alaska Peninsula June Fishery Chum Harvests







South Alaska Peninsula Chum Harvests

Total 2022 South Pen Harvest: 817,279 chum

• 78% of 10-year average

June: 544,137 (67% of total South Peninsula)

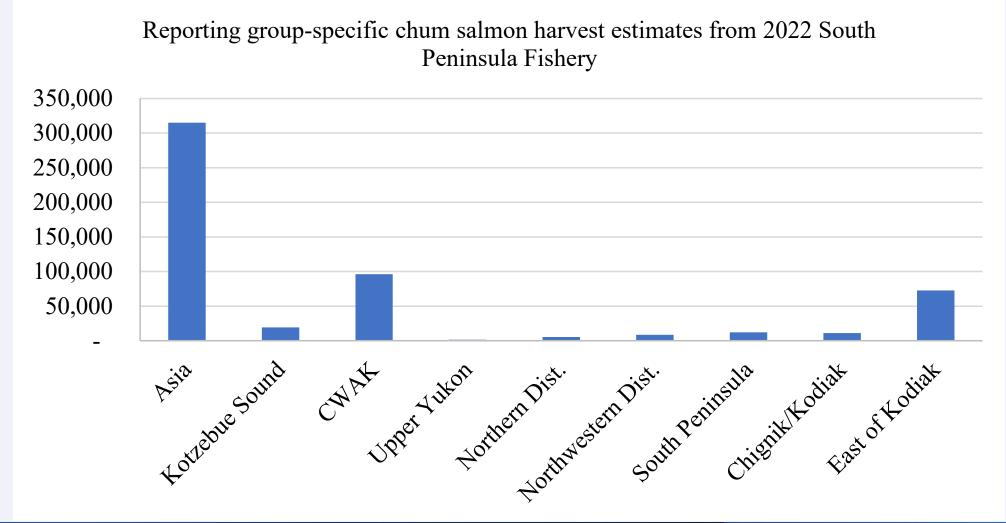
- Majority in June Unimak Seine (321,875 40% of total)
- Groups > 5%: Asia (315,162 58%), CWAK (96,466 18%) and East of Kodiak (72,812 13%)

Post-June: 270,142 (33% of total South Peninsula)

- Majority in July SE/SC Seine (126,102 15% of total)
- Groups > 5%: South Peninsula (95,237 35%), East of Kodiak (65,242 24%), Chignik/Kodiak (60,864 – 23%), and Asia (30,674 – 11%)

2022 Chum Harvests by Stock Group







Historic Chum Harvests by Stock Group



South Alaska Peninsula June Fishery Regulatory History



- 1960's to mid-1970's fishing periods 4.5 to 7 days per week
- Mid-1970's to mid-1980's fishing depended on strength of forecasted Bristol Bay sockeye salmon run
 - Establishment of guideline harvest levels (GHLs) based on average historic catches
- 1984–1986 fishing time limited to 96 hours per week and no more than 72 consecutive hours to allow "escapement windows"

South Alaska Peninsula June Fishery Regulatory History (Continued...)



1986–2001 Bristol Bay GHLs and chum salmon caps

 Caps ranged from 350,000 chum salmon to 900,000 chum salmon with a variety of methods to calculate cap from hard caps, % of sockeye harvest, to "floating cap"

2004-2022 set fishing periods or fishing "windows" established

- Various changes to windows over previous BOF cycles
- 2016 establishment of "Dolgoi Island" area to manage for Chignik-bound sockeye salmon
- 2022 RC 104 implemented a 50% reduction for purse seine gear

South Alaska Peninsula June Fishery Economic Importance



Sand Point, King Cove, Cold Bay, and False Pass: June fishery 2013–2022 averages

- 40% of exvessel value of South Alaska Peninsula fisheries
- 24% of exvessel value of entire Area M fisheries
- Total exvessel value for June fishery average = \$9,651,682

Department of Revenue estimated revenue reductions for FY2024

- Fishery Business Tax \$(622.40)
 - \$(311.2) UGF
 - \$(311.2) DGF Shared Tax
- Seafood Marketing Assessment \$(91.80)
 - \$(91.8) Other Statutory Designated Program Receipts

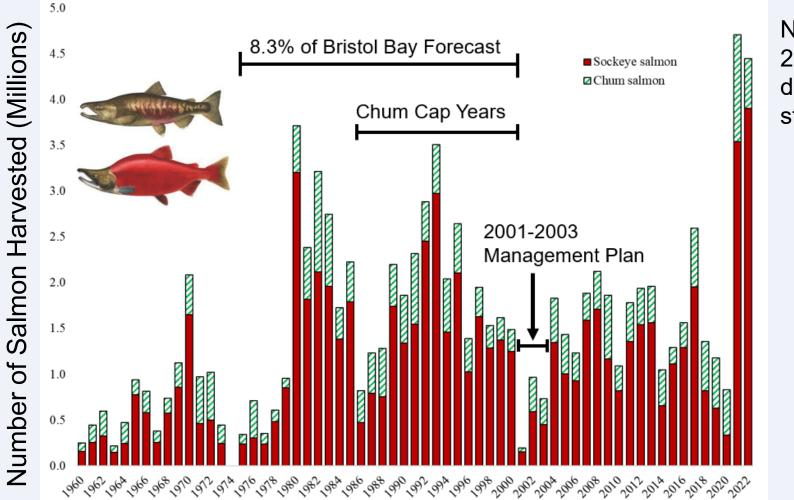
Proposal 140 Calendar



June 2023 Schedule									
Sunday	Monday	Tuesday	Wednesday	Thursday	Friday	Saturday			
				1	2	3			
Proposed fishing times for seine and drift									
Current Fishing Periods									
4	5	6	7	8	9	10			
		6 a.m.	Open 64 hours (<u>Set Gillnet Gear On</u>	<u>ly) e</u>		6 а.т.			
11	12	13	14	15	16	17			
		16 hours ¹⁰ pm		u 16 hours الم	u 16 hours الم				
Open 88 hours		10 p.m.		6 a.m.	Open 88 hours				
18	19	20	21	22	23	24			
					u 16 hours الم				
10 p.m.		6 a.m.	Open 88 hours		10 p.m.				
25	26	27	28	29	30				
u: 16 hours الم		una 16 hours المربق 16 hours المربق 16 hours							
6 a.m.	Open 88 hour	S	10 p.m.						

South Alaska Peninsula June Fishery Chum & Sockeye Harvests





Note: Low harvest in 2001 was due to price dispute and fisherman strike in June

Adopted Fishing Calendar



June 2023 Gear Types Schedule									
Sunday	Monday	Tuesday	Wednesday	Thursday	Friday	Saturday			
				1	2	3			
Seine gear fishing periods									
Set and drift gillnet gear fishing periods									
4	5	6	7	8	9	10			
			Open 64 hours et Gillnet Gear (6 a.m.				
11	12	13	14	15	16	17			
Open 68 hours		2 a.m.	76 hr closure		Open 66 hours				
Open 88 hours		10 p.m.		6 a.m.	Oj	oen 88 hours			
18	19	20	21	22	23	24			
11:59 p.m.	32 hr closure	8 a.m.	Open 88 hours		11:59 D. M.	32 hr closure			
10 p.m.	300,000 chum trigger evaluation point	6 a.m.	Open 8	88 hours	10 р.т.	450,000 chum trigger evaluation point			
25	26	27	28	29	30				
Open 88 hours									
Image: Second									

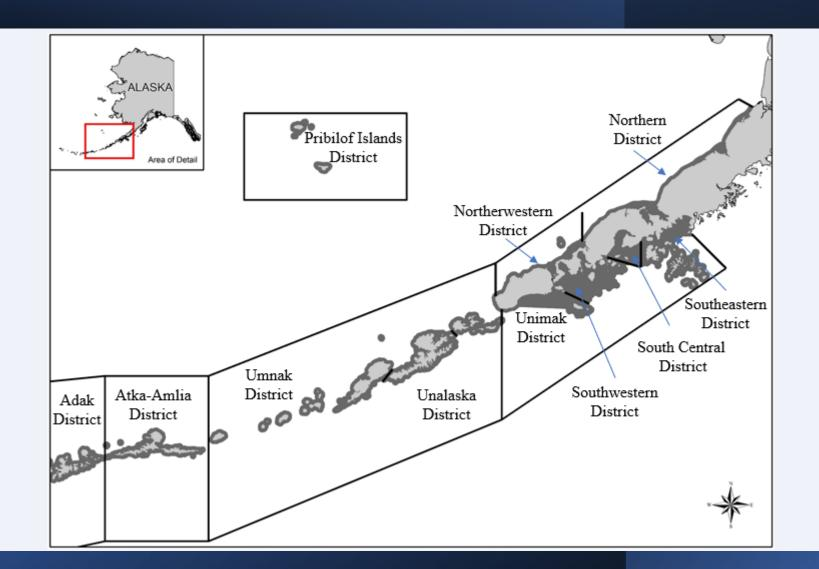
Compromise Solutions





SB 128 Closures





SB 128 Closures



Close all Area M sections and districts to commercial salmon fishing from June 10 through June 30

- Minimal impact to Aleutians as it is escapement-based for pink salmon in mid-July to early-August
- Northern District is escapement-based management for sockeye salmon in June with local harvest opportunities
 - Four weirs and aerial surveys measure escapement abundance and run-timing
 - Chum salmon harvest in June is minor compared to South Peninsula:
 20 yr. average = 2,494 chum salmon and recent 5 yr. average = 979 chum salmon
- Northwestern District in June is escapement-based management for sockeye salmon
- June economically important to Area M communities of Sand Point, King Cove, Cold Bay, False Pass, Nelson Lagoon, and Port Heiden
 - June harvest over past 5 years has contributed 11% to 55% of the total Area M exvessel value

Questions?





Contact Information



Doug Vincent-Lang, Commissioner 907-465-6141, <u>doug.vincent-lang@alaska.gov</u>

