

January 31, 2023

AGENDA

1) Retrospective

"The year so far"

- Federal Funding & Infrastructure Investment and Jobs Act (IIJA) to Date
- Opportunities & Lessons Learned

2) Planning

"It all starts in planning"

Family of Plans & Recent Changes

3) Deployment

"We're doers. We do"

- Strategic Partners
- Community-driven Planning
 - **New State Funding Programs**



RETROSPECTIVE





FEDERAL FUNDING OVERVIEW



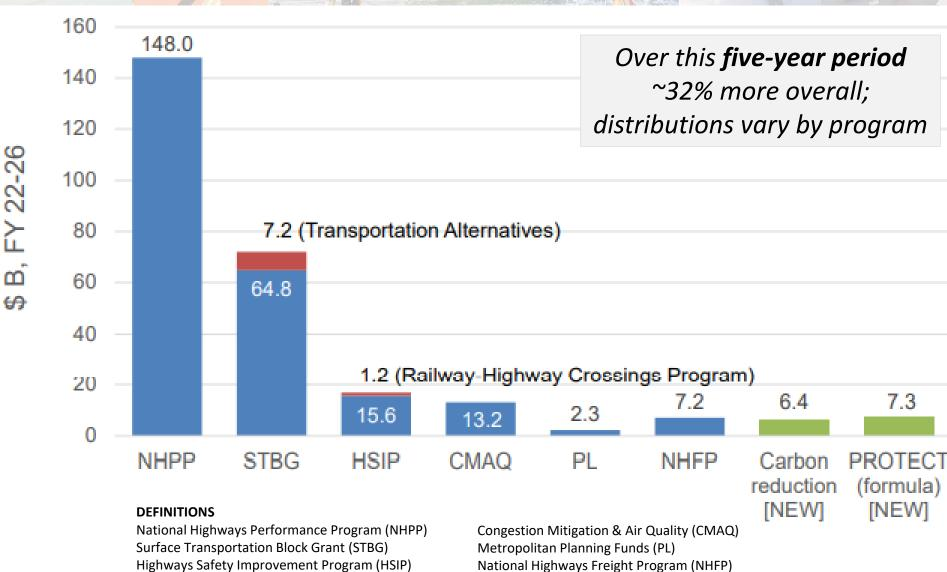
Program Examples	State	МРО	Local	Tribe	PA*	Territory	FLMA*
Apportioned programs (formula)	✓						
Bridge Program (formula)	✓			✓			
National Electric Vehicle Formula Program	✓		✓				
Safe Streets and Roads for All program		✓	✓	✓			
Promoting Resilient Operations for Transform	✓	✓	✓	✓	✓		✓
Charging and Fueling Infrastructure Program	✓	✓	✓	✓	✓	✓	
Congestion Relief Program	✓	✓	✓				
Bridge Investment Program (discretionary)	✓	✓	✓	✓	✓		✓
Reconnecting Communities Pilot Program	✓	✓	✓	✓			
Rural Surface Transportation Grants	✓		✓	✓			
Infrastructure for Rebuilding America	✓	✓	✓	✓	✓		✓
National Infrastructure Project Assistance	✓	✓	✓	✓	✓		
Local and Regional Project Assistance	✓	✓	✓	✓	✓	✓	



PA* - Special purpose district or <u>public authority</u> with transportation function FLMA* - Federal Land Management Agency

EIGHT APPORTIONED PROGRAMS





Transportation (PROTECT)

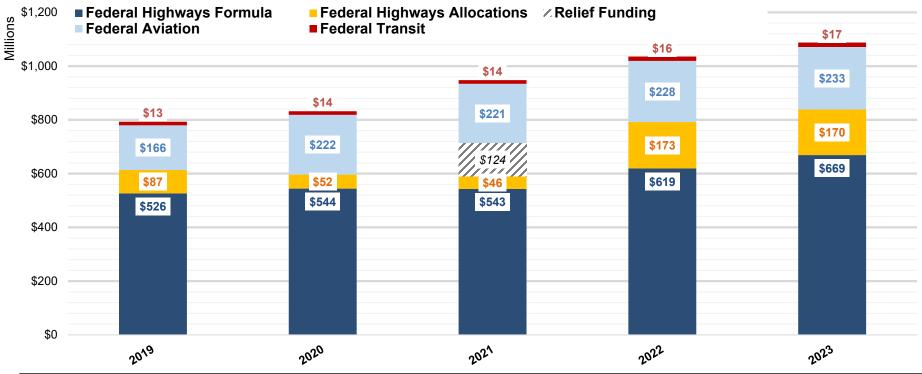


2023

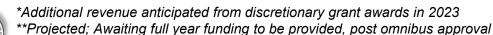
Promoting Resilient Operations for Transformative, Efficient, and Cost-Saving

ALASKA'S TRANSPORTATION SHARE





Fiscal Year	Federal Highways		Relief Funding	Federal Aviation	Federal Transit	Total
	Formula	Allocations				
2019	\$526,269,793	\$87,364,461		\$166,000,000	\$13,493,968	\$793,128,222
2020	\$544,386,280	\$52,008,236		\$222,200,000	\$13,654,331	\$832,248,847
2021	\$543,009,285	\$46,434,890	\$124,402,044	\$220,500,000	\$13,677,640	\$948,023,859
2022	\$619,147,829	\$172,669,691		\$227,500,000	\$16,486,340	\$1,035,803,860
2023*	\$669,036,764	\$169,509,538**		\$232,500,000**	\$16,747,556	\$1,087,793,858
10 Year Total	\$5,341,913,925	\$611,858,895	\$124,402,044	\$1,974,900,000	\$127,606,344	\$8,180,681,208



FEDERAL FORMULA PROGRAMS

(in millions)

	FAST	IIJA			\$4,000					
	FFY22-FFY26 (inflation adj. est.)	FFY22-FFY26 (expected)	FAST vs. IIJA 5 Year DELTA	Growth % of Total	\$3,500					
National Highways	\$1,527.90	\$1,755.40	\$227.50	41.90%	\$3,000					
Surface Transportation	\$706.70	\$739.20	\$32.60	6.00%						
Off-System Bridges	\$21.90	\$22.90	\$1.00	0.20%	\$2,500					
Highway Safety	\$169.80	\$203.50	\$33.70	6.20%	\$2,000		_			
Sec. 154 & 164 Penalty	\$123.30	\$140.30	\$17.00	3.10%						
Congestion Mitigation & Air	\$152.60	\$152.90	\$0.40	0.10%	\$1,500					
National Highways Freight	\$98.30	\$88.70	(\$9.60)	-1.80%	\$1,000					
Transportation Alternatives	\$27.90	\$71.10	\$43.20	8.00%	¥ 1,000					
Recreational Trails	\$8.10	\$20.70	\$12.60	2.30%	\$500					
Statewide Planning	\$57.90	\$65.20	\$7.30	1.30%	\$0					
PROTECT (new)	\$0.00	\$93.10	\$93.10	17.10%	ΨΟ		FFY22-FFY26 (inflation adj. est.)		FFY22-FFY26 (expected)	
Carbon Reduction (new)	\$0.00	\$81.90	\$81.90	15.10%	■ Federal	Trans	sit Administration (FTA)	■Rail-H	lazard Crossings	
Metropolitan Planning	\$12.90	\$15.60	\$2.70	0.50%	Metropolitan Planning ■Carbon Reduction (ch		
Rail-Hazard Crossings	\$6.50	\$6.40	(\$0.10)	0.00%	6 ■ Recreational Trails ■ Transportation Alterna		portation Alternatives Pr	ogram		
Federal Transit	\$68.80	\$85.00	\$16.20	2.90%	 National Highways Freight Sec. 154 & 164 Penalty Funds Congestion Mitigation 8 Highway Safety 		ay Safety	uality		
TOTAL	\$2,982.60	\$3,541.90	\$559.50		■ Off-System Bridges ■ Surface Transportatio ■ National Highways		ce Transportation			



- 1. "Disconnected" from land-use, community, and regional needs
- 2. "Silo Mentality" vs. "Team mindset"
- 3. Legacy systems and data practices; Information dominance
- 4. Planning holistically; Multimodal level-of-service (LOS)
- 5. Current regulations are onerous, outdated, and obsolete
- 6. Slow-moving bureaucracies & processes
- 7. Vague working definitions for urban, rural, remote, resiliency, etc.

PLANNING





FAMILY OF PLANS



Long-Range Transportation Plan

Multimodal Statewide Plan

POLICIES, GOALS, & OBJECTIVES

TIER II

Strategic Investment Plan

From LRTP: (1) Goals, Policies & Actions; (2) Regional Priorities; (3) Modal Opportunities

FUNDING
DISTRIBUTION &
INVESTMENT LEVELS

TIER III

Modal & System Plans

From LRTP:

- Goals & Objectives
- Modal Facts & Opportunities

From Strategic Plans:

- Funding Distribution
- Fiscal Constraint
- Program Objectives & Criteria

TIER IV Regional, Area, &

Corridor Plans

From LRTP:

- Goals & Objectives
- From Modal & System Plans:
 - Modal Requirements
 - Level of Service

From Strategic Plans:

- Funding Distribution
- Fiscal Constraint

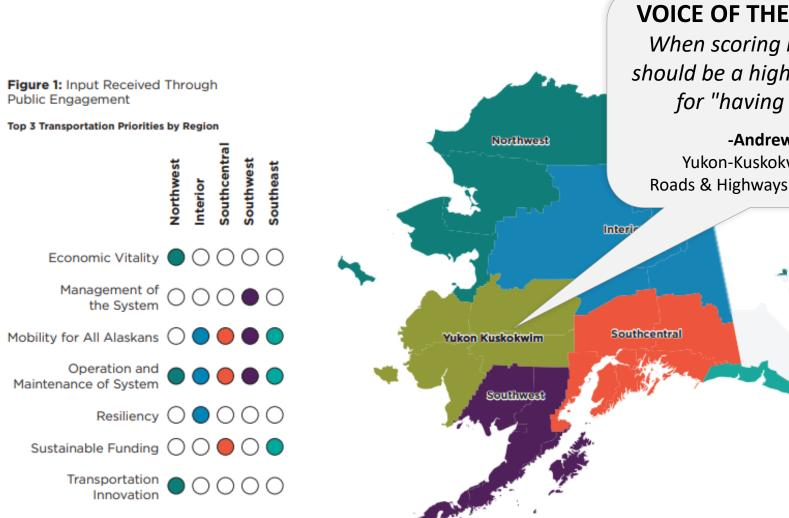
REGIONAL PRIORITIES, STRATEGIES, ACTIONS, & PROJECTS!



PUBLIC PERCEPTIONS OF REGIONAL PRIORITIES



11



Note: Priorities marked are the top three for each region, based on survey results. There were no responses from Yukon Kuskokwim.

VOICE OF THE CUSTOMER

When scoring maybe there should be a high priority given for "having nothing."

-Andrew Guy

Yukon-Kuskokwim Region Roads & Highways Advisory Board

STRATEGIC INVESTMENT AREAS



SAFETY

ECONOMIC VITALITY

STATE OF GOOD REPAIR (SOGR)

RESILIENCY

SUSTAINABILITY







FAMILY OF PROGRAMS

2023



Existing Programs

1. Solicitations

a) Community Transportation, Transportation
 Alternatives, and Harbors Program

2. State Programs

a) Examples: Highway Safety Improvement Program, Bridge, Culverts, Research, etc.

New Programs

1. Solicitations

- a) Safe Ice Roads for Alaskans
- b) Rural Ports, Docks & Barge Landings
- c) Community Bridge Program
- d) Sustainable Transportation Program

2. State Programs

- a) Carbon Reduction Program (CRP)
- b) Promoting Resilient Operations for Transformative, Efficient, and Cost-Saving Transportation (PROTECT)







SAFE ICE ROADS FOR ALASKANS



Cycle	Annually
Timeline	11/30/2022 Awards Announced!
Amount	\$2,000,000
Eligible Activities	Planning, preparation, surveying, ice road construction, preventative maintenance, safety measuring & observing, marking, and closures
Eligible Entities	Cities, villages, tribes & political sub-division of government

Awards


<u>Awa</u>	<u>irds</u>	
1.	Native Village of Napaimute	\$450,000
2.	Tanana Tribal Council	\$32,000
3.	Crooked Creek Traditional	\$60,000
4.	Village of Wainwright	\$375,000
5.	Northwest Arctic Borough	\$300,000
6.	Village of Aniak	\$160,000
7.	Chuathbaluk Traditional	\$20,000
8.	Native Village of Kalskag	\$15,000
9.	Whitestone Community Assoc.	\$80,000
10.	North Slope Borough	\$250,000

COMMUNITY BRIDGE PROGRAM

Cycle	Every 2 years
NOFO	CY2023 Quarter 1
Amount	\$54,000,000
Eligible Activities	Bridges on the National Bridge Inventory (NBI), replacing poor bridges, rehabilitating fair bridges, bridge preservation & protection, tribally owned bridges on public roads, and projects that replace/rehabilitate culverts on the NBI



Local or community government, villages, tribal entities, & Political sub-divisions of government







RURAL PORTS, **DOCKS & BARGE LANDINGS**

Cycle	Every 2 years
Anticipated NOFO	CY2023 Quarter 2
Funding Amount	\$27,000,000
Eligible Activities	Rural ports, docks, barge landings, and rural coastal infrastructure
Eligible Entities	Local or community government, villages, tribal entities, & political sub-divisions of government not connected by roads



STRATEGIC PARTNERS



Alaska Municipal League

Alaska Regional Development

Organizations (ARDORs)

Alaska Energy Authority

Denali Commission

SEALASKA

Southeast Conference

US Fish & Wildlife

National Park Service

National Forest Service

Western Federal Lands



COMMUNITY-DRIVEN PLANNING





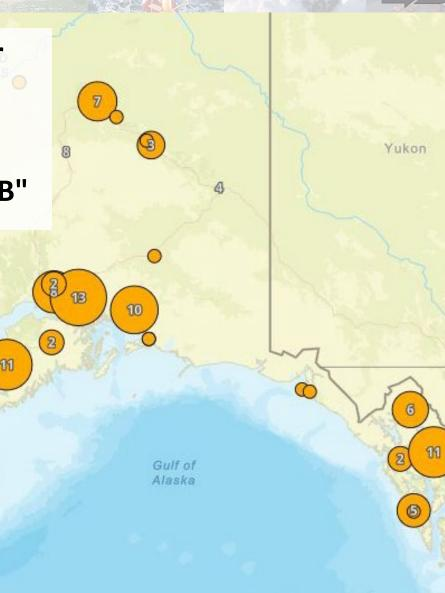


APPROACH TO DISCRETIONARY GRANTS



- Not competing with each other
- **Grant coordination team**
- Strategic partners
- Online clearinghouse: "The HUB"

Bristol Bay





Questions? Thank you.

JAMES MARKS
Division Director
W. (907)465-6981
JAMES.MARKS@ALASKA.GOV



