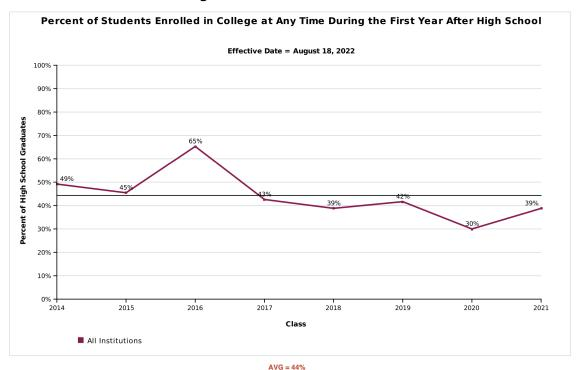
## Postsecondary Data for Alaska's Schools

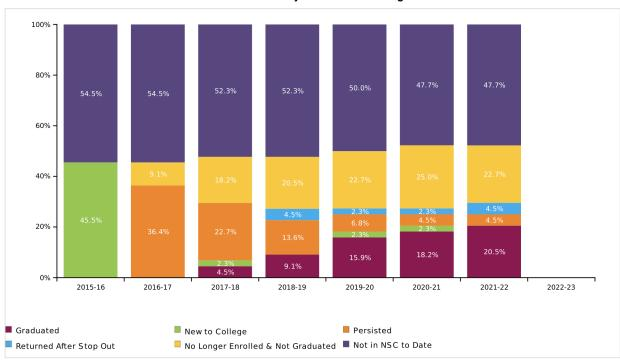


Bethel Regional High School

Report Run Date: 08/27/2022 05:01 PM

NATIONAL STUDENT CLEARINGHOUSE

Class of 2015 Postsecondary Enrollment and Progress

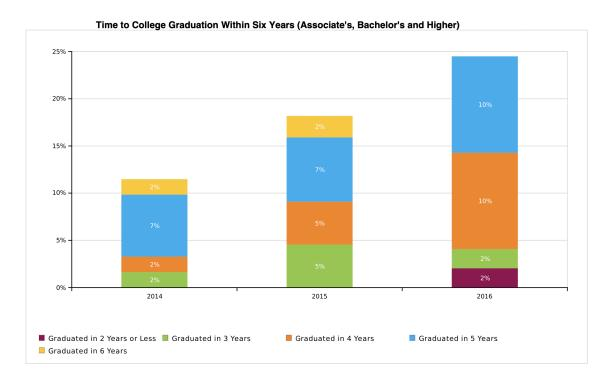


Bethel Regional High School

Report Run Date: 08/27/2022 05:01 PM

NATIONAL STUDENT CLEARINGHOUSE

## Postsecondary Data for Alaska's Schools



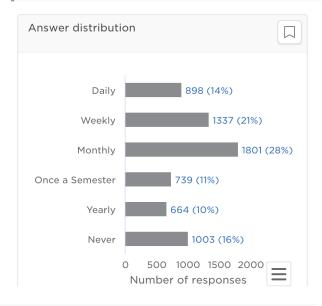
## Bethel Regional High School

Report Run Date: 08/27/2022 05:01 PM

NATIONAL STUDENT CLEARINGHOUSE



How often do you have conversations with your child about career or college preparation?



1

If your district is interested in receiving National Student Clearinghouse data, contact the Alaska Commission on Postsecondary Education at eed.acpe-execdirector@alaska.gov.

1

The School Climate & Connectedness Survey also provides insights on future plans as early as middle school. For support accessing either of these data sources, Contact Emily Ferry, eferry@aasb.org, (907) 463-1660.



I want very much to get more education after high school.





