

Dom Pannone, Administrative Services Director

February 21, 2023

Alaska Marine Highway Operations Board (AMHOB)

ABOUT THE BOARD

- Replaced the Marine Transportation Advisory Board (MTAB) with passage of HB 63 in 2022
- Statutory responsibility (AS 19.65.011) to provide recommendations to DOTPF for the AMHS short-term plan and comprehensive long-term plan



PROGRESS REPORT (TO-DATE)

- Bi-weekly and monthly meetings over the last year reviewing significant AMHS background materials
- Planning work sessions toward a short-range plan (in-progress)
- Visits to Ketchikan AMHS
 Headquarters and Vigor Shipyard

BOARD COMPOSITION

- Alan Austerman (Public Seat, Kodiak)
- Wanetta Ayers (Public Seat, Anchorage)
- Cynthia Berns (AK Native org Seat, Anchorage)
- Larry "Norm" Carson (Public Seat, Pelican)
- Paul Johnsen (Public Seat, Petersburg)
- Deputy Comm. Katherine Keith (DOTPF, Anchorage)
- Shirley Marquardt, Chair (Public Seat, Anchorage)
- Captain Keith Hillard (Union Seat, Juneau)
- Captain Ed Page, Vice Chair (Public Seat, Juneau)



Organization

COMMISSIONER

Ryan Anderson, P.E. 25-0001 (XE) 28

AMHS

Division Director/General Manager

Tony Karvelas, Acting 25-2342 KTN (XE) 27

Deputy Commissioner

Katherine Keith 25-0008 (XE) 28

Marine Operations Manager

Marine Trans Services Manager Umeko Seaver, Acting 25-3339 KTN (XE) 25

Business Enterprise & Development Manager

Marine Trans Services Manager Matt McLaren 25-3602 KTN (XE) 25

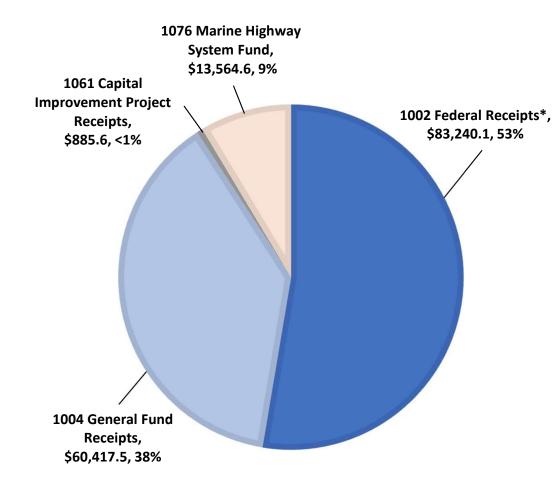
Marine Engineering Manager

Marine Trans Services Manager Cisco Flores/Troy Sherrill 25-3346 KTN (XE) 25



Alaska Marine Highway System

CY2024 Budget - \$158.1 Million



*Backfill Language: 1076 Marine Highway System Fund, HB 39 Sec. 20

1002 Federal Receipts	\$ 83,240.1
1004 General Fund Receipts	\$ 60,417.5
1061 Capital Improvement Project Receipts	\$ 885.6
1076 Marine Highway System Fund	\$ 13,564.6
CY2024 Total	\$ 158,107.8

Previous Year Budgets

	CY2023 (12 months)
FED	\$ 83,240.1
UGF	\$ 60,150.6
CIP & OTHER	\$ 870.1
Totals	\$ 144,260.8

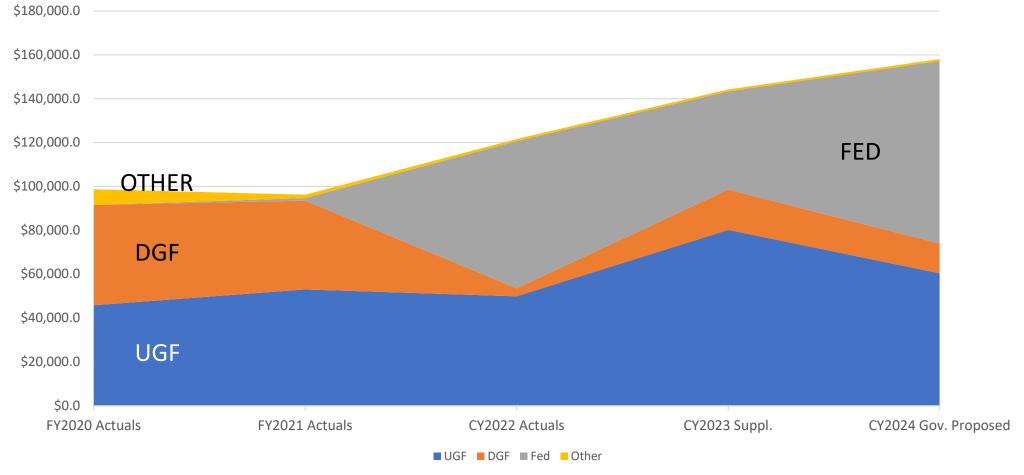
	FY2022 "BRIDGE" (6 months)	CY2022 (12 months)
FTA	\$ 26,196.0	\$ 21,804.2
FHWA	\$ 33,393.7	\$ 31,374.1
CIP & OTHER	\$ 1,099.3	\$ 872.1
MFT	\$ 1,808.6	\$ 3,617.1
UGF	\$ 1,738.5	\$ 61,000.0
Totals	\$ 64,236.1	\$ 118,667.5

\$ in thousands unless denoted otherwise





Funding History



	FY2020 Actuals	FY2021 Actuals	CY2022 Actuals	CY2023 Suppl.	CY2024 Gov.
UGF	\$ 45,820.5	\$ 53,061.8	\$ 49,909.3	\$ 80,150.6	\$ 60,417.5
DGF	\$ 45,730.7	\$ 40,501.3	\$ 3,617.1	\$ 18,416.3	\$ 13,564.6
Fed	\$ -	\$ 1,122.4	\$ 67,152.7	\$ 44,823.8	\$ 83,240.1
Other	\$ 7,131.8	\$ 1,525.2	\$ 972.3	\$ 870.1	\$ 885.6
Grand Total	\$ 98,683.0	\$ 96,210.7	\$ 121,651.4	\$ 144,260.8	\$ 158,107.8



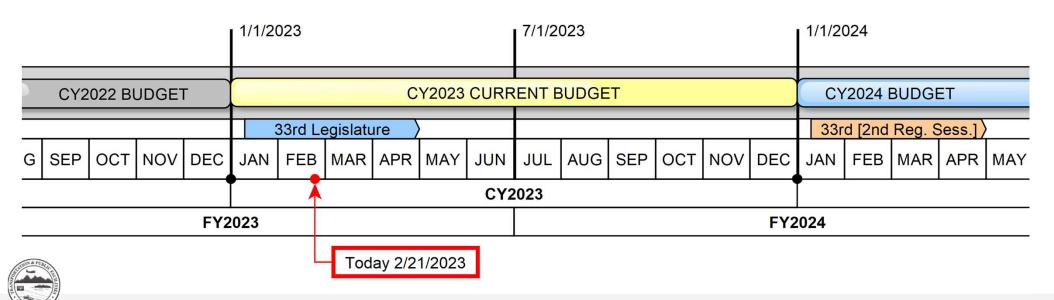
Note: CY2022 actuals based on posting line run dates, CY2022 closeout still in progress.

\$ in thousands unless denoted otherwise

Forward Funding

Benefits

- Shift budget out 6 months, creates a calendar year budget
- Provides additional 6 months after legislative decisions for planning & implementation
- Funding levels & budget doesn't break mid-summer
- Known funding is one component of providing earlier, year-long schedules
- Better timing with Legislative Regular Sessions



Federal Transit Administration Grant

Operating Grant for Rural Ferry Service - \$44.8M

July 8, 2022 Notice of Funding Opportunity (NOFO)

"The maximum Federal share for operating projects selected under the Rural Ferry Program is 50 percent."

"Only net operating expenses are eligible for assistance."

Infrastructure Investment and Jobs Act - Sec. 71103 FERRY SERVICE FOR RURAL COMMUNITIES.

"...establishes a Ferry Service for Rural Communities Program that makes federal resources available to states to ensure basic essential ferry service is provided to rural areas."

\$200M nationally, annually for five years (\$1B total)

"...operated a regular schedule at any time during the 5-year period ending on March 1, 2020; and served not less than 2 rural areas located more than 50 sailing miles apart."



Funds and Balances



Alaska Marine Highway System Fund (1076)

AS 19.65.060, AS 37.05.550

Fund Balance \$28,572.2

Obligated by APPR -\$8,014.5

Available for Appropration \$20,557.7

CH. 15 SLA 22 (HB 322)

"balances of which do not lapse under AS 37.25.010"

AMHS Vessel Replacement Fund (1082)

AS 37.05.550

Fund Balance \$43,581.4

Obligated by APPR -\$21,768.8

Available for Appropration \$21,812.6

\$22M Ocean Going Vessel, Construction Match (\$22M – FY2018)

"money appropriated to the fund does not lapse"



\$ in thousands unless denoted otherwise

Fund balances as of 2/17/2023 \$ in the

Service Levels and Schedule

Sample Service Levels 2022 vs Proposed 2023

SGY	194	64%
HNS	374	48%
HNH	187	43%
TKE	43	47%
GUS	94	43%
ANG	56	36%
PEL	17	0%
SIT	58	34%
KAE	34	44%
PSG	123	41%
WRG	122	41%
ANB	403	50%
YPR	12	83%
BEL	48	52%
SDV	71	77%
ном	152	86%
ORI	86	70%
ouz	86	70%
KOD	100	90%

6 Vessels Operating LIT, LEC, TUS, AUR, HUB, Mainliner

3 Vessels in LayupMainliner, MAT, TAZ



Supplemental Service

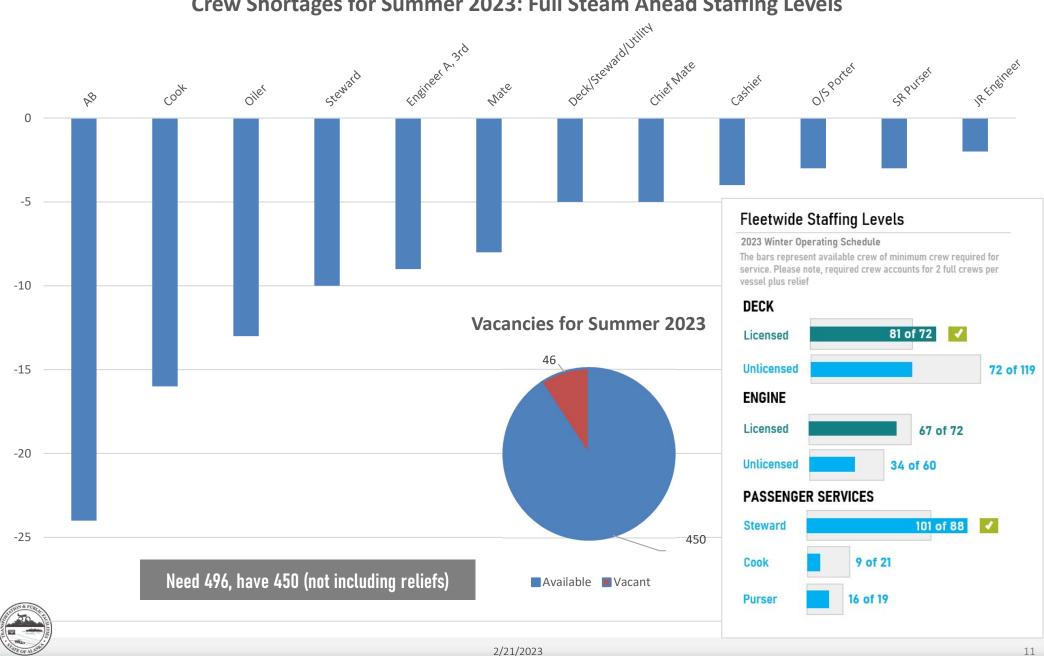
	Routes	Avg. Pax. / Trip	Avg. Veh. / Trip	Provider	NTE F
FY2010	Northern Panhandle/Village Route	22	1	Allen Marine	\$350.0
FY2011	Northern Panhandle/Village Route	28	2	Allen Marine	\$200.0
	Whittier/Chenega, Valdez/ Tatitlek	1	ı	Allen Marine	\$250.0
	Whittier/Chenega, Valdez/ Tatitlek	6	-	Kimberline Water Taxi	\$30.0
	Juneau/Angoon/Tenakee	25	3	Allen Marine	\$125.0
FY2013	Seldovia	1	4	Alaska Marine Transport and Salvage	\$50.0
	Angoon, Gustavus, Hoonah, Kake, Pelican, Sitka, Tenakee, Haines, Skagway	24	0	Allen Marine and Goldbelt	\$100.0
FY2021	Angoon, Gustavus, Hoonah, Pelican, Tenakee	7	-	Allen Marine and Goldbelt	\$200.0/\$400.0



\$ in thousands unless denoted otherwise

Staffing

Crew Shortages for Summer 2023: Full Steam Ahead Staffing Levels



Job Fairs, Social, Digital, and Print Media

What are we doing differently for recruitment since Jan. 1, 2023?

- Advertising in Work Boat Employment Newsletter
- Advertising via social media (Facebook, Instagram, FB Reels) Video & Still Photos
- Placing "Apply Now" posters in Alaska Employment Centers
- Direct communication to Alaska's high schools
- Emailing job links to all AMHS employees (over 600)
- Placing video advertisements in Airports

Social Media: ads reached 185,632 people with 2,309 click-thrus to the application **Workboat:** 85 click-thrus to the application



amhs.applicantstack.com

Alaska Marine Highway

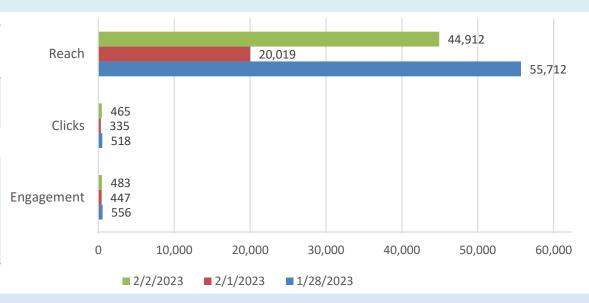
Apply now



Recruitment via Social Media

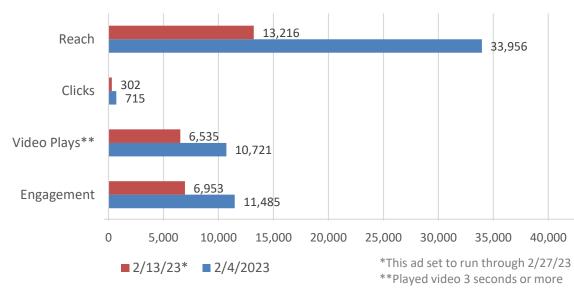
Performance: AMHS Facebook Ads – Marine Director

Date	Days	Daily Budget	Location Per	formance
1/28/23	3	134.00	CA: 29,616 WA: 26,096	
2/1/23	5	18.00	AK: 20,019	
2/2/23	5	60.00	NY: 33,054 NJ: 3,131 CA: 2,899 MA: 2,570	TX: 1,161 MI: 1,321 ME:745 CT: 32



Performance: AMHS Facebook Ads – Stewards

Date	Days	Daily Budget	Location Per	formance
2/4/23	13	25.00	NY: 25,305 NJ: 2,721 CA: 1,809 MA: 1,681	MI: 1,024 TX: 776 ME: 624 CT: 16
2/13/23*	14	21.20	AK: 13,216	





Job Fairs & Social, Digital, Print Media



Job Fair Schedule for CY2023:

- **Feb. 7** Thunder Mountain Fair (COMPLETE)
- Feb. 15 Ketchikan High School (COMPLETE)
- Feb. 22 UAS (WAIT LISTED)
- March 22 Sitka Job Fair
- March 23 Texas A&M Galveston Career Fair
- March 25 Anchorage Airport (AMHS FOCUS)
- March 29 Massachusetts Maritime Academy Career Fair
- March 29 Mat-Su Employer Expo
- Summer/Fall 2023 Port of Bellingham, Marine Trades Job & Internship Fair

Developing a Training Program



Underway: developing a full-service, entry-level training academy utilizing Malaspina and Matanuska.

Working with UAS and AVTEC, to design and develop a program to directly feed graduates into service on AMHS.

3 Programs
Passenger Services / Engine / Deck



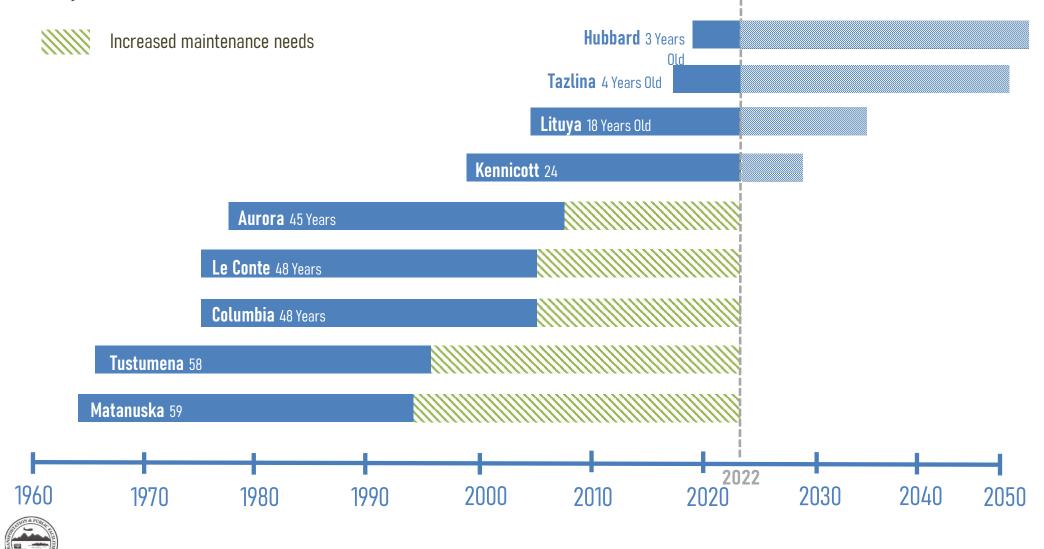






AGING FLEET

Assumes 30 years to be end of "prime" vessel lifespan and thus more likely to require additional maintenance. The average vessel age is 34.1 years old.





Long Term Plans

i e										11	ΑN	ΛН	S 5	-Y	ea	r V	es	se	IC	api	ital I	mp	rov	en	nei	nt	Pro	je	t a	nd	0	ver	rha	ul	Sch	iec	lul	e																				
				I	CY	20	023				T			-8		C	Y 2	202	4								C	Y 2	025	5				Ι					CY	20	26										CY	12	027	7				
		(1		Q2			23			(4			(1	_	Q		_	Q			Q4			Q1		_	(2		Q3			Q4		1	Q			Q2	_		13			24		_	Q1			Q2		_	Q3	_		Q	-	
	1	2 3	3 4	5	6	7	8	9 1	0 1	1 1	2	1	2 3	4	5	6	7	8	9	10	11	12	1	2	3	4 !	5 6	7	8	9	10	11	1	2 :	1 2	3	4	5	6	7	8 9	1	0 1	11	12	1	2	3	4	5	6	7	8	9	10	11	1	2
Matanuska (SOLAS)		L) S	ite	el																			5)	Sat	fet	ty I	mp	ro	ver	me	nt																											
Tustumena							\perp				┙					L																		\perp												L												
Columbia					Ш		\perp		\perp	\perp	\perp				L		3) C	PP															\perp						\perp						L												
LeConte																																	10) F	ire	De	tec	tio																				
Aurora																																														1:	1) R	Rep	ov	ver								
Kennicott (SOLAS)																Г							6)	Ex	ha	ust	t																															
Lituya																							7)	Dec	ckir	ng								T																								
Tazlina								2)	Cr	ew	Qι	ıar	ter	s																				Τ																								
Hubbard			Τ		П				T	\top	Т			Γ	Γ	Γ										Τ								Т		Г			T	\top			T			Γ											Τ	
TRV (SOLAS)					П						T				Т		4) TI	RV	Sh	ipya	rd (Cor	isti	ruc	ctic	on																															
MRV (SOLAS)			Τ		П				Т	Т	Т			Π	Т	Г													8)	M	RV	Sh	іру	ar	d C	on	str	uct	ioi	n																		
Lo-No Ferry		T			П		T		T		Т	T			Т	Г		Г					П			T			9)	Lo-	-No	o F	err	y S	hip	oya	rd	Со	ns	tru	ıcti	on	Ŋ.										П	Т			T	
*Capital Improvement	Pr	oje	cts	5, N	Vev	w C	on	str	cut	ion	Pro	oje	cts	, a	nd	0	ve	rh	au	ls a	re s	ubj	ect	to	fu	nd	ling	g, p	art	s a	va	ilak	oili	ty,	an	d s	hi	oya	ard	O	oer	nin	gs.															7
1)Matanuska Steel Rep	ola	cer	nei	nt														\$;		8	3,00	0	7)L	itu	uya	Br	ide	e [Dec	ck I	Rep	ola	cei	me	nt						\$;			6	,00	00										٦
2)Tazlina Crew Quarte	rs (Cor	str	ruc	tio	n a	and	M	ode	erni	zat	ioi	n					\$	5		25	,00	0	8)1	Иa	inl	ine	er R	ер	lac	en	ner	nt۱	/e	sse	I D	esi	gn				5	5		3.	50	,00	00										П
3)Columbia Controllab	ole	Pit	ch	Pro	ope	ell	er S	syst	en	Re	pla	ace	me	ent	t P	roj	jeo	5	5			,73																				5	5			52	,51	6										
4)Tustumena Replacer																		\$	5		325	,00	1	10)) Fi	ire	De	te	ctic	on	Up	gra	de	s								\$,			7	,00	00										
5)Matanuska Safety Im						oi	ect											5	5			,46		- 11							-	-										5	5			15	,00	00										
6)Kennicott Emissions																		5	5			,88		,																																		

Of Kerningott Emission	is dire		naast	999	, aa						Y		10,	001														_					_	
						AM	HS 5	-Year	Fer	ry Te	ermin	al Ca	apital I	mpr	ove	ment	Pro	jects	Sch	redule	(As o	f Fe	eb 20	23)										
			C	Y 202	23					CY	2024					(Y 2	025					C	Y 20	026						CY	2027		
	Q1	L	Q2	Q	3	Q4	ī	Q1	C	22	Q3		Q4		21	Q2		Q3		Q4	Q1		Q2		Q3		Q4	П	Q1	Q	2	Q3		Q4
	1 2	3	4 5 6	7 8	9	10 11	12	1 2	3 4	5 6	7 8	9 10	11 1	2 1	2 3	4 5	5 7	8 9	10	11 12	1 2	3 4	1 5 6	6 7	8 9	10	11	12	1 2 3	4	5 6	7 8	9 10	11 1
Angoon																												\Box						
Auke Bay																																		
Cascade Pt																																		
Chenega																																		
Cordova																																		
Gustavus																																		
Ketchikan																																		
Pelican																																		
Prince Rupert																																		
Saxman																																		
Skagway																																		
Tatitlek																4.14.77.4.44.6.4.4.4.14.7													Anno socialista (posici					
Construction	Des	sign	Sco	ping	*C	apital	Imp	rover	nent	t Pro	jects	& N	ew Co	nstr	uctio	on Pro	jec	ts are	e su	bject t	o fun	din	gano	d pa	rts a	avai	labili	ity						



Contact Details

Dom Pannone

Director of Administrative Services

Phone: 907-465-2956

Email: dom.pannone@alaska.gov

