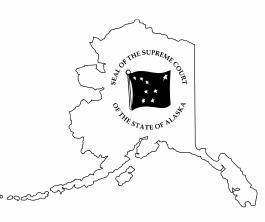




House Finance Subcommittee Alaska Court System Overview

Doug Wooliver,
Deputy Administrative Director
January 24, 2022

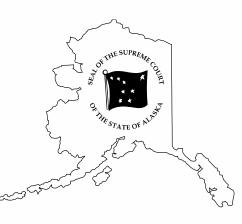




Mission Statement

The mission of the Alaska Court System is to provide an accessible and impartial forum for the just resolution of all cases that come before it, and to decide such cases in accordance with the law, expeditiously and with integrity.

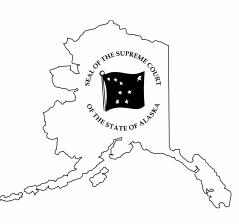
https://ltgov.alaska.gov/services/alaskasconstitution/





Distinguishing Characteristics of the Alaska Court System

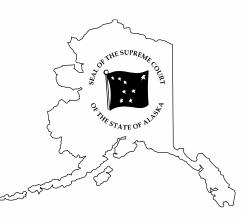
- State Funded No County or Municipal Courts
- Unified Judiciary





Factors Impacting Workloads


- Population
- Police
- Economy
- Statutory Changes
- Other (Pandemic)





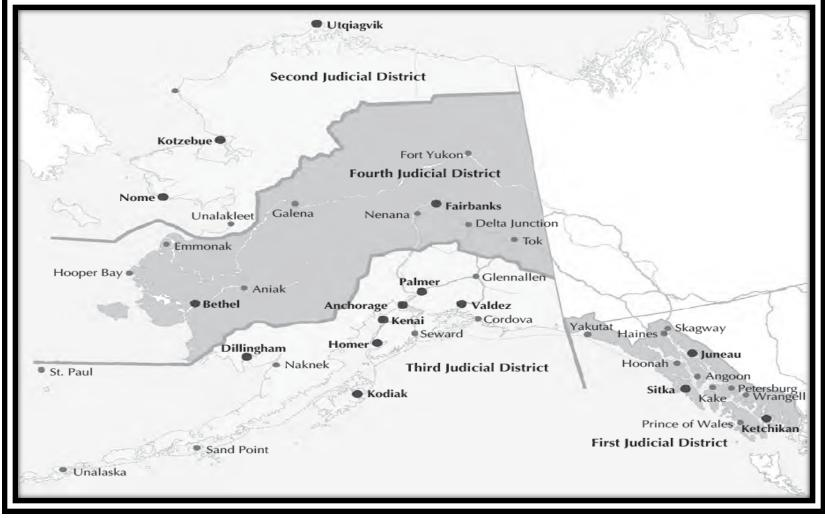
FY22 Court System Employees – 766 Authorized Positions

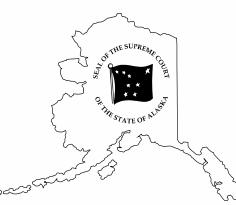
- Primarily Clerical Employees
- > Five Supreme Court Justices
- Four Court of Appeal Judges
- > 45 Superior Court Judges
- 20 District Court Judges
- > 38 Magistrate Judges



FY22 Court Locations

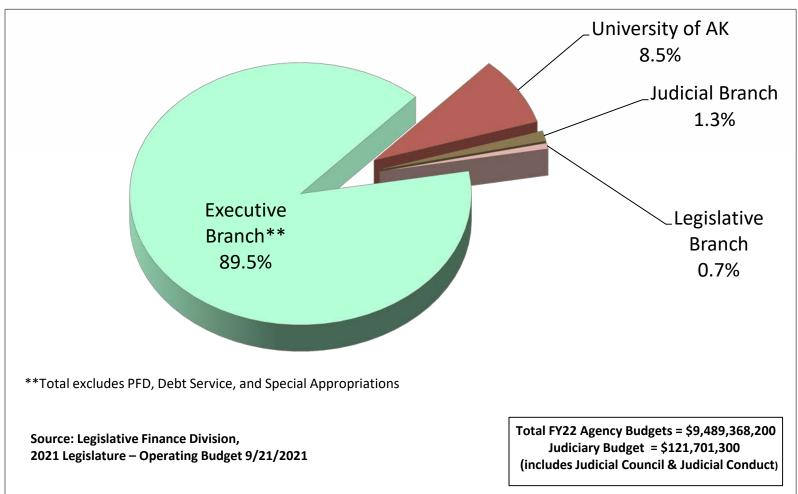


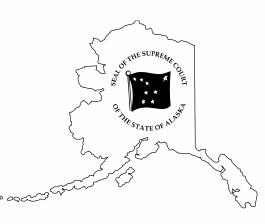














Alaskans Served in 2021

- 102,237 new cases filed (trial and appellate)
- 5,095 contacts through the Family Law Self-Help Center
- 6,754,890 visits to the court's website
- 1,713,167 CourtView searches
- 24,746 online payments made
- 419 therapeutic court participants
- Tens of thousands of on-line court forms accessed or downloaded





The Alaska Court System Has Remained Open Every Day throughout the Pandemic

- New safety protocols for public and employees
- Increased reliance on technology
- Emergency and essential proceedings continued





Trial Court Caseloads – FY20 vs. FY21

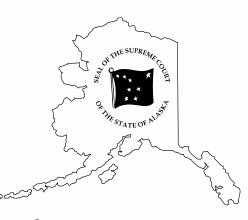
- FY21 Trial Court Case Filings Totaled 101,768
 - Down 15.8% from FY20 Total Trial Court Filings
- FY21 Superior Court Cases Totaled 22,150
 - Down 3.2% from FY20 Superior Court Case Totals
- FY21 District Court Cases Totaled 79,618
 - Down 18.8% from FY20 District Court Case Totals
 - Minor Offenses 12,185 fewer in FY21
 - Small Claims & Civil 3,641 fewer in FY21
 - Misdemeanors 2,597 fewer in FY21





Criminal Case Filing Information

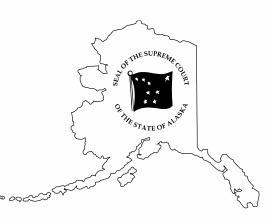
- ☐ FY17 Felonies 6,198
- ☐ FY18 Felonies 7,186
- ☐ FY19 Felonies 7,321
- ☐ FY20 Felonies 7,504
- ☐ FY21 Felonies 6,854





Criminal Case Filings (cont.)

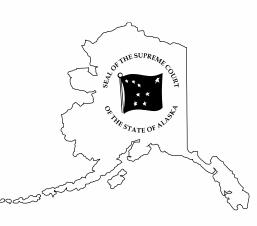
- ☐ FY17 Misdemeanors 19,030
- ☐ FY18 Misdemeanors 21,232
- ☐ FY19 Misdemeanors 25,288
- ☐ FY20 Misdemeanors 23,591
- ☐ FY21 Misdemeanors 20,994





FY22 Fiscal Impact of the Pandemic

- Lapsed Funding
- Costs Paid by Federal CARES Funding Transition to Recurring Costs in FY22 and FY23
- ❖ FEMA "Recovery" Funding Being Pursued for Past PPE and Other Pandemic-related Expenses





FY22 Impact of the Pandemic – Resolving Cases:

- Cases Continue to be Resolved
- Trials by Zoom
- Trials Streamed on YouTube
- Expanded Use of Teleconferencing Services for Hearings






FY22 Impact of the Pandemic – Resolving Cases (continued):

- Resuming in-person trials is proving challenging due to increased COVID activity.
- The court system is experiencing high rates of unplanned leave (sick leave), staff vacancies, and turnover.

\$2,486,100





FY23 Proposed Operating Budget Requests - (GF)

> \$1,195,100 Increased Hours - Backlog

1,091,800 Software Subscriptions and Maint

➤ 661,500 Facility O & M Costs

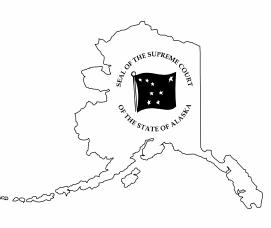
150,000 Evidence Management Software

136,500 Thera Courts Treatment and Staff

40,700 Unallocated Adjustment

(789,500) PERS Decrease & Health Increase

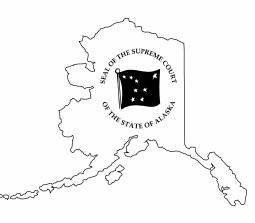
Total FY23 GF Increase Requested





FY22 Supplemental Budget Request – Offsite Trials

- > \$ 637,800 Servers, Software, & Related Expenses
- 481,200 Telephonic Hearings & Recordings
- 348,000 Security and Audio/Visual
- > 150,000 Facility Rentals
- > 150,000 Staff Costs (Retired Clerks and OT)
- 16,000 Personal Protective Equipment (PPEs)
 - \$1,783,000 Total FY22 Supplemental Request





Thank you for your time.

Questions?