## Medicaid Spending & The Impact on Health Care

Jared Kosin, J.D., M.B.A. President & CEO



# World class health care for all Alaskans.

Advancing the shared interests of Alaska's hospitals, nursing homes, and healthcare partners, to build an innovative, sustainable system of care for all Alaskans. For over 60 years, ASHNHA members have worked together to improve health care in Alaska.





#### Overview



**Medicaid - Predicting the Next 10 Years** 

**Medicaid & The Payer Mix** 

**Limiting Access to Care** 

**Getting it Wrong: Going Stale** 

Focus on the ROI

#### Predicting the Next 10 Years



#### FY 2023 10-Year Plan

> 1% annual growth after year 2

#### **MESA Report FY 2021 – 2041**

> 3.8% per recipient per year

#### **Medicaid UGF Past Performance**

	Annual Avg Growth 2016-2019	Annual Avg Growth 2020-2023	
<b>UGF Approp</b>	2.1%	0.7%	
UGF Actual	1.9%	N/A	
2016	No Inflation		UGF Actual % Change
2017	No Inflation	2020	-13.4%
2018	No Inflation, Rate Cuts	2021	-4.8%
		2021 - 2022	Enhanced FMAP

#### Medicaid & The Payer Mix

#### The Payer Mix

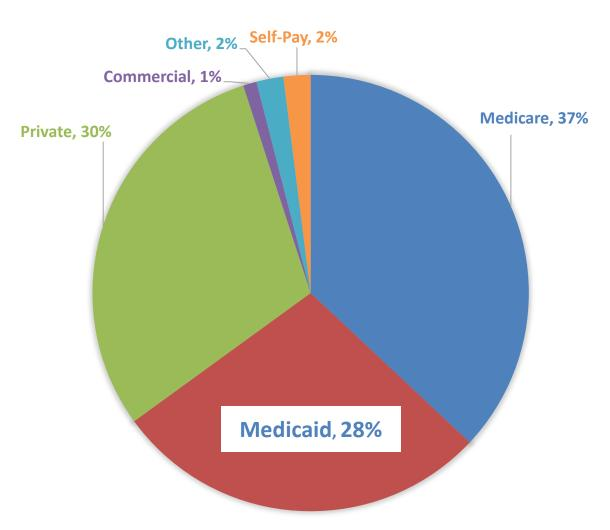
- Shows volumes by payer type
- > Relevant for three reasons
  - Medicaid is a significant wedge (it will move you)
  - Payer mix varies by service type
  - >50% are govt programs that often pay less than cost

"Government programs [i.e. Medicare and Medicaid] often pay hospitals less than the actual cost of patient treatment, causing hospitals to lose revenue."

> -Alana Moriarty, Definitive HealthCare, August 2019

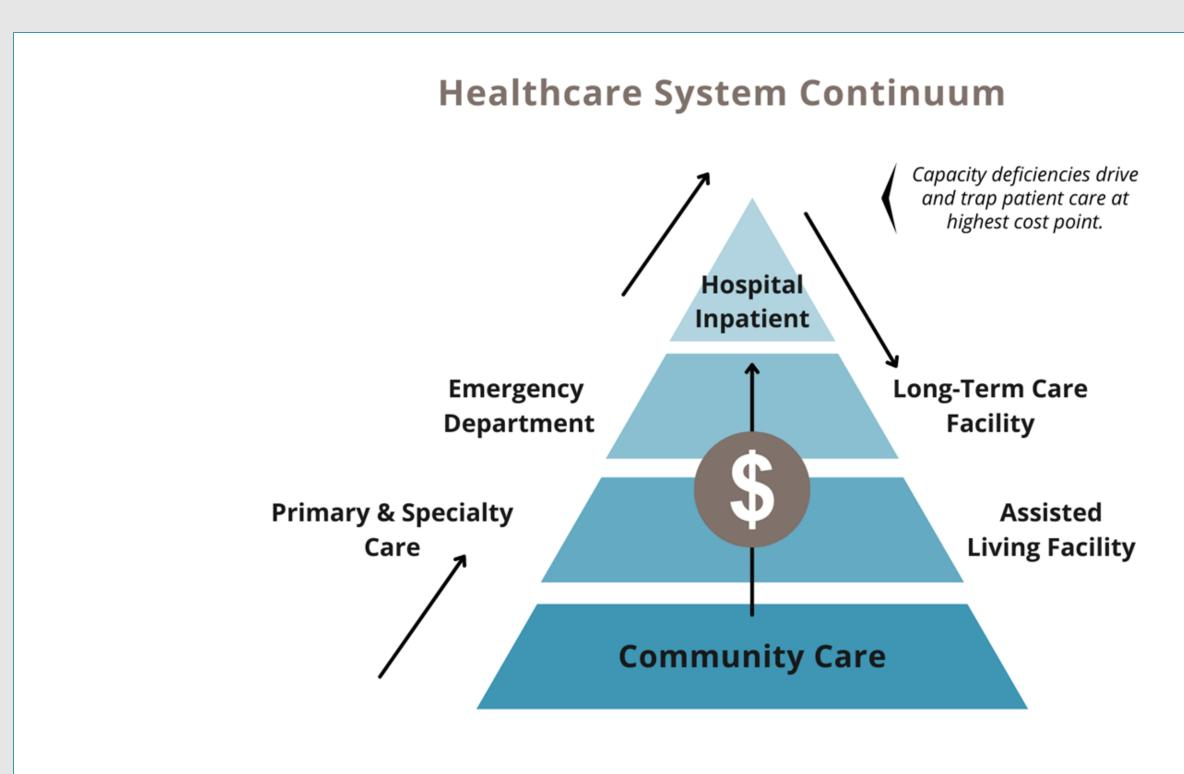


#### HYPOTHETICAL PAYOR MIX









#### Getting it Wrong: Going Stale

#### State of Alaska General Relief Assisted Living Home Program

- Provides assistance to Alaskans who:
  - Lack resources to meet an emergent need; and
  - Not eligible for assistance from other programs
- Waitlist system prioritizes those discharging from hospital or LTC

The current General Relief Assisted Living Home rate is \$70 per day and it has been at that rate since July 1, 2002. See 7 AAC 47.470.

#### The Consequences

"We currently have 7 patients awaiting placement because ALFs will not accept the \$70 a day GR pays. If our numbers are this high, I can't imagine how many patients the other hospitals have."

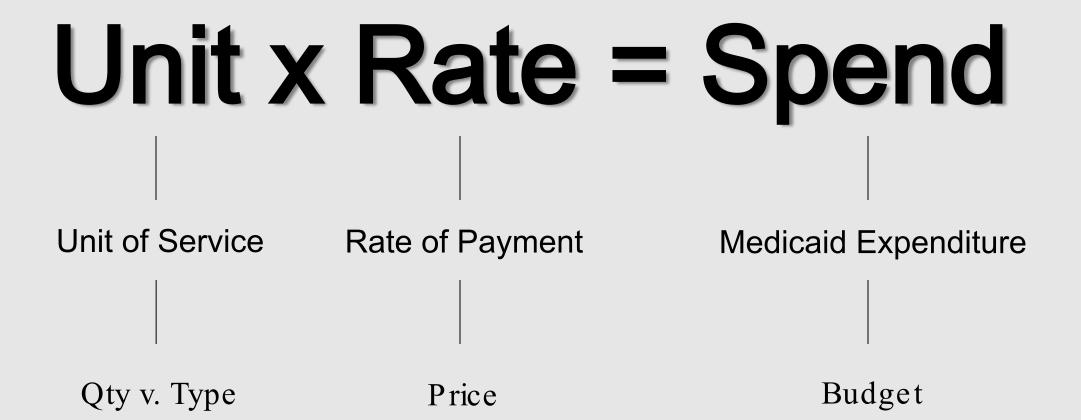


Service	Service Unit	Service Rate
RSL	Per Day	\$170.27
State Government Owned/Operated		
RSL-5 or fewer beds per EIN <sup>1</sup>	Per Day	\$154.97
Non-State Gov't Owned & Operated		
RSL-6-16 beds per EIN <sup>1</sup>	Per Day	\$159.54
Non-State Gov't Owned & Operated		
RSL-17 or more beds per EIN <sup>1</sup>	Per Day	\$170.27
Non-State Gov't Owned & Operated		

Medicaid pays \$170.27 per day.
This rate was last updated July 1, 2021

#### Focus on the ROI





#### Aggressive targets can be hit, but they take:

- 1. Planning (utilization, service category, payment?)
- **2. Projecting** (expected performance over 1, 3, 5, 10 years?)
- 3. Time (statute, regulations, state plan amendment, CMS approval?)

### ashnha.com

