Introduction to 'DEED'

Alaska Department of Education and Early Development Dr. Michael Johnson, Commissioner



Senate Education Committee January 29, 2021



Today's Agenda

- > Introduction and Overview of DEED
- > COVID-19 Update: School Guidance and Support
- > Overview of Alaska Student Performance
- > Questions for Discussion



Alaska Constitution – Public Education

ARTICLE VII, SECTION 1

The legislature shall by general law establish and maintain a system of public schools open to all children of the State, and may provide for other public educational institutions. Schools and institutions so established shall be free from sectarian control. No money shall be paid from public funds for the direct benefit of any religious or other private educational institution.



Our Mission & Vision

OUR MISSION

An excellent education for every student every day.

OUR VISION

- All students will succeed in their education and work, shape worthwhile and satisfying lives for themselves, exemplify the best values of society, and be effective in improving the character and quality of the world about them.
 - Alaska Statute 14.03.015



Our Purpose

 DEED exists to provide information, resources, and leadership to support an excellent education for every student every day.





Oversight of Public Schools

- > Alaska is considered a 'local control' state
 - Each school district is governed by a regional or locally-elected school board and is responsible to provide for "an educational program for each school age child who is enrolled in or a resident of the district" (AS 14.08.111, AS 14.14.090)
- > DEED has authority to exercise 'general supervision' (AS 14.07.020)
- Local and regional school boards have been given broad discretionary power by the Legislature
 - Local and regional school boards are responsible for determining and adopting policies not in conflict with other law that provide for the development and implementation of individual school budgets, negotiated agreements, instructional programs, activities, services, or practices that the school board determines will promote education or effective management and operation of the school district (AS 14.08.101, AS 14.14.060, AS 14.14.090)

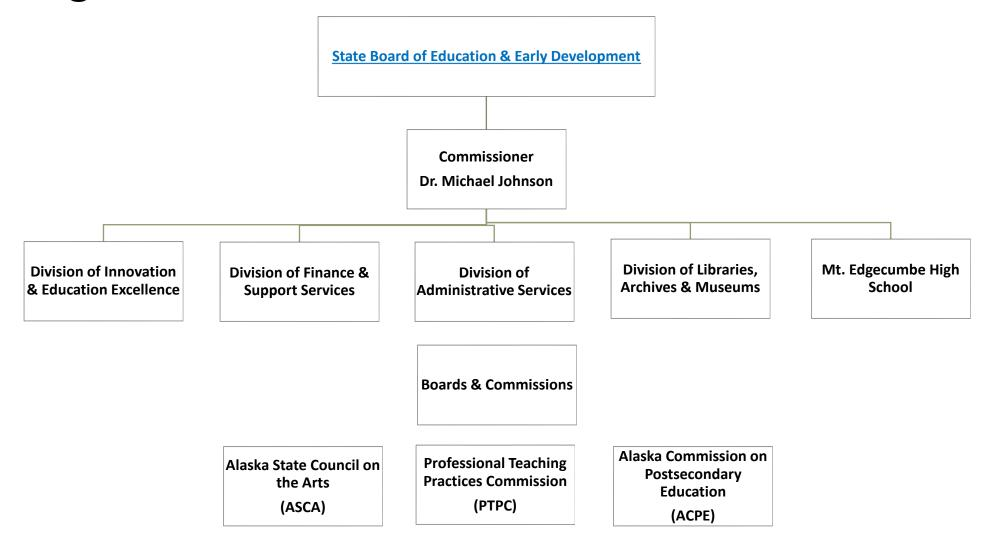


Core Services & Functions

- > Distribute public school funding
 - Component/Program: Foundation; Pupil Transportation, Boarding Home Grants, Special Schools, etc.
- > Provide fiscal accountability, compliance, and oversight
 - Component/Program: Executive Admin, Admin Services, IT, School Finance & Facilities, Child Nutrition, Teacher Certification, etc.
- > Develop, implement, and maintain school effectiveness programs
 - Component/Program: State System of Support, Pre-K Grants, Alaska Performance Scholarship, etc.
- Maintain active partnerships for Pre-K through age 20 and lifelong learning
 - Component/Program: Early Learning Coordination, Alaska State Council on the Arts, Mt. Edgecumbe High School, Library Operations, Broadband Assistance Grants, etc.



Organizational Chart

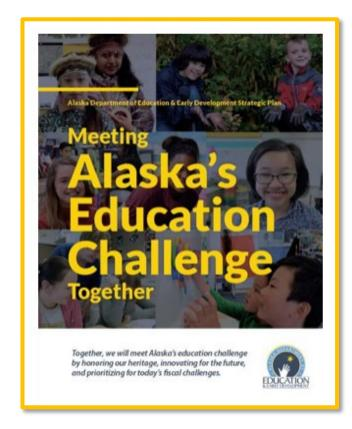




Our Strategic Priorities: Alaska's Education Challenge

Five Shared Priorities:

- 1. Support all students to read at grade level by the end of third grade
- 2. Increase career, technical, and culturally relevant education to meet student and workforce needs
- 3. Close the achievement gap by ensuring equitable educational rigor and resources
- 4. Prepare, attract, and retain effective education professionals
- 5. Improve the safety and well-being of students through school partnerships with families, communities, and tribes



education.alaska.gov/akedchallenge



Legislative Resources

SCHOOL FINANCE & FACILITIES

education.alaska.gov/schoolfinance education.alaska.gov/facilities

- > District Budgets
 - Annual Operating Fund Reports
- > Foundation Funding Formula
 - Public School Funding Program Overview
 - Annual Foundation Reports
 - FY2021 Student Count Period and Hold Harmless Provision White Paper
- > Capital Improvement Projects
 - Annual Priority Lists

EARLY LEARNING PROGRAMS

education.alaska.gov/earlylearning
education.alaska.gov/headstart

- > Early Learning Coordination
 - Parents as Teachers
 - Best Beginnings
 - Head Start & Early Head Start Grants
 - FY2021 State Equitable Funding Formula White Paper
- > Pre-Kindergarten Grants

^{*}Available to provide foundation formula and education funding trainings



Constituent Resources

TEACHER CERTIFICATION

education.alaska.gov/teachercertification

Direct Line: (907) 465-2831

- > Emergency Certification
- > Preparation Programs & Basic Competency Exams
- Mandatory Trainings
 - eLearning online course catalog

SCHOOL DATA & INFORMATION

education.alaska.gov/compass

- > The Compass: A Guide to Alaska's Schools
 - Student performance data
 - Per pupil spending
 - School report card
 - Contact information
 - School comparison tool
 - Explore school options guide

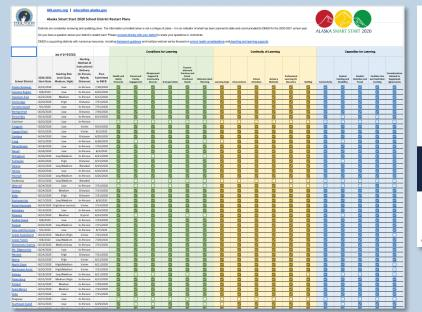
COVID-19 Update: School Guidance and Support

Guiding principle:

Teaching, learning, and activity are the constants. COVID-19 is the variable.

- Local school districts need the authority, responsibility, and flexibility to make decisions to be responsive to their communities
- DEED's mission is to provide information, resources, and leadership to support districts in these tough decisions












aklearns.org









COVID-19 Update: School Guidance and Support

- > Alaska Statewide Virtual System
 - 36 districts requested access to the AKSVS platform and content to support a variety of teaching and learning delivery models this school year
- > Canvas AK Learns Commons
 - Statewide license for every teacher and student in the state, provides access to an online shared warehouse of rich K-12 course content
- > 2020-2021 School Enrollment Counts
- CARES Act & CRRSA Act Funding
 - CARES Act 'ESSER I' Fund: \$34.5M to school districts
 - CRRSA Act 'ESSER II' Fund: \$143.7M to school districts



How are Alaska's students performing?



www.education.alaska.gov/compass



Who are Alaska's students attending K-12 public schools?

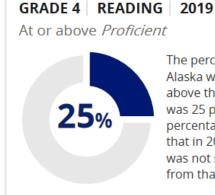


- > In the 2019-2020 school year, 128,589 K-12 students were enrolled at 503 public schools in 54 school districts across the state.
- > Of those students, 19,473 are special education students (ages 3-21).
- > 47% of students are White, 21% are Alaska Native, 12% identify as Two or More Races, 7% are Hispanic, 6% are Asian, 3% are Native Hawaiian/Pacific Islander, 3% are Black, and 1% are American Indian.

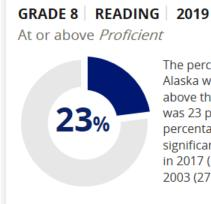


NAEP 2019 Snapshot – Alaska Proficiency National Assessment of Educational Progress




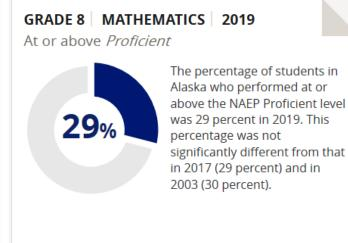


The percentage of students in Alaska who performed at or above the NAEP Proficient level was 25 percent in 2019. This percentage was smaller than that in 2017 (28 percent) and was not significantly different from that in 2003 (28 percent).



The percentage of students in Alaska who performed at or above the NAEP Proficient level was 23 percent in 2019. This percentage was not significantly different from that in 2017 (26 percent) and in 2003 (27 percent).



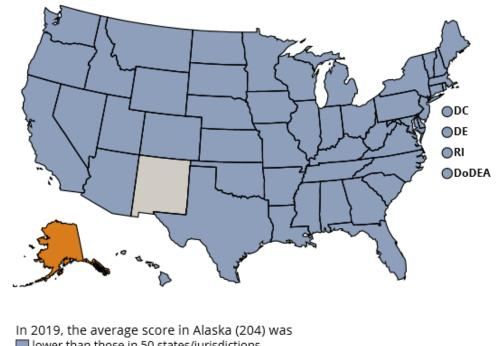




NAEP 2019 – Alaska vs. Nation Grade 4 Reading

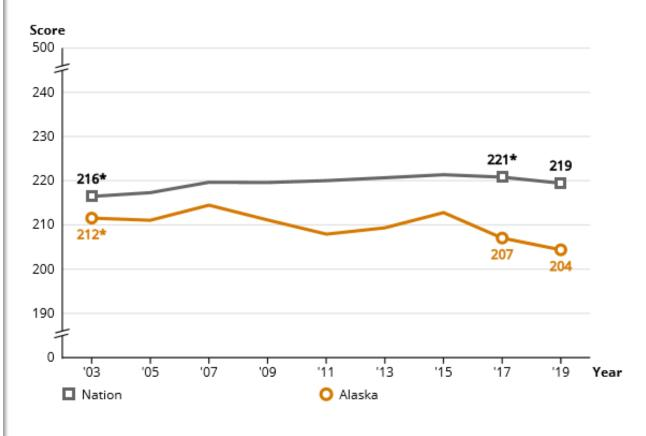


Compare the Average Score in 2019 to Other States/ Jurisdictions



- lower than those in 50 states/jurisdictions
- higher than those in 0 states/jurisdictions
- not significantly different from those in 1 state/jurisdiction

DoDEA = Department of Defense Education Activity (overseas and domestic schools)



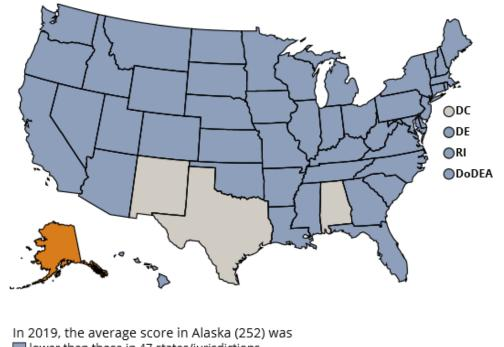
^{*} Significantly different (p < .05) from 2019. Significance tests were performed using unrounded numbers.



NAEP 2019 – Alaska vs. Nation Grade 8 Reading

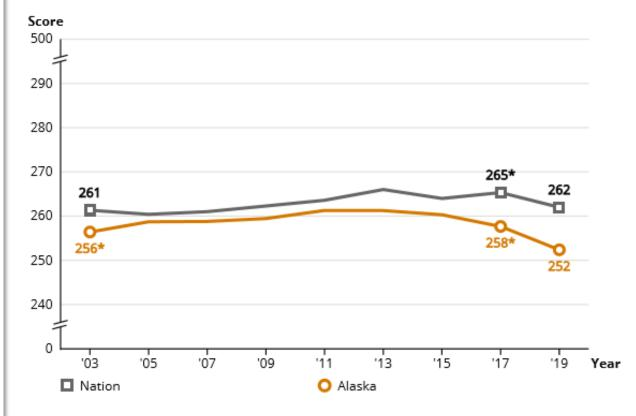


Compare the Average Score in 2019 to Other States/ Jurisdictions



- lower than those in 47 states/jurisdictions
- higher than those in 0 states/jurisdictions
- not significantly different from those in 4 states/jurisdictions

DoDEA = Department of Defense Education Activity (overseas and domestic schools)



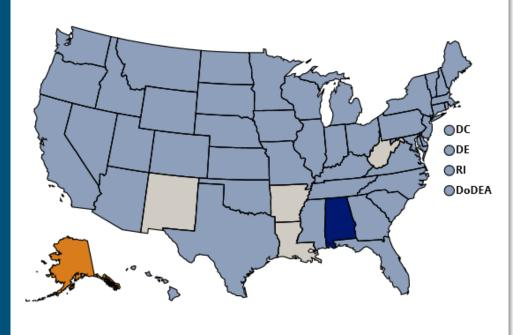
^{*} Significantly different (p < .05) from 2019. Significance tests were performed using unrounded numbers.



NAEP 2019 – Alaska vs. Nation Grade 4 Math



Compare the Average Score in 2019 to Other States/ Jurisdictions



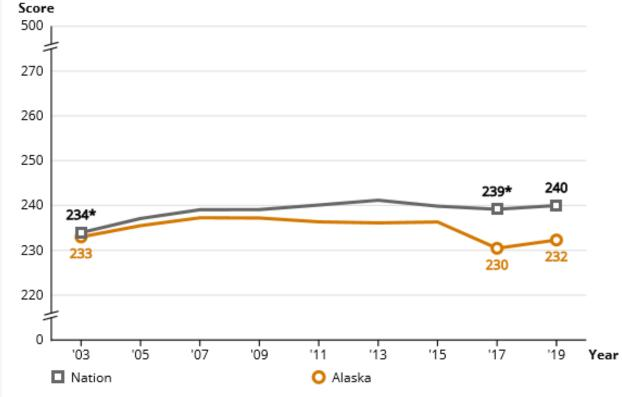
In 2019, the average score in Alaska (232) was

lower than those in 46 states/jurisdictions

higher than those in 1 state/jurisdiction

not significantly different from those in 4 states/jurisdictions

DoDEA = Department of Defense Education Activity (overseas and domestic schools) NOTE: Puerto Rico was not included in the comparison results.



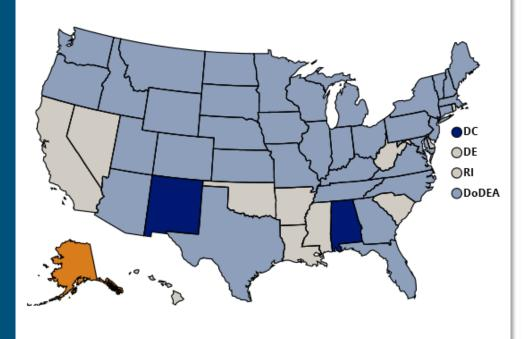
^{*} Significantly different (p < .05) from 2019. Significance tests were performed using unrounded numbers.



NAEP 2019 – Alaska vs. Nation Grade 8 Math



Compare the Average Score in 2019 to Other States/ Jurisdictions



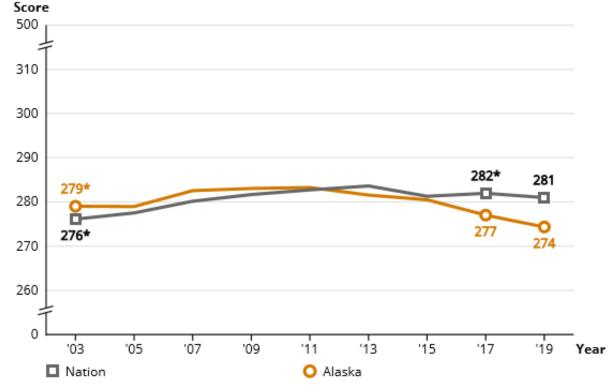
In 2019, the average score in Alaska (274) was

lower than those in 37 states/jurisdictions

higher than those in 3 states/jurisdictions

not significantly different from those in 11 states/jurisdictions

DoDEA = Department of Defense Education Activity (overseas and domestic schools) NOTE: Puerto Rico was not included in the comparison results.



^{*} Significantly different (p < .05) from 2019. Significance tests were performed using unrounded numbers.





PEAKS 2019 Summative Assessment Performance Evaluation for Alaska's Schools

All Grades

	Advanced/Proficient		Below/Far Below Proficient				
Subgroup	Count	Percentage ¹	Count	Percentage ¹	Enrollment	Participation Rate	Group
English Language Arts	24,554	39.20%	38,090	60.80%	68,826	90.84%	View
Mathematics	22,367	35.72%	40,258	64.28%	68,921	90.80%	View

All Grades

	Advanced/Proficient		Below/Far Below Proficient				
Subgroup	Count	Percentage ¹	Count	Percentage ¹	Enrollment	Participation Rate	Group
Science	11,206	44.65%	13,892	55.35%	28,547	87.74%	View





PEAKS 2019 Summative Assessment Performance Evaluation for Alaska's Schools

4th Grade

	Advanced/Proficient		Below/Far Below Proficient				
Subgroup	Count	Percentage ¹	Count	Percentage ¹	Enrollment	Participation Rate	Group
English Language Arts	3,742	39.66%	5,693	60.34%	10,183	92.48%	View
Mathematics	4,258	45.10%	5,184	54.90%	10,195	92.52%	View

8th Grade

	Advanced/Proficient		Below/Far Below Proficient				
Subgroup	Count	Percentage ¹	Count	Percentage ¹	Enrollment	Participation Rate	Group
English Language Arts	3,029	35.81%	5,429	64.19%	9,429	89.52%	View
Mathematics	2,320	27.43%	6,137	72.57%	9,448	89.51%	View



"Alaska's 2019 NAEP results confirm what we learned from our 2019 PEAKS results, our statewide summative assessment — a large achievement gap continues to exist and the work to improve outcomes for all students must continue.

For the second time in a row, Alaska has ranked last out of all 50 states in grade 4 reading. Our dissatisfaction with these results must drive us to abandon the status quo and reach for the kind of innovation our students need. Our number one policy priority in the department is to support all students to read at grade level by the end of third grade."

Commissioner Johnson, October 2019



Questions for Discussion

- > How can we confront our education challenges collectively?
- > How can we resource an excellent education today without jeopardizing our responsibility to Alaska's future students?
- > How can we make funding work better for students?
- > How can we rebuild from COVID-19 to be more effective for our students?
- > How can we provide more transparency as an education system?



Contact Information

 Dr. Michael Johnson, Commissioner deed.commissioner@alaska.gov
 (907) 465-2802



> Erin Hardin, Legislative Liaison erin.hardin@alaska.gov(907) 465-2803





InDEED: Connect With Us

- > education.alaska.gov
- > Main Line: (907) 465-2800
- > Teacher Certification: (907) 465-2831
- > @AlaskaDEED on Twitter, Facebook, Instagram, and Vimeo