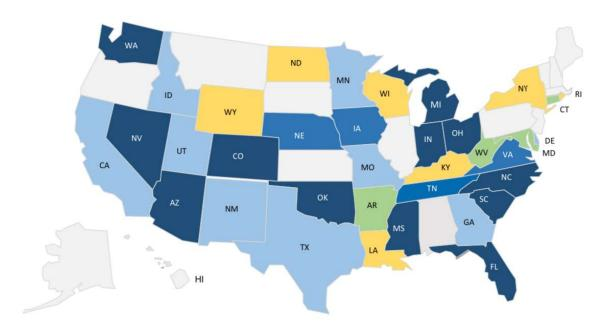


# AK Reads Act

Bob Griffin
Sr Education Research Fellow



Comprehensive K-3 Some Fundamental Minimal Some Minimal Reading Policy Principles with **Fundamental Fundamental Fundamental** Intervention for Principles Principles with Principles Intervention for Promotion Promotion





# Alaska vs Florida NAEP Standings 2003

NAEP Test Results Alaska			2003	
Grade	Subject	Status	US Ranking	
4th	Reading	Free or Reduced Lunch	49 <sup>th</sup>	
4th	Math	Free or Reduced Lunch	36 <sup>th</sup>	
4th	Reading	Non-Free or Reduced Lunch	<b>44</b> <sup>th</sup>	
4th	Math	Non-Free or Reduced Lunch	39 <sup>th</sup>	
8th	Reading	Free or Reduced Lunch	<b>49</b> <sup>th</sup>	
8th	Math	Free or Reduced Lunch	29 <sup>th*</sup>	
8th	Reading	Non-Free or Reduced Lunch	47 <sup>th</sup>	
8th	Math	Non-Free or Reduced Lunch	31 <sup>st*</sup>	
Rankings are all 50 states and DC				
		Numerings are an 30		
	NAEP	Test Results Florida	2003	
Grade	NAEP Subject			
Grade 4th		Test Results Florida	2003	
	Subject	Test Results Florida Status	2003 US Ranking	
4th	Subject Reading	Test Results Florida Status Free or Reduced Lunch	2003 US Ranking 28 <sup>th</sup>	
4th 4th	Subject Reading Math	Test Results Florida Status Free or Reduced Lunch Free or Reduced Lunch	2003 US Ranking 28 <sup>th</sup> 30 <sup>th</sup>	
4th 4th 4th	Subject Reading Math Reading	Test Results Florida Status Free or Reduced Lunch Free or Reduced Lunch Non-Free or Reduced Lunch	2003 US Ranking 28 <sup>th</sup> 30 <sup>th</sup> 15 <sup>th</sup>	
4th 4th 4th 4th	Subject Reading Math Reading Math	Test Results Florida Status Free or Reduced Lunch Free or Reduced Lunch Non-Free or Reduced Lunch Non-Free or Reduced Lunch	2003  US Ranking  28 <sup>th</sup> 30 <sup>th</sup> 15 <sup>th</sup> 18 <sup>th</sup>	
4th 4th 4th 4th 8th	Subject Reading Math Reading Math Reading	Test Results Florida Status Free or Reduced Lunch Free or Reduced Lunch Non-Free or Reduced Lunch Non-Free or Reduced Lunch Free or Reduced Lunch	2003  US Ranking  28 <sup>th</sup> 30 <sup>th</sup> 15 <sup>th</sup> 18 <sup>th</sup> 38 <sup>th</sup>	
4th 4th 4th 4th 8th	Subject Reading Math Reading Math Reading Math Reading Math	Test Results Florida  Status  Free or Reduced Lunch Free or Reduced Lunch Non-Free or Reduced Lunch Non-Free or Reduced Lunch Free or Reduced Lunch Free or Reduced Lunch	2003  US Ranking  28 <sup>th</sup> 30 <sup>th</sup> 15 <sup>th</sup> 18 <sup>th</sup> 38 <sup>th</sup> 40 <sup>th*</sup>	

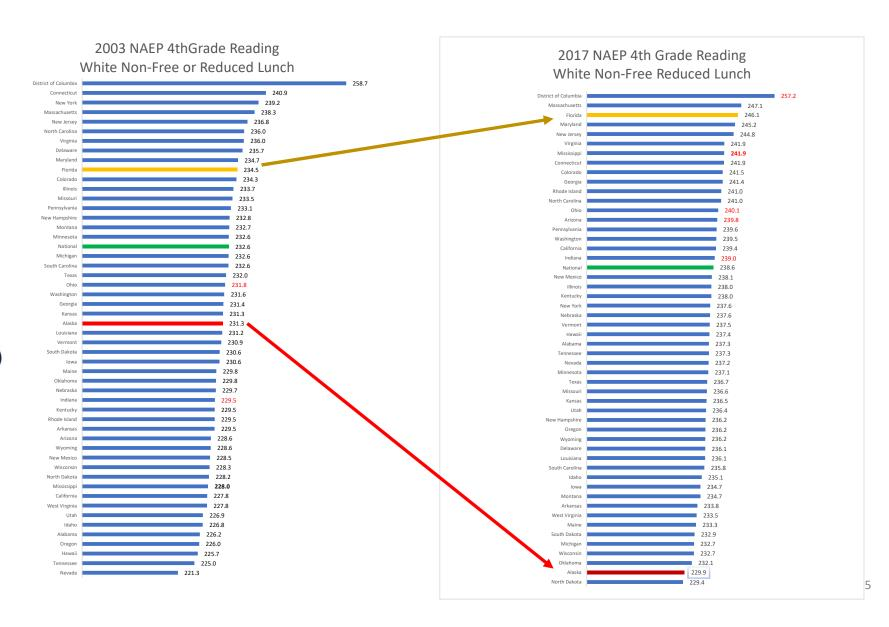


# Alaska vs Florida NAEP Standings 2003 and 2019

	NAEP Te	est Results <b>Alaska</b>	2003	2019
Grade	Subject	Status	US Ranking	
4th	Reading	Free or Reduced Lunch	49 <sup>th</sup>	<b>51</b> <sup>st</sup>
4th	Math	Free or Reduced Lunch	36 <sup>th</sup>	50 <sup>th</sup>
4th	Reading	Non-Free or Reduced Lunch	<b>44</b> <sup>th</sup>	<b>51</b> <sup>st</sup>
4th	Math	Non-Free or Reduced Lunch	39 <sup>th</sup>	49 <sup>th</sup>
8th	Reading	Free or Reduced Lunch	<b>49</b> <sup>th</sup>	50 <sup>th</sup>
8th	Math	Free or Reduced Lunch	29 <sup>th*</sup>	46 <sup>th</sup>
8th	Reading	Non-Free or Reduced Lunch	47 <sup>th</sup>	49 <sup>th</sup>
8th	Math	Non-Free or Reduced Lunch	31 <sup>st*</sup>	45 <sup>th</sup>

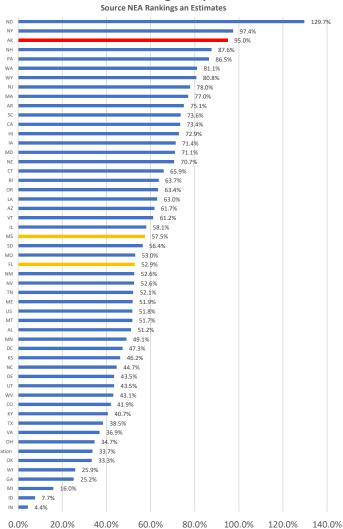
#### Rankings are all 50 states and DC

NAEP Test Results Florida			2003	2019
Grade	Subject	Status	US Ranking	
4th	Reading	Free or Reduced Lunch	28 <sup>th</sup>	1 <sup>st</sup>
4th	Math	Free or Reduced Lunch	30 <sup>th</sup>	1 <sup>st</sup>
4th	Reading	Non-Free or Reduced Lunch	15 <sup>th</sup>	4 <sup>th</sup>
4th	Math	Non-Free or Reduced Lunch	18 <sup>th</sup>	11 <sup>th</sup>
8th	Reading	Free or Reduced Lunch	38 <sup>th</sup>	5 <sup>th</sup>
8th	Math	Free or Reduced Lunch	40 <sup>th*</sup>	25 <sup>st</sup>
8th	Reading	Non-Free or Reduced Lunch	40 <sup>th</sup>	19 <sup>th</sup>
8th	Math	Non-Free or Reduced Lunch	37 <sup>th*</sup>	31 <sup>th</sup>
Rankings are all 50 states and DC				



#### 2003-2018 Increase in K-12 Spending

#### Per Student in Average Daily Attendance





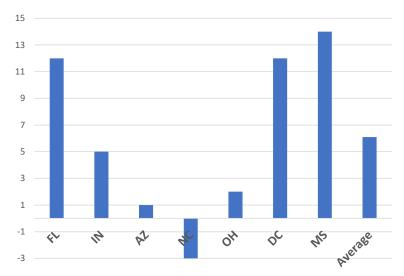
# Strong vs Weak Retention Policies

In Effect 6 Years or More

#### **Strong Retention States**

4th Grade Reading NAEP Gains --FRL First 3 NAEP Cycles After Passage

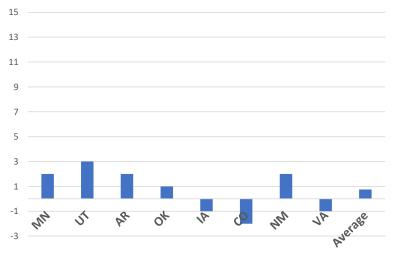
### **Average Gain 6.1 Points**



#### **Weak Retention States**

4th Grade NAEP Reading Gains -- FRL First 3 NAEP Cycles After Passage

# **Average Gain 0.8 Points**





# Proficiency-Based Promotion Research

- 2018 Boston University: "The Costs and Benefits of Test-Based Promotion"
- 2017 Journal of Public Economics: "The Effects of Test-based Retention on Student Outcomes Over Time: Regression Discontinuity Evidence from Florida"
- 2012 Manhattan Institute: "The Benefits of Florida's Test-Based Promotion System"
- 2009 RAND Corporation: "Ending Social Promotion Without Leaving Children Behind"
- 2007 Education Finance & Policy: "Revisiting Grade Retention: An Evaluation of Florida's Test-Based Promotion Policy"
- 2006 OPPAGA Report: "Third Grade Retention Policy Leading to Better Student Performance Statewide"
- 2006 Manhattan Institute: "Getting Farther Ahead by Staying Behind"



NAEP Test Results Alaska			2003	2019
Grade	Subject	Status	US Ranking	
4th	Reading	Free or Reduced Lunch	49 <sup>th</sup>	<b>51</b> <sup>st</sup>
4th	Math	Free or Reduced Lunch	36 <sup>th</sup>	50 <sup>th</sup>
4th	Reading	Non-Free or Reduced Lunch	<b>44</b> <sup>th</sup>	<b>51</b> <sup>st</sup>
4th	Math	Non-Free or Reduced Lunch	39 <sup>th</sup>	<b>49</b> <sup>th</sup>
8th	Reading	Free or Reduced Lunch	49 <sup>th</sup>	50 <sup>th</sup>
8th	Math	Free or Reduced Lunch	29 <sup>th*</sup>	46 <sup>th</sup>
8th	Reading	Non-Free or Reduced Lunch	47 <sup>th</sup>	<b>49</b> <sup>th</sup>
8th	Math	Non-Free or Reduced Lunch	31 <sup>st*</sup>	45 <sup>th</sup>

#### Rankings are all 50 states and DC

NAEP Test Results Florida			2003	2019
Grade	Subject	Status	US Ranking	
4th	Reading	Free or Reduced Lunch	28 <sup>th</sup>	1 <sup>st</sup>
4th	Math	Free or Reduced Lunch	30 <sup>th</sup>	<b>1</b> <sup>st</sup>
4th	Reading	Non-Free or Reduced Lunch	15 <sup>th</sup>	4 <sup>th</sup>
4th	Math	Non-Free or Reduced Lunch	18 <sup>th</sup>	11 <sup>th</sup>
8th	Reading	Free or Reduced Lunch	38 <sup>th</sup>	5 <sup>th</sup>
8th	Math	Free or Reduced Lunch	40 <sup>th*</sup>	25 <sup>st</sup>
8th	Reading	Non-Free or Reduced Lunch	40 <sup>th</sup>	19 <sup>th</sup>
8th	Math	Non-Free or Reduced Lunch	37 <sup>th*</sup>	31 <sup>th</sup>
Rankings are all 50 states and DC				