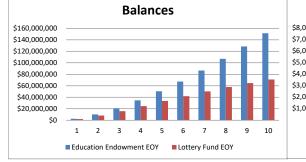

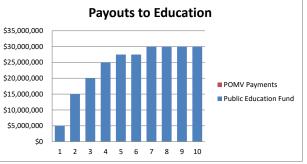
SB78 - Education Lottery

| | Year 1 | Year 2 | Year 3 | Year 4 | Year 5 | Year 6 | Year 7 | Year 8 | Year 9 | Year 10 | |
|--------------------------------|--------------|---------------|---------------|---------------|---------------|---------------|---------------|----------------|----------------|----------------|----------------|
| # of Participants | 50,000 | 150,000 | 200,000 | 250,000 | 275,000 | 275,000 | 300,000 | 300,000 | 300,000 | 300,000 | |
| Average Donation | \$200 | \$200 | \$200 | \$200 | \$200 | \$200 | \$200 | \$200 | \$200 | \$200 | |
| | | | | | | | | | | | 10 Year Total |
| Deposits | | | | | | | | | | | Straight Money |
| Public Education Fund | \$5,000,000 | \$15,000,000 | \$20,000,000 | \$25,000,000 | \$27,500,000 | \$27,500,000 | \$30,000,000 | \$30,000,000 | \$30,000,000 | \$30,000,000 | \$240,000,000 |
| Education Endowment | \$2,500,000 | \$7,500,000 | \$10,000,000 | \$12,500,000 | \$13,750,000 | \$13,750,000 | \$15,000,000 | \$15,000,000 | \$15,000,000 | \$15,000,000 | \$120,000,000 |
| Lottery Fund | \$2,500,000 | \$7,500,000 | \$10,000,000 | \$12,500,000 | \$13,750,000 | \$13,750,000 | \$15,000,000 | \$15,000,000 | \$15,000,000 | \$15,000,000 | \$120,000,000 |
| Total | \$10,000,000 | \$30,000,000 | \$40,000,000 | \$50,000,000 | \$55,000,000 | \$55,000,000 | \$60,000,000 | \$60,000,000 | \$60,000,000 | \$60,000,000 | \$480,000,000 |
| | | | | | | | | | | | |
| Prizes | | | | | | | | | | | |
| First Prize | \$196,000 | \$764,929 | \$1,474,502 | \$2,311,033 | \$3,164,169 | \$3,934,295 | \$4,727,489 | \$5,443,504 | \$6,089,851 | \$6,673,308 | |
| Second Prize | \$98,000 | \$382,465 | \$737,251 | \$1,155,516 | \$1,582,085 | \$1,967,148 | \$2,363,744 | \$2,721,752 | \$3,044,925 | \$3,336,654 | |
| Third Prize | \$49,000 | \$191,232 | \$368,625 | \$577,758 | \$791,042 | \$983,574 | \$1,181,872 | \$1,360,876 | \$1,522,463 | \$1,668,327 | |
| Fourth Prize | \$24,500 | \$95,616 | \$184,313 | \$288,879 | \$395,521 | \$491,787 | \$590,936 | \$680,438 | \$761,231 | \$834,164 | |
| Total Prizes | \$367,500 | \$1,434,242 | \$2,764,690 | \$4,333,186 | \$5,932,817 | \$7,376,804 | \$8,864,041 | \$10,206,570 | \$11,418,471 | \$12,512,453 | |
| | | | | | | | | | | | |
| Fund Balances | | | | | | | | | | | |
| Education Endowment BOY | \$0 | \$2,500,000 | \$10,155,000 | \$20,784,610 | \$34,573,256 | \$50,466,798 | \$67,345,739 | \$86,521,175 | \$106,885,488 | \$128,512,388 | |
| Deposits | \$2,500,000 | \$7,500,000 | \$10,000,000 | \$12,500,000 | \$13,750,000 | \$13,750,000 | \$15,000,000 | \$15,000,000 | \$15,000,000 | \$15,000,000 | |
| Investment Earnings | \$0 | \$155,000 | \$629,610 | \$1,288,646 | \$2,143,542 | \$3,128,941 | \$4,175,436 | \$5,364,313 | \$6,626,900 | \$7,967,768 | |
| POMV Payments | \$0 | \$0 | \$0 | \$0 | \$0 | \$0 | \$0 | \$0 | \$0 | \$0 | |
| Education Endowment EOY | \$2,500,000 | \$10,155,000 | \$20,784,610 | \$34,573,256 | \$50,466,798 | \$67,345,739 | \$86,521,175 | \$106,885,488 | \$128,512,388 | \$151,480,156 | |
| | | | | | | | | | | | |
| Lottery Fund BOY | \$0 | \$2,082,500 | \$8,127,373 | \$15,666,579 | \$24,554,721 | \$33,619,297 | \$41,801,889 | \$50,229,565 | \$57,837,229 | \$64,704,666 | |
| Deposits | \$2,500,000 | \$7,500,000 | \$10,000,000 | \$12,500,000 | \$13,750,000 | \$13,750,000 | \$15,000,000 | \$15,000,000 | \$15,000,000 | \$15,000,000 | |
| Investment Earnings | \$0 | \$129,115 | \$503,897 | \$971,328 | \$1,522,393 | \$2,084,396 | \$2,591,717 | \$3,114,233 | \$3,585,908 | \$4,011,689 | |
| Administration | (\$50,000) | (\$150,000) | (\$200,000) | (\$250,000) | (\$275,000) | (\$275,000) | (\$300,000) | (\$300,000) | (\$300,000) | (\$300,000) | |
| Prizes | (\$367,500) | (\$1,434,242) | (\$2,764,690) | (\$4,333,186) | (\$5,932,817) | (\$7,376,804) | (\$8,864,041) | (\$10,206,570) | (\$11,418,471) | (\$12,512,453) | |
| Transfer to Endowment over Cap | \$0 | \$0 | \$0 | \$0 | \$0 | \$0 | \$0 | \$0 | \$0 | \$0 | |
| Lottery Fund EOY | \$2,082,500 | \$8,127,373 | \$15,666,579 | \$24,554,721 | \$33,619,297 | \$41,801,889 | \$50,229,565 | \$57,837,229 | \$64,704,666 | \$70,903,902 | |
| | | | | | | | | | | | |







| | Lottery Fund Cap | Endowment Payments Start | POMV % | Earnings Assumption | Prizes 1st | 2nd | 3rd | 4th |
|--|------------------|--------------------------|--------|---------------------|-------------------|------|------|------|
| \$300,000,000 \$1,000,000 4.50% 6.2% 8.0% 4.0% 2.0% 1.0% | \$300,000,000 | \$1,000,000,000 | 4.50% | <mark>6.2%</mark> | <mark>8.0%</mark> | 4.0% | 2.0% | 1.0% |

Prize Pool 15.0% of lottery fund balance