

### Alaska Department of Education & Early Development

### FY2019 Governor's Budget Overview Senate Finance Subcommittee

Dr. Michael Johnson, Commissioner Sana Efird, Deputy Commissioner Heidi Teshner, Administrative Services Director

February 13, 2018



#### MISSION

An excellent education for every student every day.



#### The State Board of Education's Mission & Vision

for Public Education in Alaska

#### VISION

All students can succeed in their education and work; shape worthwhile and satisfying lives for themselves; exemplify the best values of society; and, be effective in improving the character and quality of the world around them.

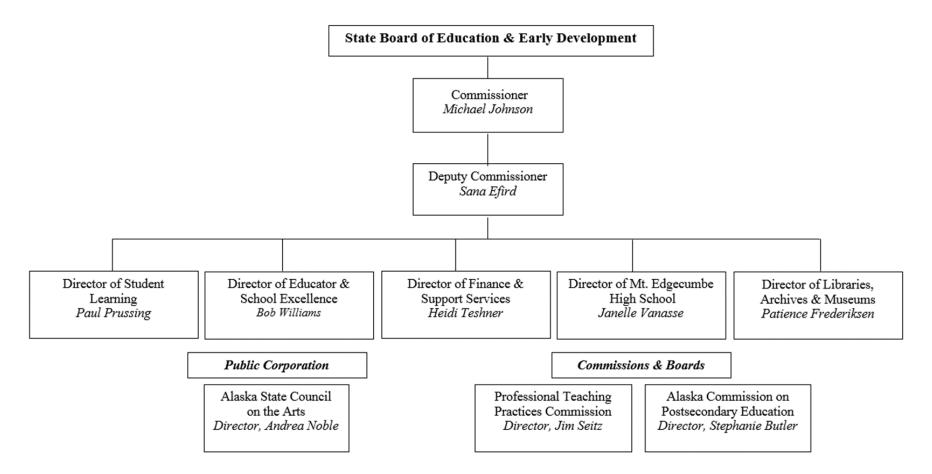


# The State Board of Education's Strategic Priorities

- Amplify student learning
- Inspire community ownership of educational excellence
- Modernize the educational system
- Ensure excellent educators
- Promote safety and well-being



### **Organizational Chart**



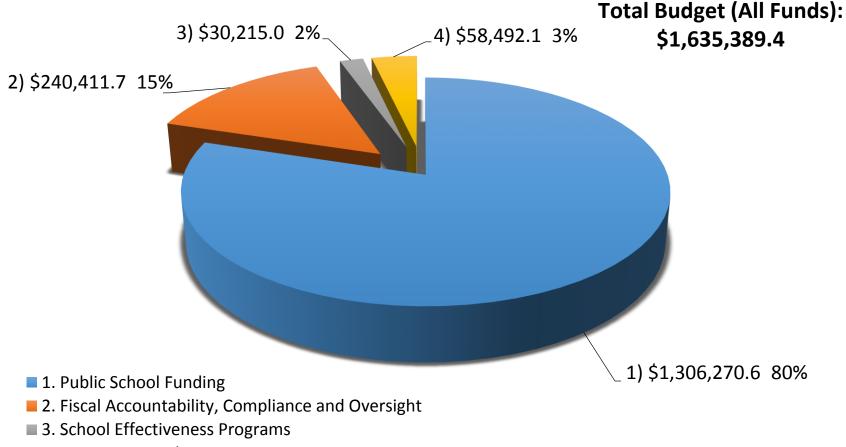


### **Core Services**

- 1. Public School Funding Ensure funding is appropriately distributed to recipients based on legislative appropriations and by Statute.
- 2. Fiscal Accountability, Compliance and Oversight Ensure the department effectively and efficiently manages states, federal, and other funds.
- **3.** School Effectiveness Programs Assist districts by providing programs, technical on-site and distance delivery support, and early intervention services.
- **4.** Active Partnerships Provide opportunities for, and collaborate with government entities, and other public and private organizations.



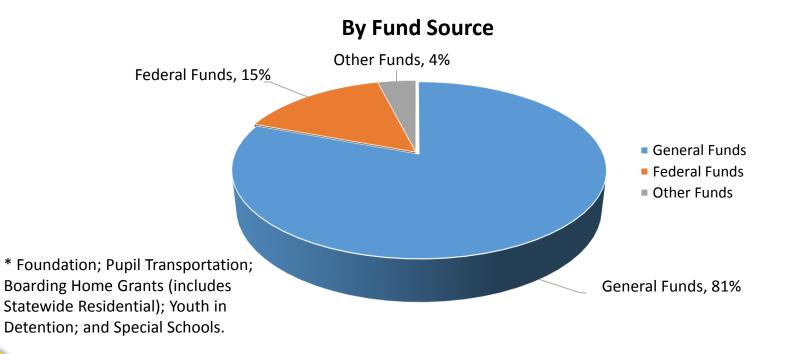
### FY2019 Governor's Budget by Core Service



4. Active Partnerships



	Designated		Unrestricted		Federal		Other			
	General Funds	%	General Funds	%	Funds	%	Funds	%	Total	%
K-12 Formula Programs*	0.0	0%	1,261,973.4	98%	20,791.0	8%	23,337.4	36%	1,306,101.8	80%
Agency and Program Operations	25,827.1	100%	32,036.7	2%	230,299.2	92%	41,124.6	64%	329,287.6	20%
Total	25,827.1	2%	1,294,010.1	79%	251,090.2	15%	64,462.0	4%	1,635,389.4	





	Designated	Unrestricted			
	General	General	Federal	Other	
K-12 Formula Programs:	Funds	Funds	Funds	Funds	Total
K-12 Aid to School Districts					
Foundation Program	-	1,171,677.4	20,791.0	23,337.4	1,215,805.8
Pupil Transportation	-	78,184.6	-	-	78,184.6
K-12 Support					
Boarding Home Grants	-	7,453.2	-	-	7,453.2
Youth in Detention	-	1,100.0	-	-	1,100.0
Special Schools	-	3,558.2	-	-	3,558.2
Subtotal K-12 Formula Programs	-	1,261,973.4	20,791.0	23,337.4	1,306,101.8



	Designated	Unrestricted			
	General	General	Federal	Other	
Agency and Program Operations:	Funds	Funds	Funds	Funds	Total
Education Support and Administrative Services	(ES&AS)				
Executive Administration	-	865.9	-	22.4	888.3
Administrative Services	-	916.6	145.0	684.9	1,746.5
Information Services	-	375.5	-	652.5	1,028.0
School Finance & Facilities	-	1,309.1	-	898.4	2,207.5
Child Nutrition	-	86.7	76,886.1	-	76,972.8
Student and School Achievement	437.9	5,442.8	150,685.9	1,247.5	157,814.1
State System of Support	-	1,798.7	-	-	1,798.7
Teacher Certification	918.3	-	-	-	918.3
Early Learning Coordination	-	9,486.2	125.1	-	9,611.3
Pre-Kindergarten Grants	-	2,000.0	-	-	2,000.0



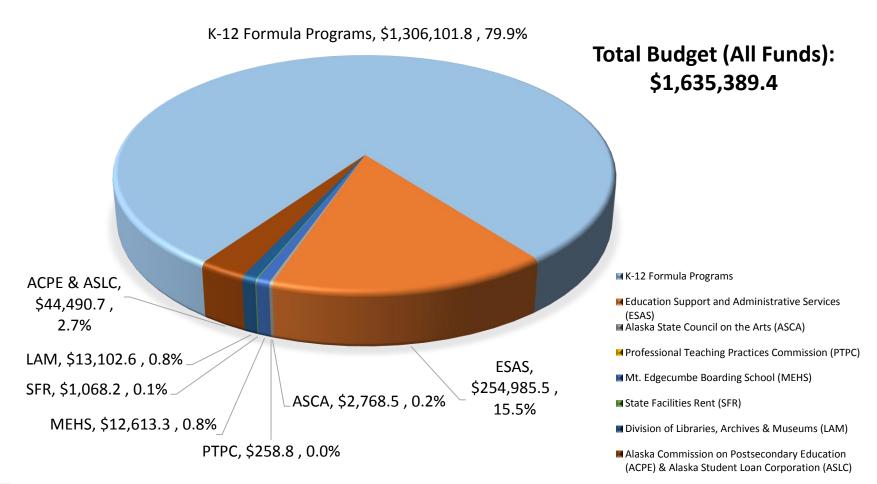
	Designated	Unrestricted			
	General	General	Federal	Other	
Agency and Program Operations: (con't)	Funds	Funds	Funds	Funds	Total
Alaska State Council on the Arts					
Alaska State Council on the Arts	10.9	692.8	806.3	1,258.5	2,768.5
Commissions and Boards					
Professional Teaching Practices Commission	258.8	-	-	-	258.8
Mt. Edgecumbe Boarding School					
Mt. Edgecumbe Boarding School	57.4	-	250.0	11,113.2	11,420.6
Mt. Edgecumbe Boarding School Facilities Maint.	-	-	-	1,192.7	1,192.7
State Facilities Rent					
EED State Facilities Rent	-	1,068.2	-	-	1,068.2
Alaska State Libraries, Archives and Musuems (LAN	<b>V</b> I)				
Library Operations	2,644.4	4,196.3	1,300.8	258.3	8,399.8
Archives	-	1,064.1	40.0	160.6	1,264.7
Museum Operations	506.1	1,042.0	60.0	-	1,608.1
Online With Libraries (OWL)	-	661.8	-	-	661.8
Live Homework Help	138.2	-	-	-	138.2
Andrew P. Kashevaroff Facilities Maintenance	-	1,030.0	-	-	1,030.0



	Designated	Unrestricted			
	General	General	Federal	Other	
Agency and Program Operations: (con't)	Funds	Funds	Funds	Funds	Total
Alaska Postsecondary Education Commission					
Program Administration & Operations	6,008.7	-	-	11,892.8	17,901.5
WWAMI Medical Education	3,096.4	-	-	-	3,096.4
Alaska Performance Scholarship Awards					
Alaska Performance Scholarship Awards	11,750.0	-	-	-	11,750.0
Alaska Student Loan Corporation					
Loan Servicing	-	-	-	11,742.8	11,742.8
Subtotal Agency and Program Operations	25,827.1	32,036.7	230,299.2	41,124.6	329,287.6
		-			
Total	25,827.1	1,294,010.1	251,090.2	64,462.0	1,635,389.4

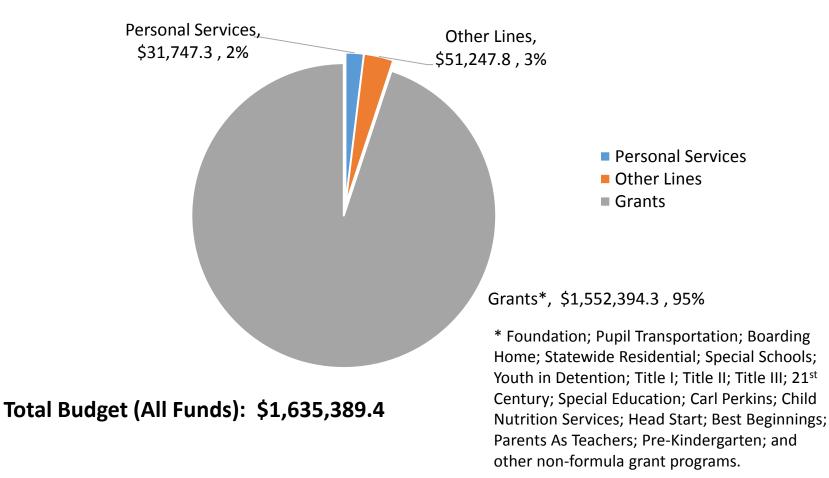


### FY2019 Governor's Budget by Structure



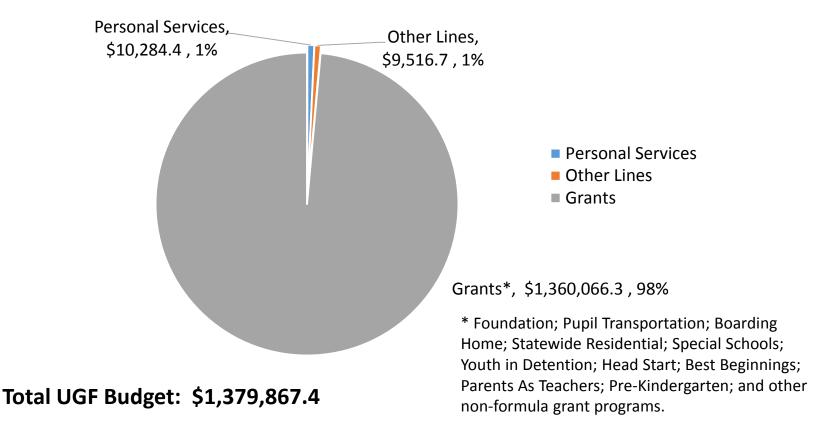


### FY2019 Governor's Budget by Line Item (All Funds)



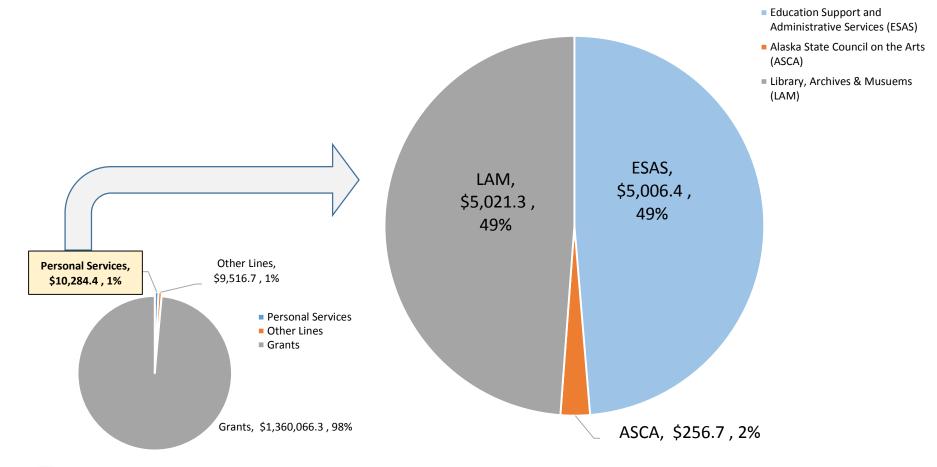


### FY2019 Governor's Budget by Line Item (UGF Only)





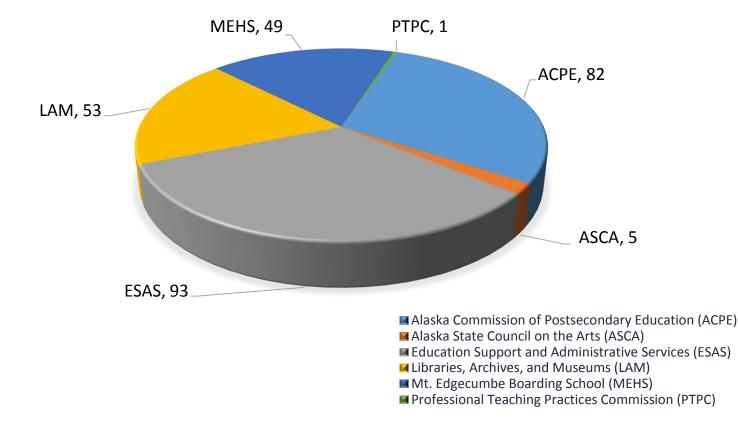
### FY2019 Governor's Budget by Line Item (UGF Only)





### FY2019 Governor's Budget - Positions

DEED will employ 283 Alaskans in full-time, part-time, and seasonal positions in 3 locations: Juneau, Anchorage, and Sitka.





· An Excellent Education for Every Student Every Day ·

### **Organizational Changes**

- Education Support Services (ESS) and Teaching and Learning Support (TLS) appropriations – combined into Education Support and Administrative Services appropriation
- State Facilities Maintenance appropriation renamed to State Facilities Rent appropriation
  - Funding in the State Facilities Maintenance allocation transferred to:
    - Mt. Edgecumbe Boarding School Facilities Maintenance allocation under Mt. Edgecumbe Boarding School appropriation
    - Andrew P. Kashevaroff Facilities Maintenance allocation under Alaska State Libraries, Archives and Museums appropriation



### FY2019 Governor's Budget Highlights

- Foundation
  - Fully funded at the statutory Base Student Allocation (BSA) of \$5,930; Total: \$1,215,805.8
- Pupil Transportation
  - Fully funded based on statutory formula; Total: \$78,184.6
- Special Schools
  - \$5.7 UGF decrement for the Special Education Service Agency (SESA) based on statutory formula
- Information Services
  - Transfer 3 PFT positions to Department of Administration for Centralized Office of Information Technology Implementation



### FY2019 Governor's Budget Highlights

- Student and School Achievement
  - \$100.0 UGF one-time increment for developing, updating, and adopting new science standards
- Early Learning Coordination
  - \$1,200.0 UGF base-budget increment to restore funding for additional early learning program support
- Mt. Edgecumbe Boarding School Facilities Maintenance
  - New component (was part of State Facilities Maintenance)
  - Transfer 7 PFT positions to Department of Transportation & Public Facilities, Division of Facilities Services for centralized facility services
- Library Operations
  - \$135.9 DGF decrement to reduce the School Broadband Access Grants (School BAG) program to align budget with anticipated expenditures



### FY2019 Governor's Budget Highlights

- Museum Operations
  - \$105.6 UGF reduction as a result of elimination of the Museum Grant-In-Aid Program
- Andrew P. Kashevaroff Facilities Maintenance
  - New component (was part of Library Operations)
- WWAMI Medical Education
  - \$81.6 DGF increment request for projected increase in the WWAMI contractual obligation



## Budget Changes (FY2015 – FY2019)

#### FY2015 - FY2019 Governors Budget Review Summary

	FY2015	FY2018	FY2019	FY2018 Management Plan vs FY2019		FY2015 Manag Plan vs FY2	•
ALL FUNDS	Management Plan	Management Plan	Governors	Governors		Governors	
Formula	1,393,293.2	1,320,154.3	1,317,851.8	(2,302.5)	-0.2%	(75,441.4)	-5.4%
Non-Formula	304,768.7	319,792.2	317,537.6	(2,254.6)	-0.7%	12,768.9	4.2%
Total	1,698,061.9	1,639,946.5	1,635,389.4	(4,557.1)	-0.3%	(62,672.5)	-3.7%
Unrestricted General	FY2015	FY2018	FY2019	FY2018 Manage Plan vs FY20		FY2015 Manag Plan vs FY2	•
Funds (UGF)	Management Plan	Management Plan	Governors	Governor	S	Governo	rs
Formula	1,351,502.2	1,267,613.3	1,261,973.4	(5,639.9)	-0.4%	(89,528.8)	-6.6%
Non-Formula	57,419.6	32,463.5	32,036.7	(426.8)	-1.3%	(25,382.9)	-44.2%
Total	1,408,921.8	1,300,076.8	1,294,010.1	(6,066.7)	-0.5%	(114,911.7)	-8.2%



## Position Changes (FY2015 – FY2019)

	Full Time (PFT)	Part Time (PPT)	Non Perm (NP)	Total	
FY2015					% Change
Management					from
Plan	331	15	18	364	FY2015
FY2016					
Management					
Plan	326	15	15	356	-2.2%
FY2017					
Management					
Plan	294	14	7	315	-13.5%
FY2018					
Management					
Plan	275	14	4	293	-19.5%
FY2019					
Governor's	266	13	4	283	-22.3%



## **Contact Information**

Dr. Michael Johnson, Commissioner <u>deed.commissioner@alaska.gov</u> (907) 465-2802

Sana Efird, Deputy Commissioner Sana.Efird@alaska.gov (907) 465-8691

Heidi Teshner, Administrative Services Director <u>Heidi.Teshner@alaska.gov</u> (907) 465-2875

https://education.alaska.gov/

