

VISION

ALASKA INDIVIDUALS, FAMILIES AND COMMUNITIES ARE SAFE AND HEALTHY

MISSION

TO PROMOTE AND PROTECT THE HEALTH AND WELL-BEING OF ALASKANS

Senate Finance DHSS Budget Subcommittee | FY2017 Division Overview

Jay C. Butler, MD | DHSS Chief Medical Officer / Director Public Health

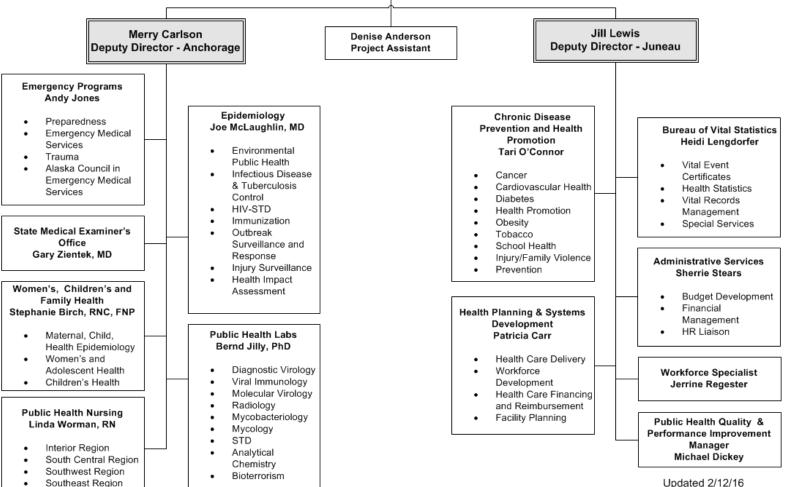
FEBRUARY 19, 2016



Department of Health and Social Services -Division of Public Health Organization Chart

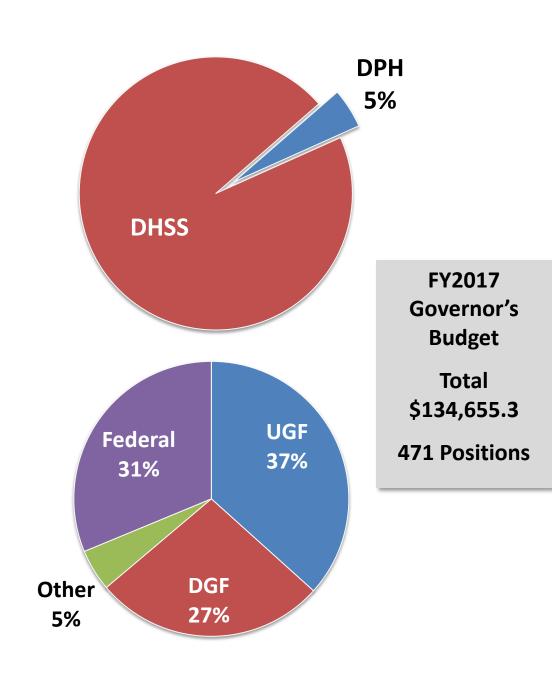


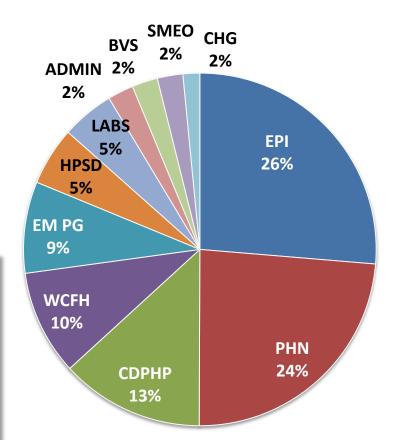
Jay C. Butler, MD Chief Medical Officer, DHSS Director, Division of Public Health



Updated 2/12/16

- Mission: Protect and promote the health of Alaskans
- 471 Positions (464 FT/ 6 PT /1 LTNP)
- **\$134,655.3** (\$49,648.1 UGF)- FY2017 Operating Budget Request
- **5%** (4.2% of UGF) of DHSS FY2017 Operating Budget Request





EPI Epidemiology

PHN Nursing

CDPHP Chronic Disease Prev. and Health Promo.

WCFH Women, Children and Family Health

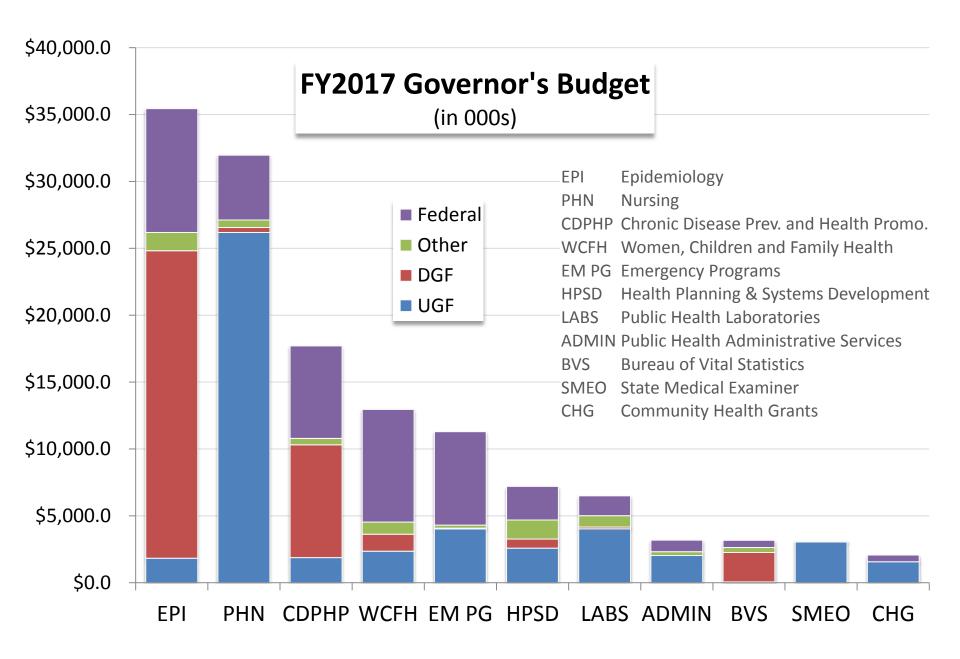
EM PG Emergency Programs

HPSD Health Planning & Systems Development

LABS Public Health Laboratories

ADMIN Public Health Administrative Services

BVS Bureau of Vital Statistics SMEO State Medical Examiner CHG Community Health Grants



FY2016 Budget Reduction Results

Change of -8% UGF (-4.3M)

- Eliminated 15 positions or 3.5% of total staffing
- Reduced travel by 16% for EMS certification, trauma designation, outbreak investigations and community work
- Closed Seward Public Health Center; served via traveling nurses
- Closed Fairbanks Vital Statistics Office; served via mail and fax
- Reduced grants by 12%
 - 5% cut for community health center services for seniors,
 EMS regions, community health aide training and supervision;
 - Eliminated school district obesity prevention grants

FY2017 Operating Budget Request

Components	UGF	DGF	Other	Federal	Total Funds	Positions
Nursing	\$26,182.0	\$377.1	\$565.2	\$4,838.5	\$31,962.8	190
Public Health Laboratories	\$4,042.0	\$124.1	\$845.3	\$1,483.9	\$6,495.3	47
Bureau of Vital Statistics	\$61.9	\$2,200.8	\$375.2	\$533.3	\$3,171.2	24
State Medical Examiner	\$3,060.5	\$20.0	\$75.0	\$0.0	\$3,155.5	19
Emergency Programs	\$4,019.9	\$67.3	\$219.8	\$6,990.8	\$11,297.8	20
Epidemiology	\$1,836.2	\$22,988.6	\$1,358.9	\$9,260.7	\$35,444.4	58
Chronic Disease Prevention and Health Promotion	\$1,879.0	\$8,434.0	\$486.1	\$6,905.4	\$17,704.5	41

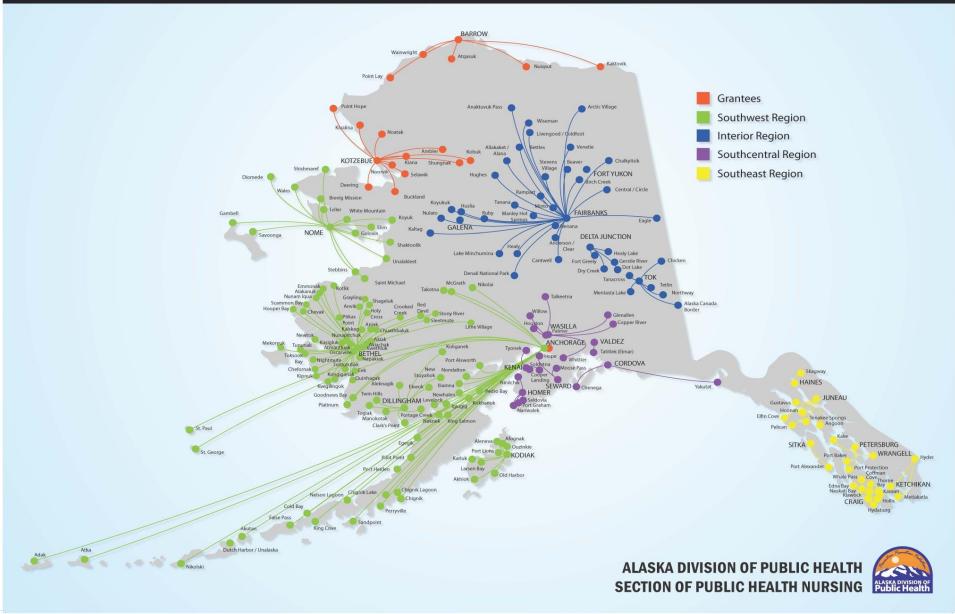
FY2017 Operating Budget Request								
Components	UGF	DGF	Other	Federal	Total Funds	Positions		
Women, Children and Family Health	\$2,360.3	\$1,271.1	\$907.8	\$8,416.2	\$12,955.4	47		
Health Planning & Systems Development	\$2,594.8	\$678.7	\$1,420.2	\$2,510.4	\$7,204.1	12		
Community Health Grants	\$1,571.2	\$0	\$0	\$500.0	\$2,071.2	0		
Public Health Administrative Services	\$2,040.3	\$0	\$284.6	\$868.2	\$3,193.1	13		
Division of Public Health	\$49,648.1	\$36,161.7	\$6,538.1	\$42,307.4	\$134,655.3	471		

FY2017 Governor's Budget Highlights

Epidemiology	(\$630.0) UGF	Use vaccine assessment fund to purchase vaccines
Chronic Disease Prevention and Health Promotion	(\$375.0) Tobacco	Reduce authority to sustain tobacco prevention and control efforts
Public Health Administrative Services	\$296.3 Fed \$982.6 UGF	Transfer of existing funds from centralized IT section to the division for software support

PUBLIC HEALTH CENTERS AND ITINERANT PHN SERVICES MAP

DIVISION OF PUBLIC HEALTH, SECTION OF NURSING — JANUARY 2014





Nursing | Linda Worman

Deliver public health nursing services to individuals and families, groups, communities, and systems

2015 Accomplishments: 76,000 client visits, 33,340 immunizations, 18,000 TB screens, 9,300 alcohol screening & brief interventions,

FY2017 Operating Budget Request \$31,962.8 (\$26,182.0 UGF) 190 Positions



Public Health Laboratories | Bernd Jilly Analyze human, environmental, and forensic samples to identify, treat, and control communicable diseases, toxic substances, and radiation

1,900 community health events

2015 Accomplishments: 183,800 lab tests for communicable diseases and toxins; 100+rapid tests for toxic alcohols and glycols to reduce death & disability

FY2017 Operating Budget Request \$6,495.3 (\$4,042.0 UGF)

47 Positions



Emergency Programs | Andy Jones

Protect against and respond to public health emergencies & disasters; ensure certified EMS providers, & improve trauma capabilities statewide

2015 Accomplishments: Wildfire response, full-scale disaster exercises, 40 multi-agency mass casualty trainings, 2,651 certified EMTs

FY2017 Operating
Budget Request
\$11,297.8
(\$4,019.9 UGF)
20 Positions



Epidemiology | Joe McLaughlin, MD

Keep Alaskans safe from communicable diseases; injuries; and environmental, occupational, and other health hazards

2015 Accomplishments: 70 outbreak investigations; 31 Epidemiology Bulletins; 30 atrisk travelers monitored for Ebola; successful rollout of Alaska Vaccine Assessment Program

FY2017 Operating Budget Request \$35,444.4

(\$1,836.2 UGF) **58** Positions

Bureau of Vital Statistics | Heidi Lengdorfer



Manage vital records and report statistics on the health of Alaskans

2015 Accomplishments: 11,310 births,

4,230 deaths, 5,710 marriages, 3,880 paternities and 798 adoptions

FY2017 Operating
Budget Request
\$3,171.2
(\$61.9 UGF)
24 Positions



State Medical Examiner | Gary Zientek, MD

Conduct medico-legal investigations of unanticipated, sudden, and violent deaths in Alaska 2015 Accomplishments: 1,763 cases investigated, 574 autopsies, 247 inspections, 170 consultations, trained 50 officers in forensic investigation

FY2017 Operating
Budget Request
\$3,155.5
(\$3,060.5 UGF)
19 Positions



Chronic Disease Prevention and Health

Promotion | Tari O'Connor

Promote healthy behaviors; reduce chronic diseases and injuries along with their risk factors

2015 Accomplishments: Tobacco policies in 35 communities; 15,700 students Play Every Day; Yakutat cancer cluster investigation triggered cancer screenings

FY2017 Operating
Budget Request
\$17,704.52
(\$1,879.0 UGF)
41 Positions

Women, Children and Family Health |



Stephanie Wrightsman-Birch Promote optimum health outcomes for Alaska's women, adolescents, children, and their families

of infant & child deaths led to 22 action items to prevent future deaths; home visits for 200 families; decreased teen birth rate

FY2017 Operating Budget Request \$12,955.4

(\$2,360.3 UGF) **47** Positions



Health Planning & Systems Development | Community Health Grants | Patricia Carr

Ensure access to quality preventive, primary, and acute health care services 2015 Accomplishments: hospital trainings, community health plans, 154 healthcare providers saw 164,000 patients; grants for community health aide/practitioner training and supervision

FY2017 Operating
Budget Request
\$9,275.3
(\$4,166.0 UGF)
12 Positions

Protecting the Health of Alaskans Day in the Life of DPH



Thursday

INDIVIDUAL CLIENT SERVICES

TB Sweep: 52 TB tests in **South West Region**

PHN home visit: **TB Directly Observed** Therapy

Initial investigation of family's possible arsenic exposure

24 patient charts prepped for Cleft Lip and Palate clinic

Coordinate care for homeless persons and cancer patients

BVS Registrations: 56 births, 45 deaths, 30 marriage, 30 divorce. 10 Medical Marijuana

29 immunizations at rural Southeast **Schools**

Follow-up on E Coli case and STI tests

Double homicide investigation and autopsies

Provider Consult/ coordination on possible Zika case

PARTNERSHIPS, COMMUNITIES, EDUCATION & OUTREACH

Co-facilitate national call on Marijuana use/outreach

generation sequencing lab test

Respond to five media requests on Zika Virus; two on Spice; one on fish broth

Multi-agency team at **Bartlett Hospital for** Trauma Verification

Lab testing for possible rabid fox Validate next-

Finalize Epi Bulletin: Alaska Marijuana Survey

Healthy Futures program adopted by **School #195**

Led webinar on tailoring Alaska's **Tobacco Quit Line to** individual needs

Alaska Synthetic Cannabinoids Summit with Anchorage Police Department

Rural collaboration on Play Every Day campaign

Train 13 providers on diabetes referral and services

VA & community input for telebehavioral health grant for Veterans

Recent Successes

Health and medical support efforts that improve health

- Foodborne botulism outbreak response
- DHSS marijuana legalization readiness
- Expanded screening & brief intervention for alcohol use
- Ketchikan plane crash response
- No transmission from measles case
- Evaluated and/or monitored returning travelers with Ebola, MERS, Zika exposures
- Collaborated with APD on investigation of increased number of hospital evaluations after synthetic cannabinoid ("spice") use

Meeting Current Challenges

- 1. Reducing adverse health effects of substance use:
 - Tobacco/nicotine products
 - Marijuana
 - Alcohol
 - Opioids
 - Illicit drugs
- 2. Fostering healthy aging
- 3. Sustainably maintaining health status monitoring and response capacity
- 4. The unexpected

HB 30 Performance Review Recommendations

- AK Council on Emergency Medical Services should refocus efforts to policy and budget advice
- Migrate to electronic health records for Public Health Nursing
- Increase billing capacity for laboratory testing and public health clinics

QUESTIONS? Thank You





Senate Finance DHSS Budget Subcommittee | FY2017 Division Overview

Duane Mayes | Director

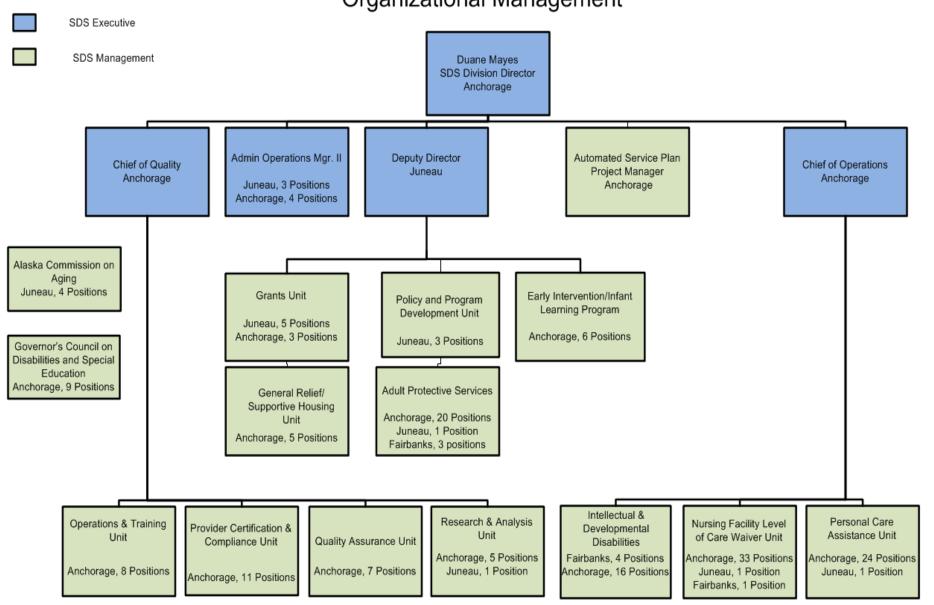
Division of Senior and Disabilities Services

FEBRUARY 19, 2016

- Mission: Senior and Disabilities Services promotes health, well being and safety for individuals with disabilities, seniors and vulnerable adults.
- 184 FT/PT/NP Positions
- \$73,510.9 (\$48,635.9 UGF) FY2017 Operating Budget Request (Does not include SDS Medicaid Budget)
- 2.7% of DHSS FY2017 Operating Budget Request
- Total service population 37,357



Division of Senior and Disabilities Services Organizational Management



FY16 Budget Reduction Results

- Eliminated 24 long term/non-permanent positions
- Increased workload among remaining staff
- Reduced overtime hours
- Reduced number of vulnerable Alaskans served in the General Relief Program
- Eliminated Rural Assisted Living home planning grants



Senior and Disabilities Services FY2017 Governor's Operating Budget Decrements

Commission on Aging	(\$3.0) UGF	Travel Reduction
Senior and Disabilities Medicaid Services	•	Potential Savings from Cost Containment and Efficiencies



Continuum of Care

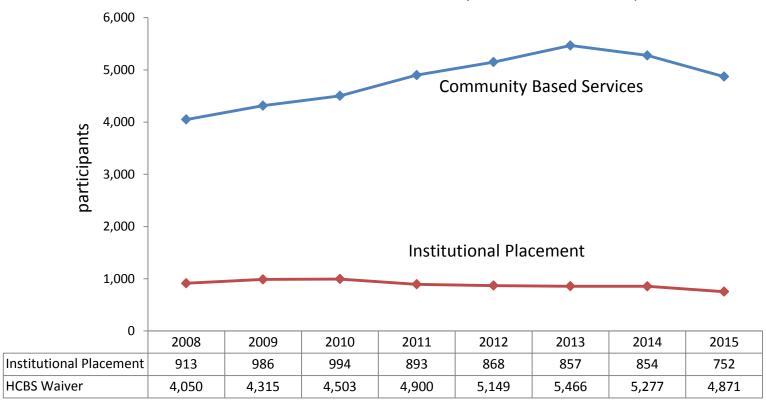
Senior and Disabilities Services

SFY 2015 Costs by Funding Source and Average Cost per Person by Service Type

		,	FY 2015 Cos	ts by Funding S	ource and Avei	rage C	ost per P	erson by Servic	е Туре		
Costs by Funding Source To					Total # 9	Served					
Grant	Personal	Home	& Ir	nstitutional	Total Costs		(Duplica	nted			
Services	Care	Comm	unity P	lacements			Counts				
	Assistanc		Waivers				Service				Intermediate
\$ 38,711	.5 \$ 88,6	88.2 \$ 2	267,937.8	\$ 140,822	.2 \$ 536,1	159.7	37,3	357			Care Facility for
										Nursing Home	Intellectual & Developmental
						Child	dren w/)(Total	Disabilities
					Alaskana Linina		mplex	Intellectual	Adults w/	\$137,847.0	
					Alaskans Living Independently		edical	&Developmental	Physical & Developmental	# Served 737	Total
				Personal Care	Waiver		iditions aiver	Disabilities	Disabilities	/3/	\$2,975.2 # Served
Senior				Assistance		"	aivei	Waiver	Waiver	\$187.0	16
Community	General Relief/	Community DD Grants	Senior	Program	Total \$77,730.2		otal	Total	Total	Avg	4405.0
Based Grants	Temporary	DD Grants	Residential	Total	# Served	\$12	2,595.4	\$168,270.3	\$9,341.9	cost/person	\$186.0 Avg
Total	Assisted	Total	Services	\$88,688.2	2,482	# 5	Served	# Served	# Served	Federal: 50%	cost/person
\$15,897.0	Living	\$13,847.0 # Served	Total	# Served 4,414	\$31.3		273	2,025	91	State: 50%	
	Total	2,136	\$770.6	7,717	Avg	۰ ا	46.4	\$83.1	\$102.7		Federal: 50% State: 50%
# Served 25,893	\$8,196.9		# Served	\$20.1	cost/person		46.1 Avg	Avg cost/person	Avg	l J	State: 30%
23,033	# Served	\$6.5	27	Avg cost/person	Federal: 50%		/person	Federal: 50%	cost/person		
\$0.6	940	Avg cost/person	\$28.5	Federal: 50%	State: 50%		/	State: 50%	Federal: 50%		
Avg cost/person	\$8.7	σου, μείσοι.	Avg	State: 50%			ral: 50% te: 50%		State: 50%	Facilit	y Care
cost/person	Avg	State: 95%	cost/person			J.C.			人 ノ	Medicaid	Institutional
Federal: 37%	cost/person	Interagency: 3%	State: 100%							Place	ements
State: 62% MHTAAR: 1%	State: 100%	MHTAAR: 2%	State: 100%								
WITTAAK. 1%											
)							
				Community	Based						
	Medicaid A. J										
	Grant Programs Medicaid Home & Community Based Waivers Program										

Effectiveness Measures

Number of Institutional Placement and Community Based Service Participants





Efficiency Measures

Alaskans Eligible for Institutional Placement FY2015							
Program	# served		Total costs				
Home & Community Based Waivers							
Alaskans Living Independently (ALI) Waiver	2,482	\$	77,730.2				
Adults with Physical and Developmental Disabilities (APDD) Waiver	91	\$	9,341.9				
Children with Complex Medical Conditions (CCMC) Waiver	273	\$	12,595.4				
Intellectual and Developmental Disabilities (IDD) Waiver	2,025	\$	168,270.3				
TOTAL HCB Waivers	4,871	\$	267,937.8				
Institutional Placements							
Nursing Home	737	\$	137,847.0				
	16	\$	2,975.2				
Intermediate Care Facilities for Intellectual & Developmental Disabilities (ICF)							
TOTAL Institutional Placements	753	\$	140,822.2				
TOTAL Services Provided FY2015	5,624	\$	408,760.0				

Projected Institutional Medicaid costs if optional waiver services were eliminated - FY2015						
Nursing Home + ALI, APDD and CCMC Waiver recipients	3,583	\$	670,157.2			
ICF/IID + IDD Waiver recipients	2,041	\$	379,524.0			
Total Projected FY2015 Cost without Optional Waivers	5,624	\$	1,049,681.2			

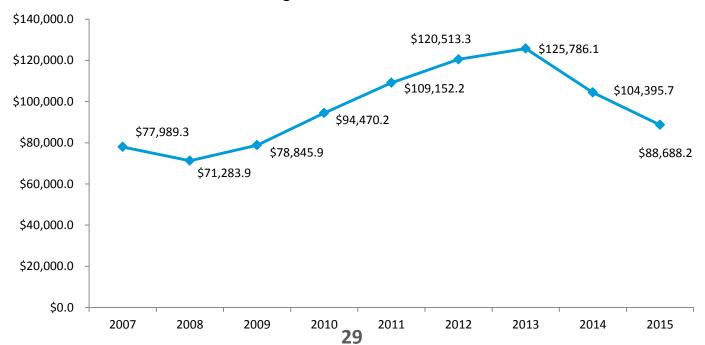


Efficiency Measures – Personal Care Services (PCS)

Fiscal year	Total cost	Participants	Avg cost per participant
2007	\$77,989.3	3,824	\$20.4
2008	\$71,283.9	3,527	\$20.2
2009	\$78,845.9	3,577	\$22.0
2010	\$94,470.2	4,000	\$23.6
2011	\$109,152.2	4,599	\$23.7
2012	\$120,513.3	5,024	\$24.0
2013	\$125,786.1	5,280	\$23.8
2014	\$104,395.7	4,982	\$21.0
2015	\$88,688.2	4,414	\$20.1

- Utilization Control
- Waste, fraud and abuse prevention efforts

Program Costs - 2007 - 2015



Recent Successes

Aging and Disability Resource Center Pilot Project

- Individuals seeking home and community based Medicaid services living in one of seven selected communities on the Kenai Peninsula went through a pre-screening and options counseling process to determine service and needs and guide individuals toward lower cost services.
- Pre- screening resulted in individuals being directed to the appropriate level of service in their community.
- > SDS is receiving fewer referrals from these communities that result in denial.
- Medicaid Fraud success and next steps
- Statewide community engagement on Medicaid Reform of Home & Community Based Services (HCBS)
 - Medicaid State Plan Reform Options 1915 (k) Social Security Act and 1915
 (i) Social Security Act
- Telehealth expansion within SDS & Key Partners
 - 42 telehealth assessments were completed in FY15
 - ➤ A Telehealth Coordinator has been hired to implement the use of telehealth across SDS services **30**

Current Challenges

- Growth of our senior population in Alaska
 - Vulnerable seniors
 - Alzheimer's Disease & Related Dementia (ADRD)

	2010	2015	2022
60 years of age and older	90,876	120,444	161,712
ADRD 65 years of age and			
older	5,000	6,400	8,500

^{*} Data from Department of Labor and Workforce Development

 Maintaining the Centers for Medicare and Medicaid Services (CMS) federal requirements



HB 30 Performance Review Recommendations

- The department should transform the State's current 1915 C
 Waivers and implement 1915 (i) and 1915 (k) to refinance home
 & community based services
- The department should engage Medicaid recipients in helping to identify fraud by providing them with an explanation of benefits
- The state should consider increasing criminal penalties for Medicaid Fraud assessing interest and additional financial penalties on individuals convicted of fraud
- Elevate the use of current and future video conferencing capabilities



QUESTIONS? Thank You

