

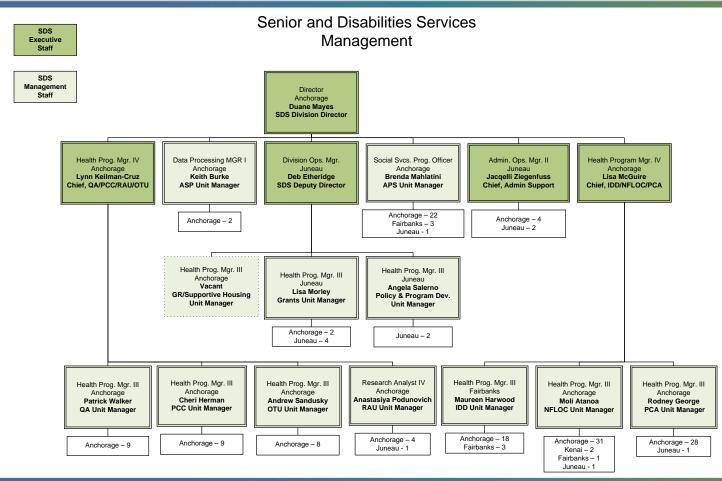
House Finance DHSS Budget Subcommittee | FY2016 Division Overview

Duane Mayes | Director

Division of Senior and Disabilities Services

JANUARY 30, 2015

Division Organization Chart





Division Overview

- Mission: Senior and Disabilities Services promotes health, well being and safety for individuals with disabilities, seniors and vulnerable adults by facilitating access to quality services and supports that foster independence, personal choice and dignity.
- 171 FT/PT Positions
- \$63,385.8 FY2015 Management Plan
- 2.35% of DHSS FY2015 Management Plan
- Total service population 32,521



Division Core Service Alignment



STATE OF ALASKA
DEPARTMENT OF HEALTH & SOCIAL SERVICES

FY2015
DIVISION OF
SENIOR & DISABILITIES SERVICES
CORE SERVICE ALIGNMENT

PRIORITY 1 PRIORITY 2 PRIORITY 3 **HEALTH & WELLNESS** SAFE & RESPONSIBLE INDIVIDUALS, FAMILIES & **HEALTH CARE ACCESS DELIVERY & VALUE** ACROSS THE LIFESPAN COMMUNITIES CORE SERVICE 1.1 **CORE SERVICE 1.2 CORE SERVICE 2.1 CORE SERVICE 2.2** CORE SERVICE 3.1 CORE SERVICE 3.2 **CORE SERVICE 3.3** Provide Promote quality of life in a Manage Facilitate personal Protect and health care access to responsibility and accountable decisions Strengthen promote the health of safe coverage affordable Alaska families living for Alaskans in health care Alaskans Alaskans for Alaskans environment need for Alaskans by Alaskans 3 3 SDS Core Service SDS Core Service SDS Core Services SDS Core Service SDS Core Service SDS Core Services aligned with aligned with aligned with aligned with aligned with alianed with Department Department Department Department Department Department Core Service 3.3 Core Service 1.1 Core Service 1.2 Core Service 2.2 Core Service 3.1 Core Service 3.2 SDS CORE SDS CORE SDS CORE SDS CORE SERVICE 1 SERVICE 2 SERVICE 3 SERVICE 4 Home and Protection of **Nursing Home** Compliance Community Vulnerable **Authorizations** and Monitoring Based Services Alaskans



Division Budget Alignment



STATE OF ALASKA DEPARTMENT OF HEALTH & SOCIAL SERVICES

FY2015 BUDGET ALIGNMENT (dollars shown in thousands)

\$2,692,324.5

PRIORITY 1

\$1,110,867.0

PRIORITY 2

PRIORITY 3

CORE SERVICE 1.1 Protect and promote the health of Alaskans

CORE SERVICE 1.2

Provide quality of life in a safe living environment for

CORE SERVICE 2.1

Manage health care coverage for Alaskans in need

\$149,574.5 ■HCS ■DBH ■DPH ■DPA ■FMS ■SDS ■HCS ■DPA ■OCS ■DBH ■HCS ■APH ■DBH ■FMS ■DPA

CARE SERVICES

CORE SERVICE 2.2

Facilitate access to affordable health care for Alaskans

■HCS ■DPH ■DPA ■DBH ■FMS ■DPA ■OCS ■DPH ■FMS ■DJJ

\$129,008.

CORE SERVICE 3.1

Strengthen Alaska families

SDS =HCS =APH =DBH

\$191,505.9

CORE SERVICE 3.2

■DBH ■APH ■DPH ■HCS

Protect vulnerable Alaskans \$28 CORE SERVICE 3.3

■DPH ■DBH

Promote personal responsibility and accounte decisions by Alaskans \$72.879

■DPA ■OCS ■SDS ■FMS ■DJJ ■OCS ■DJJ ■DPA ■FMS ■SDS

ALASKA PIONEER HOMES

DJJ SDS



BEHAVIORAL HEALTH

■APH ■ FMS ■ DPH



104.2

■ DPH

SERVICES





■SDS



DIVISION OF JUVENILE JUSTICE



DIVISION OF PUBLIC ASSISTANCE



DIVISION OF PUBLIC HEALTH



SENIOR & DISABILITIES SERVICES



MANAGEMENT SERVICES

\$257.2 spent to protect and promote the health of Alaskans

\$573,236.4 spent to provide quality of life in a safe living environment for Maskans

\$1,987.3 spent to strengthen Alaska families

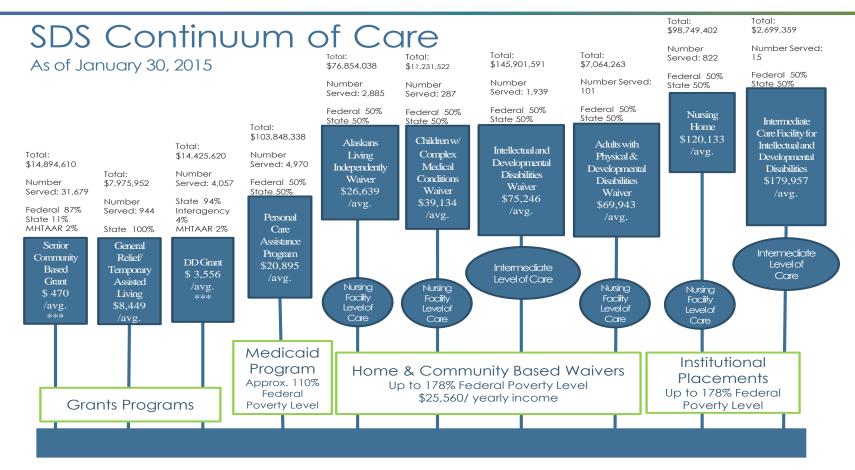
\$25,212.9 spent to protect vulnerable Alaskans

\$1,498.7 spent to promote personal responsibility and accoubtable decisions by Alaskans

TOTAL BUDGET



Continuum of Care



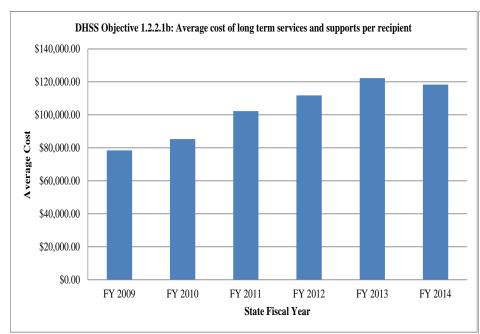
^{**}Grant recipients can also be eligible for PCA.

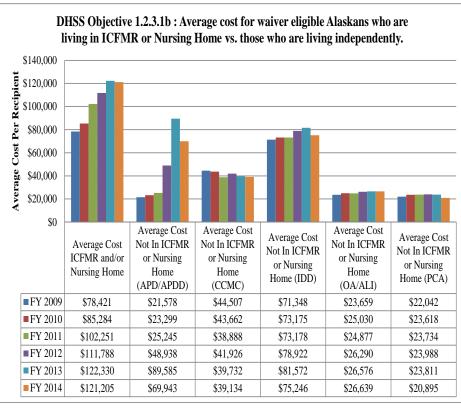
^{***}The average costs are based on preliminary FY 2014 data



Efficiency Measures

What does it cost to provide services?

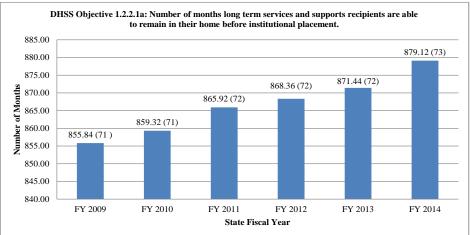


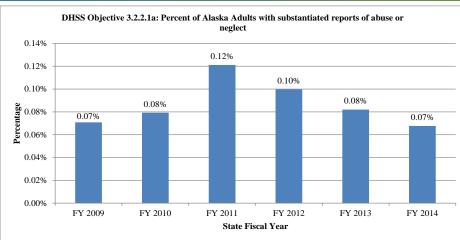


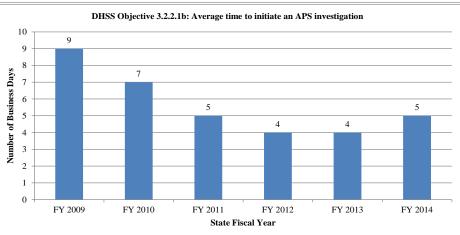


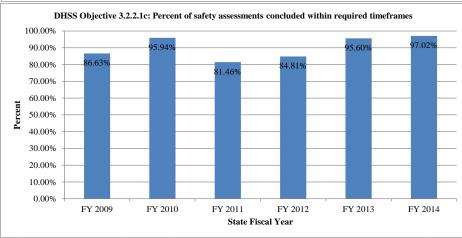
Effectiveness Measures

Alaskans are better off!











DHSS/SDS Service Population

PRIORITY 1 HEALTH & WELLNESS ACROSS THE LIFESPAN

CORE SERVICE 1.1

Protect and promote the health of Alaskans

CORE SERVICE 1.2

Provide quality of life in a safe living environment for Alaskans

PRIORITY 2 HEALTH CARE ACCESS DELIVERY & VALUE

CORE SERVICE 2.1

Manage health care coverage for Alaskans in need

CORE SERVICE 2.2

Facilitate access to affordable health care for Alaskans

PRIORITY 3 SAFE & RESPONSIBLE INDIVIDUALS, FAMILIES & COMMUNITIES

CORE SERVICE 3.1

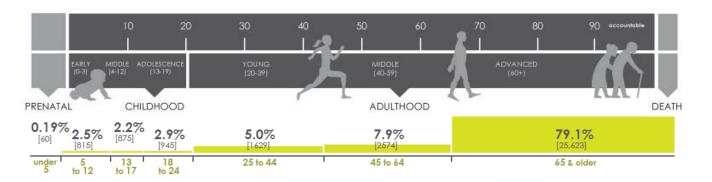
Strengthen Alaska families

CORE SERVICE 3.2

Protect vulnerable Alaskans

CORE SERVICE 3.3
Promote personal responsibility and accountable decisions by

Alaskans





Allocation Summary 2007 - 2016

Multi-year Allocation Summary - Operating Budget - FY 2016 Governor Structure Department of Health and Social Services Senior and Disabilities Services Appropriation

Numbers and Language Provided by: Legislative

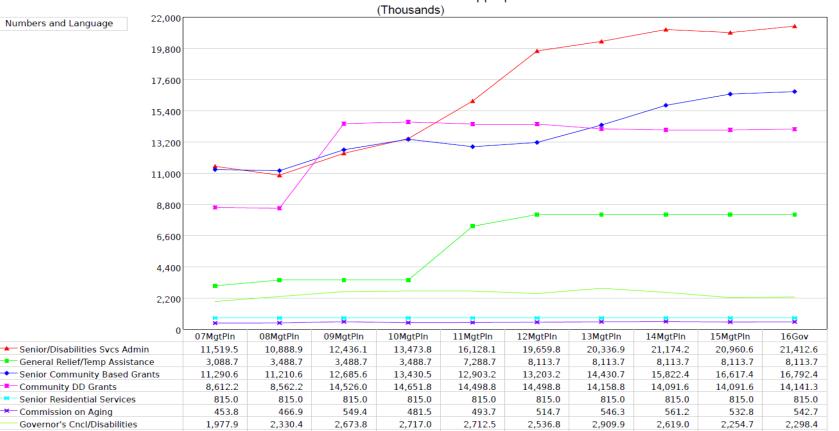
Community DD Grants

Commission on Aging

Total

Finance

Division



54.840.0

59.342.0

61.311.3

63.197.1

63.385.8

64.116.1

MISSION TO PROMOTE AND PROTECT THE HEALTH AND WELL-BEING OF ALASKANS

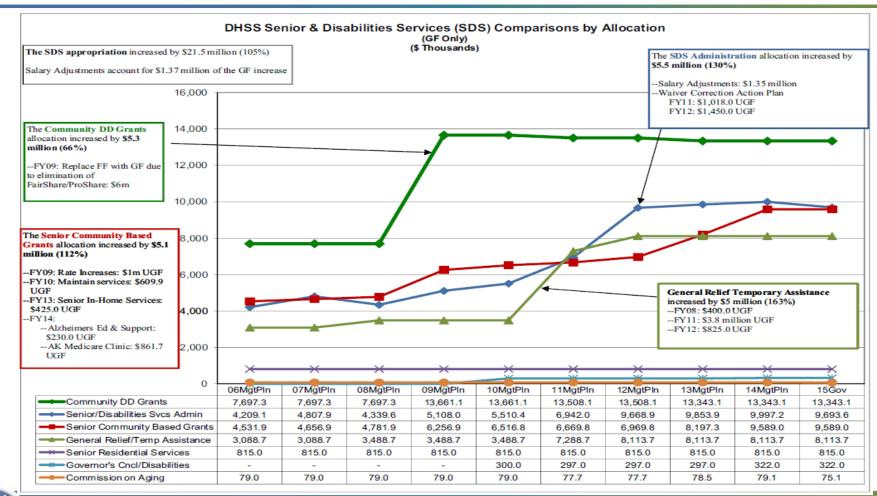
47.174.6

49.058.3

37,757.7

37.762.7

General Fund 2006-2015



Provided by: Legislative Finance Division



Recent Successes

- Centralized Intake System (CIS)
- Tele-Health
- Aging & Disabilities Resource Center (ADRC) pilot project
- Medicaid fraud
- Provisional hire of people with disabilities



Current Challenges

- Senior population growth
- Alzheimer's disease & related dementia
- The protection of vulnerable Alaskans from abuse, neglect, and exploitation
- The delivery of long term care services in rural Alaska
- Aging workforce



Status of FY2015 increments

- Senior Community Based Grants increment for the Nutrition, Transportation, & Support Services (NTS). Added by the Legislature \$545,000 UGF
- 34 grantee providers received additional funding.
- NTS grants are distributed regionally based on a funding formula approved in the Alaska State Plan for Senior Services: FY2012 FY2015.
- Projected increase of serving an additional 908 seniors.



FY2016 Governor's Operating Request

Senior and Disabilities Services	FY2015 Mgmt Plan	Adjusted Base	FY2016 Governor	FY15 Mgmt Plan to Governor	Adjusted Base to Governor
Unrestricted General Funds	\$42,437.3	\$42,604.0	\$42,604.0	\$166.7	
Designated General Funds					
Federal Funds	\$18,077.2	\$18,267.1	\$18,267.1	\$189.9	
Other Funds	\$2,871.3	\$2,558.8	\$3,245.0	\$373.7	\$686.2
Total	\$63,385.8	\$63,429.9	\$64,116.1	\$730.3	\$686.2
Position Total (PFT)	171	171	171		



Transaction Compare

2015 Legislature - Operating Budget
Transaction Compare - Governor Structure
Between 16Adj Base and 16Gov

Provided by: Legislative Finance Division

Numbers and Language Differences Agencies: H&SS Appropriations: Senior and Disabilities Svcs

Agency: Department of Health and Social Services

Senior and Disabilities Services Senior and Disabilities Services Administration 1660v 1600 100.0 100.0 0.	TMP	PPT	PFT	Misc	Grants	Capital Outlay	Commodities	Services	Travel	Personal Services	Total Expenditure	Trans Type	Column	
MH Trust: Housing - IT Application/Telehealth 16Gov IncOTI 100.0 100.0 0.0 0.0 0.0 0.0 0.0 0.0 0.0														Senior and Disabilities Services
MH Trust: Cont - Grant 3178	0	0	0	0.0	0.0	0.0	0.0	0.0	0.0	100.0	100.0	IncOTI		MH Trust: Housing - IT Application/Telehealth
1092 MHTAAR (Other) 136.5 236.5 182.5 27.0 27.0 0.0 0.0 0.0 0.0 0.0 0.0 0.0	0	0	0	0.0	0.0	0.0	0.0	27.0	27.0	82.5	136.5	IncM	16Gov	MH Trust: Cont - Grant 31 ['] 78 Traumatic/Acquired Brain Injury Program
*Allocation Difference * 236.5 182.5 27.0 27.0 0.0 0.0 0.0 0.0 0.0 0.0 0.0 0.0 0.0														
MH Trust: Housing - Grant 1927 Expand Aging and Disability Resource Centers (FY16-FY17) 1092 MHTAAR (Other) 175.0 * Allocation Difference * MH Trust: Cont - Grant 124 Expand Mini Grants 16Gov IncT 175.0 100.0 0.0 0.0 0.0 0.0 0.0 0.0	0	0	0	0.0	0.0	0.0	0.0	27.0	27.0	182.5	236.5	-		
MH Trust: Housing - Grant 1927 Expand Aging and Disability Resource Centers (FY16-FY17) 1092 MHTAAR (Other) 175.0 * Allocation Difference * MH Trust: Cont - Grant 124 Expand Mini Grants 16Gov IncT 175.0 100.0 0.0 0.0 0.0 0.0 0.0 0.0														
* Allocation Difference * ' 175.0 0.0 0.0 0.0 0.0 0.0 175.0 0.0 0 0 0 Community Developmental Disabilities Grants MH Trust: Cont - Grant 124 Expand Mini Grants 16Gov IncT 49.7 0.0 0.0 0.0 0.0 0.0 49.7 0.0 0 0 for Beneficiaries with Disabilities (FY16-FY17) 0.0 0.0 0.0 0.0 0.0 0.0 0.0 0.0 0.0 0.	0	0	0	0.0	175.0	0.0	0.0	0.0	0.0	0.0	175.0	IncT	16Gov	MH Trust: Housing - Grant 1927 Expand Aging and Disability Resource Centers (FY16-FY17)
MH Trust: Cont - Grant 124 Expand Mini Grants 16Gov IncT 49.7 0.0 0.0 0.0 0.0 0.0 49.7 0.0 0 for Beneficiaries with Disabilities (FY16-FY17) 1092 MHTAAR (Other) 49.7 49.7	0	0	0	0.0	175.0	0.0	0.0	0.0	0.0	0.0	175.0	-		
	0	0	0	0.0	49.7	0.0	0.0	0.0	0.0	0.0	49.7	IncT	16Gov	MH Trust: Cont - Grant 124 Expand Mini Grants for Beneficiaries with Disabilities (FY16-FY17)
	0	0	0	0.0	49.7	0.0	0.0	0.0	0.0	0.0	49.7			
Course and a Coursell on Disabilities and Special Education													Education	Covernaria Coversil on Disabilities and Sussial E
Governor's Council on Disabilities and Special Education MH Trust: Benef Employment - Grant 200 16Gov IncT 25.0 0.0 0.0 25.0 0.0 0.0 0.0 0.0 0.0 0.0 0.0 0.0 0.0	0	0	0	0.0	0.0	0.0	0.0	25.0	0.0	0.0	25.0	IncT		MH Trust: Benef Employment - Grant 200 Expand Microenterprise Capital (FY16-FY17)
1092 MHTAAR (Other) 25.0 MH Trust: Benef Employment - Grant 5175 16Gov IncM 200.0 0.0 0.0 0.0 0.0 0.0 0.0 0.0 0.0 0	0	0	0	200.0	0.0	0.0	0.0	0.0	0.0	0.0	200.0	IncM	16Gov	MH Trust: Benef Employment - Grant 5175 Beneficiary employment technical assistance &
program coordination 1092 MHTAAR (Other) 200.0														
* Allocation Difference * 225.0 0.0 0.0 25.0 0.0 0.0 0.0 200.0 0		0	0	200.0	0.0	0.0	0.0	25.0	0.0	0.0	225.0			
**Appropriation Difference ** 686.2 182.5 27.0 52.0 0.0 0.0 224.7 200.0 0 0	Ö													
*** Agency Difference * * * * * * 4 dency Difference * * * * * * 27.0 52.0 0.0 0.0 224.7 200.0 0 0	Ō													
All Agencies Difference ** 686.2 182.5 27.0 52.0 0.0 0.0 224.7 200.0 0 0	0	0	0	200.0	224.7	0.0	0.0	52.0	27.0	182.5	686.2			* * All Agencies Difference * * * *



Moving Forward

- Significant growth in senior population
- Automation
- Expand the use of tele-health in rural Alaska
- Streamline our business processes
- Conflict free case management system
- Service delivery for recipients with a duel diagnoses
- Expanding home care services in rural Alaska
- Explore other Federal Medicaid options



QUESTIONS? Thank You

