# State of Alaska FY2014 Governor's Operating Budget

Department of Revenue Tax Division Component Budget Summary

12/14/12 11:28 AM	FY2014 Governor Department of Revenue	Released December 14th, 2012 Page 1
		1 dgc 1

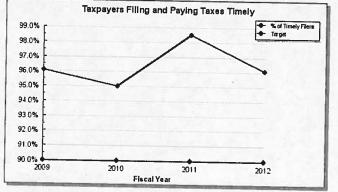
#### **Component: Tax Division**

# **Contribution to Department's Mission**

The mission of the Tax Division is to collect taxes, inform stakeholders, and regulate charitable gaming.

#### Results

(Additional performance information is available on the web at http://omb.alaska.gov/results.)



#### **Core Services**

- Enforce tax statutes
- Enforce gaming statutes
- Facilitate voluntary compliance
- Account for revenues
- Increase number of audit hours
- Use refund requests as a measure for how effective we are in processing tax returns and return information

#### Measures by Core Service

(Additional performance information is available on the web at http://omb.alaska.gov/results.)


#### 1. Enforce tax statutes

Target: Open 20 new audit cases (taxpayers that have not been audited by the Tax Division in the prior five years). 2. Enforce gaming statutes

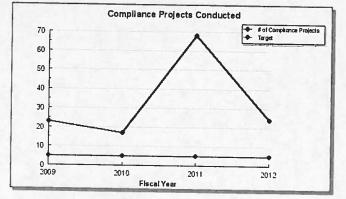
Target: Enforce Gaming Stautes

12/14/12 11:28 AM


FY2014 Governor Department of Revenue



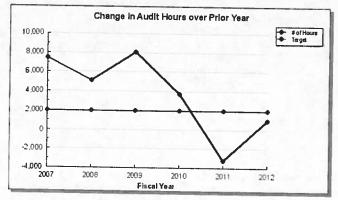
#### 3. Facilitate voluntary compliance




#### 4. Account for revenues



#### 5. Increase number of audit hours



6. Use refund requests as a measure for how effective we are in processing tax returns and return information



Target: Issue 98% of tax refunds within statutory 90-day interest free (grace) period.

# Major Component Accomplishments in 2012

- Provided assistance on critical legislation to effect changes in Alaska's oil and gas production tax as part of
  the governor's overall plan to make Alaska more competitive as an oil production state. Assisted both the
  governor and the legislature in dealing with various other fiscal issues and provided information and
  testimony on education, film production, research and development, veterans, and renewable energy tax
  credits as well as proposed changes to the passenger vehicle, motor fuel, corporate income and mining
  license taxes.
- Continued to refine and streamline the oil and gas credit purchase and due diligence review process which
  resulted in the timely issuance of over 140 tax credit certificates totaling over \$238 million and 145 cash
  purchases of credit certificates totaling approximately \$353 million.
- Successfully selected a project manager to draft a request for proposal for a new tax revenue management system and oversee implementation of that system.
- Continued work on a project to identify and standardize critical information needed from the oil and gas
  industry to enhance the quality of oil and gas audits and our ability to more accurately estimate future
  production tax revenues for state budgeting purposes.
- Initiated work on identifying and defining data gaps and data elements necessary for oil and gas production tax administration and economic forecasting.
- Assessed over \$40 million in additional corporate income tax liabilities as the result of closing out seven audits covering tax years 2005 through 2010. Additionally, assessed over \$20 million in oil and gas production tax and interest liabilities as the result of closing out an audit covering the short period April 2006 through December 2006.
- Continued to provide critical resources in support of project development regarding a gas line.
- Continued training of Corporate Income Tax Auditors responsible for the Alaska corporate net income tax and Oil and Gas Revenue Auditors responsible for oil and gas production tax. The Tax Division also extended its contract with an outside audit firm to assist in oil and gas production tax and credit audits.
- The Tax Division distributed shared taxes and fees of over \$48 million to 130 communities throughout Alaska.
- Closed appeals from over 132 taxpayers of assessments in all tax types and charitable gaming.

### **Key Component Challenges**

- Accurately evaluating current and potential revenue sources and improving the quality of the financial data collected to support revenue forecasts with the goal of developing a stable fiscal policy for the state.
- Estimating oil and gas revenues in light of the highly volatile oil and gas market coupled with uncertainties in

<u>12/14/12 11:28 AM</u>	FY2014 Governor	Released December 14th, 2012
12/14/12 11.20 AW	Department of Revenue	Page 4

the U.S. and global economies.

- Maintaining the integrity of core tax programs in the face of resource demands from major revenue and investment initiatives and aging or nonexistent information management systems.
- Contributing to efforts to start large-scale natural gas development in-state and commercialization of North Slope natural gas reserves, in particular, through the Alaska Gasline Inducement Act (AGIA).
- Developing regulations, implementing reporting systems and managing data for Alaska's Clear and Equitable Share (ACES) legislation—the current oil and gas production tax.
- Recruiting, training, and retaining professional staff.
- Creating and implementing education programs to ensure that Alaskans understand and comply with Alaska's tax laws.
- Implementing an integrated tax revenue management system to replace manual and aging systems while maintaining the integrity of data and providing core taxpayer services.

# Significant Changes in Results to be Delivered in FY2014

Establish Film Office.

## Statutory and Regulatory Authority

AS 04.11*	Alcoholic Beverages – Licensing
AS 05.15	Games of Chance and Contests of Skill
AS 05.16	Games of Chance and Contests of Skill on Ships Operating on Waters within the Jurisdiction of Alaska
AS 10.25*	Electric and Telephone Cooperative Act
AS 16.51	Alaska Seafood Marketing Institute
AS 43.05	Administration of Revenue Laws
AS 43.10	Enforcement and Collection of Taxes
AS 43.19	Multi-state Tax Compact
AS 43.20	Alaska Net Income Tax Act
AS 43.31	Estate Tax Law of Alaska
AS 43.40*	Motor Fuel Tax
AS 43.50	Tobacco Taxes and Sales
AS 43.52*	Transportation Taxes
AS 43.55	Oil and Gas Production Tax and Oil Surcharge
AS 43.56	Oil and Gas Exploration, Production, and Pipeline Transportation Property Taxes
AS 43.60	Excise Tax of Alcoholic Beverages
AS 43.65	Mining License Tax
AS 43.75*	Fisheries Business License and Taxes
AS 43.76	Fisheries Taxes and Assessments
AS 43.77*	Fishery Resource Landing Tax
AS 43.80	Salmon Price Reports
AS 43.82	Alaska Stranded Gas Development Act
AS 43.98	Miscellaneous Provisions
AS 42.05	Alaska Public Utilities Regulatory Act
AS 42.06	Pipeline Act
26 U.S.C. 38	Internal Revenue Code
15 AAC 05	Administration of Revenue Laws
15 AAC 10	Enforcement
15 AAC 19	Multi-state Tax Compact
15 AAC 20	Alaska Net Income Tax
15 AAC 40	Motor Fuel Tax
15 AAC 50	Cigarette Tax
	EV2014 Covernation Data

Released December 14th, 2012 FY2014 Governor 12/14/12 11:28 AM **Department of Revenue** Page 5

15 AAC 52 **Transportation Taxes** 15 AAC 55 **Oil and Gas Properties Production Tax** Oil and Gas Exploration, Production and Pipeline Transportation Property Tax 15 AAC 56 15 AAC 60 Excise Tax on Alcoholic Beverages 15 AAC 65 Mining License Tax 15 AAC 75 Fisheries Business Tax 15 AAC 76 Salmon Enhancement Tax 15 AAC 77 Fishery Resource Landing Tax 15 AAC 80 Salmon Prices 15 AAC 98 Tire Fees 15 AAC 116 Fish and Game Licensing and Seafood Marketing Assessment 15 AAC 160 Authorized Games of Chance and Skill

\* Statutes provide for sharing taxes and fees

#### **Contact Information**

Contact: Jerry Burnett, Director, Administrative Services Phone: (907) 465-2312 Fax: (907) 465-1685 E-mail: jerry.burnett@alaska.gov

	FY2014 Governor	Released December 14th, 2012
12/14/12 11:28 AM		
12/14/12 11:20 AW	Department of Revenue	Page 6
		I dgc U

Compo	Tax Division nent Financial Sumr		
	FY2012 Actuals	All FY2013 Management Plan	dollars shown in thousand FY2014 Governor
Non-Formula Program:			
Component Expenditures:			
71000 Personal Services	11,884.4	13,500.9	14,457.3
72000 Travel	222.0	223.1	223.1
73000 Services	3,134.1	2,397.7	1,966.6
74000 Commodities	287.9	121.5	121.5
75000 Capital Outlay	7.6	0.0	0.0
77000 Grants, Benefits	0.0	0.0	0.0
78000 Miscellaneous	0.0	0.0	0.0
Expenditure Totals	15,536.0	16,243.2	16,768.5
Funding Sources:			
1004 General Fund Receipts	14,359.4	14,752.1	15,277.4
1005 General Fund/Program Receipts	718.7	742.8	742.8
1007 Interagency Receipts	249.3	0.0	0.0
1061 Capital Improvement Project Receipts	121.0	658.0	658.0
1105 Alaska Permanent Fund Corporation Receipts	87.6	90.3	90.3
Funding Totals	15,536.0	16,243.2	16,768.5

Estimated Revenue Collections					
Description	Master Revenue Account	FY2012 Actuals	FY2013 Management Plan	FY2014 Governor	
Unrestricted Revenues					
General Fund Program Receipts	51060	1,912.1	1,900.0	1,900.0	
Unrestricted Total		1,912.1	1,900.0	1,900.0	
Restricted Revenues					
Interagency Receipts	51015	249.3	0.0	0.0	
General Fund Program Receipts	51060	718.7	742.8	742.8	
Capital Improvement Project Receipts	51200	121.0	658.0	658.0	
Permanent Fund Earnings Reserve Account	51373	87.6	90.3	90.3	
Restricted Total		1,176.6	1,491.1	1,491.1	
Total Estimated Revenues		3,088.7	3,391.1	3,391.1	

	FY2014 Governor	Released December 14th, 2012
<u>12/14/12 11:28 AM</u>	Department of Revenue	Page 7

	Unrestricted	Designated	Other Funds	Federal	shown in thousand Total Funds
FY2013 Management Plan	Gen (UGF)	Gen (DGF)		Funds	<u></u>
T 12010 Management Flan	14,752.1	742.8	748.3	0.0	16,243.
Adjustments which will					
continue current level of service:					
-FY2014 Salary and Health	5.3	0.0			
Insurance Increases	5.5	0.0	0.0	0.0	5.3
Proposed budget					
increases:					
Executive Director Film	148.0	0.0	0.0	0.0	148.0
Office -Master and Oil and Gas					
Revenue Auditors	372.0	0.0	0.0	0.0	372.0
FY2014 Governor	15,277.4	742.8	748.3	0.0	

Г

1014 1110 11 00 000	FY2014 Governor	Released December 14th, 2012
12/14/12 11:28 AM	Department of Revenue	Page 8

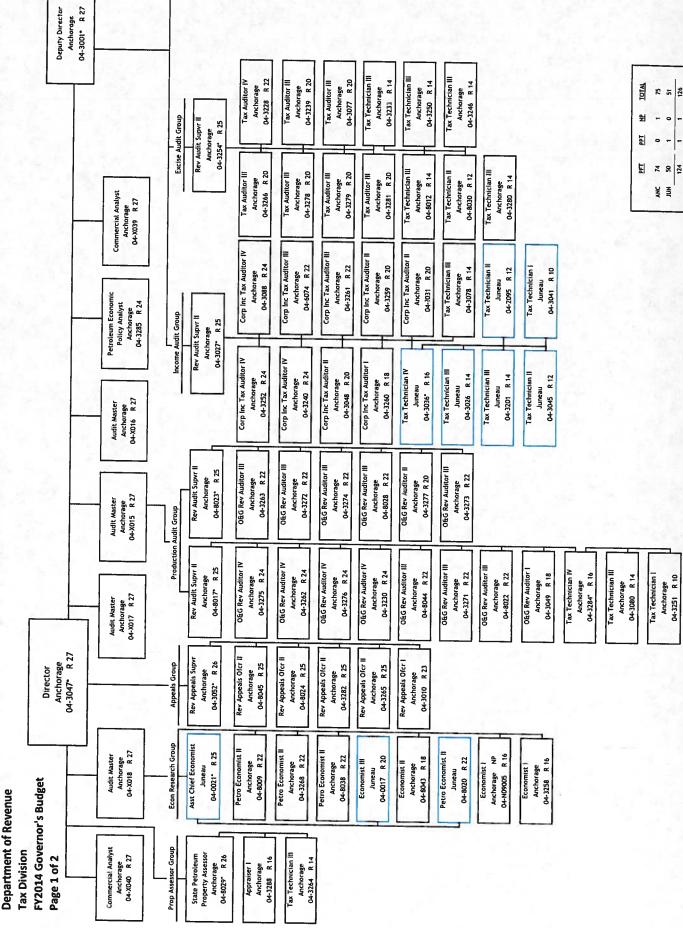
	Per		ivision ces Information	
	Authorized Positions FY2013		Personal Services	Costs
Full-time Part-time Nonpermanent	Management Plan 123 1 2	FY2014 Governor 128 1 1	Annual Salaries Premium Pay Annual Benefits <i>Less 5.97% Vacancy Factor</i> Lump Sum Premium Pay	9,873,788 ( 5,490,457 (917,132
Totais	126	130	Total Personal Services	10,20 <b>14,457,31</b> :

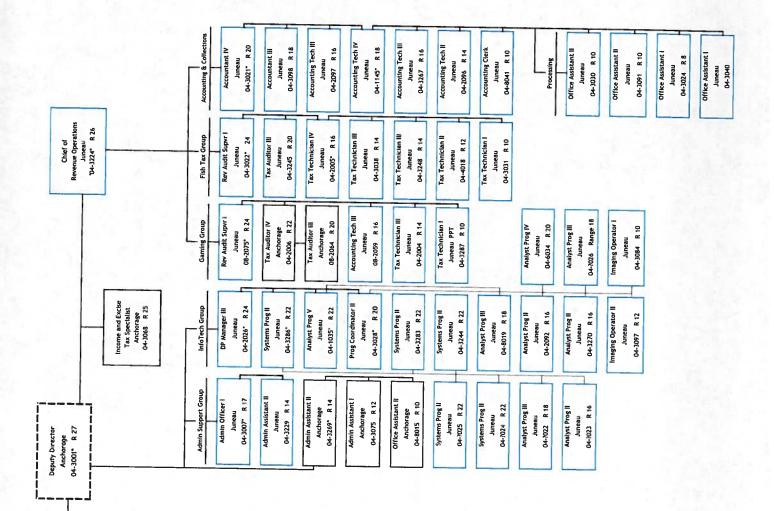
Ľ

Job Class Title	Anchorage	Fairbanks	Juneau	Others	Tota
Accountant III	0	0	1	0	
Accountant IV	0	Ő	1	0	•
Accounting Clerk	0	0	1	0	
Accounting Tech II	0	0	1	0	
Accounting Tech III	0	0	3	0	
Accounting Technician IV	0	0	1	0	
Administrative Assistant I	1	Ő	0	0	
Administrative Assistant II	2	õ	1	0	
Administrative Officer I	ō	0	1	0	
Analyst/Programmer II	Ő	0	3	-	
Analyst/Programmer III	Ő	0	3	0	
Analyst/Programmer IV	0	0		0	
Analyst/Programmer V	0	0	1	0	
Appraiser I	1		1	0	1
Asst Chf, Revenue Econ Research	0	0	0	0	
Audit Master	5	0	1	0	
Chief of Revenue Operations		0	0	0	:
Commercial Analyst	0	0	1	0	
Corporate Income Tax Audit I	2	0	0	0	2
Corporate Income Tax Audit I	1	0	0	0	
Corporate Income Tax Audit III	3	0	0	0	3
Corporate Income Tax Audit III	2	0	0	0	2
Data Processing Mgr III	3	0	0	0	3
Deputy Director Toy Division	0	0	1	0	1
Deputy Director, Tax Division	- 1	0	0	0	1
Dev Spec II, Option A	1	0	0	0	1
Director, Tax Division	1	0	0	0	1
	2	0	0	0	2
conomist II	1	0	0	Õ	1
conomist III	0	0	1	õ	1
Exec Director, Film Office	0	0	1	õ	1
ncome & Excise Tax Specialist	1	0	ò	õ	1
Aicrofilm/Imaging Oper I	0	0	1	Ő	1
licrofilm/Imaging Oper II	0	õ	1	0	1
Office Assistant I	0	ŏ	2	0	2
Office Assistant II	1	Ő	2	0	
Dil & Gas Revenue Auditor I	1	õ	0	0	3
Dil & Gas Revenue Auditor II	2	ŏ	0 0	0	1 2

Job Class Title	Anchorage	Fairbanks	Juneau	Others	Total
Oil & Gas Revenue Auditor III	8	0	0	0	8
Oil & Gas Revenue Auditor IV	4	0	0	0	4
Petroleum Econ Policy Analyst	1	0	0	0	1
Petroleum Economist II	3	0	1	õ	4
Program Coordinator II	0	0	1	Õ	1
Revenue Appeals Officer I	1	0	0	0	i
Revenue Appeals Officer II	4	0	Ō	0	4
Revenue Appeals Supervisor	1	0	ō	Ő	1
Revenue Audit Supvr I	0	0	2	Ő	2
Revenue Audit Supvr II	4	0	ō	ō	4
State Petro Prop Assess	1	0	Ō	0	1
Systems Programmer II	0	0	5	õ	5
Tax Auditor III	7	Ō	1	õ	8
Tax Auditor IV	2	0	Ó	0	2
Tax Technician I	1	Õ	3	õ	4
Tax Technician II	1	0	3	õ	4
Tax Technician III	8	0	5	õ	13
Tax Technician IV	1	Ō	2	õ	3
Totals	78	0	52	0	130

	FY2014 Governor	Released December 14th, 2012
<u>12/14/12 11:28 AM</u>	Department of Revenue	Page 10





Department of Revenue Tax Division FY2014 Governor's Budget Page 2 of 2