





# Alaska Economic Contributions

#### Construction 1 – 5 years


• \$400M (annually)

#### **Production 25 years**

• \$1.14B - \$1.43B (annually)

## Potential Subsequent Development

• \$2.14B - \$2.36B (annually)





## Potential Revenue State of Alaska

State Taxes:

\$115m-151m

25-year cumulative:

\$2,875m-\$3,775m

State Royalty:

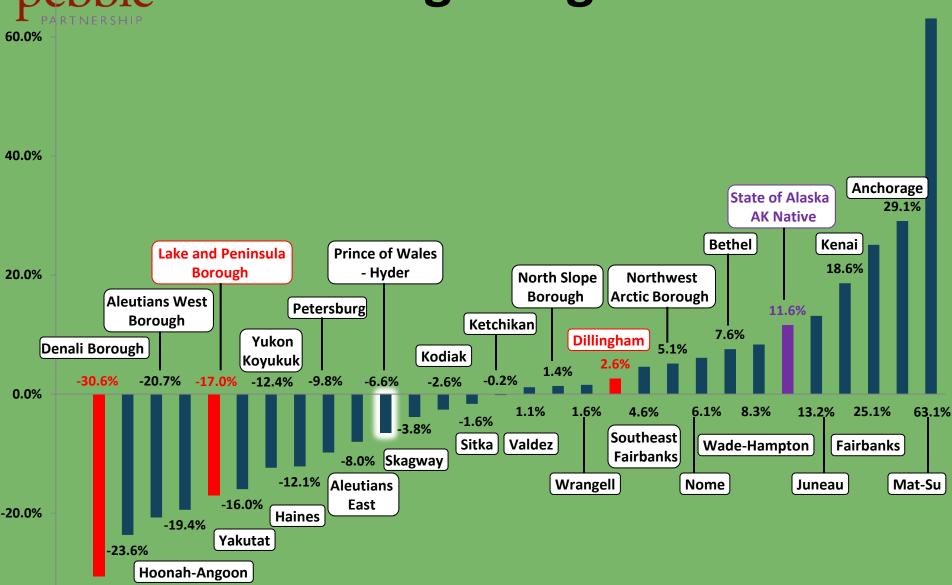
\$21m-\$29m

25-year cumulative:

\$525m-\$725m



#### **Migrating Communities**



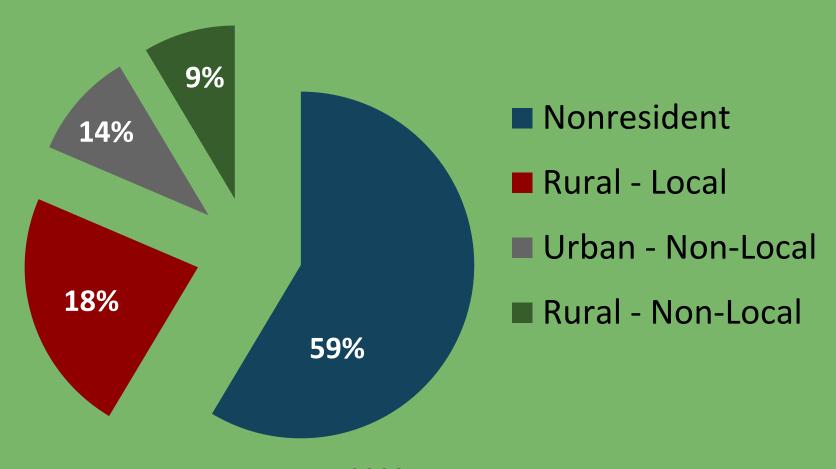


"We just need to be able to have some sort of economy in the villages because we have all these young men falling through the cracks."

Mary Jane Nielsen
President and CEO of the Alaska Peninsula Corp.



### ble Bristol Bay Fisheries – Drift Net

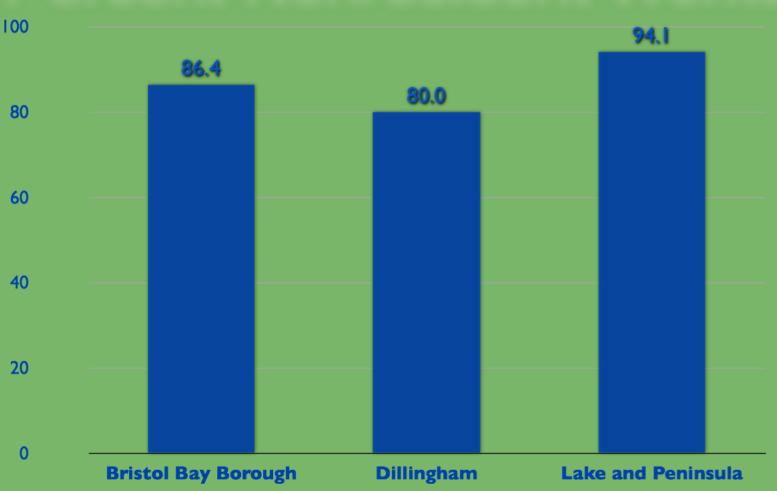


#### 2009

- 1,610 registered drift net permits
  - 59% non-Alaskans



# Seafood Processing Workforce Percent Nonresident Workers







#### **Stakeholder Visions**

"...subsistence way of life with jobs for our community."

Elder Daniel Roehl Kokhonak

"....jobs for our children and grandchildren."

Elder Ruth Monsen Naknek

"...help our young people with training, education and better jobs."

Elder Myrtle Anelon Iliamna



# A Single Job Can Change A Life. A Thousand Jobs Can Change A Future.

