

# Division of Air Quality

House Finance Sub-Committee Overview Alice Edwards, Director February 14, 2013

## Air Quality's Mission

Conserve, improve, and protect Alaska's natural resources and environment and control air pollution, in order to enhance the health, safety, and welfare of the people of the state and their overall economic and social well being.







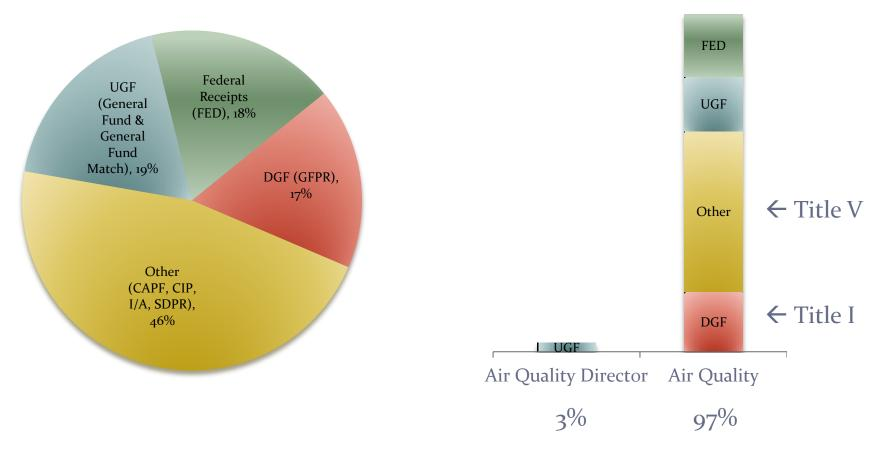


## Responsibilities & Functions

- Air quality is protected.
- Timely issue of air quality permits.
- Conduct air quality assessments and identify air pollution concerns.
- Minimize pollution from stationary sources.



### FY2014 Operating Budget By Fund Source





## FY2014 Budget Detail

#### FY2014 Operating Request: \$10,384.2

<ul> <li>Unrestricted GF</li> </ul>	\$1,910.4
<ul> <li>Designated GF</li> </ul>	\$1,791.6
•Other State Funds	\$4,811.7
<ul> <li>Federal Receipts</li> </ul>	\$1,870.5

Note: The Division of Air Quality resides in the Environmental Health appropriation.

FY2014 Governor's Operating Budget Request (All Funds)

Air Quality \$10,109.8

Air Quality Director \$274.4

February 14, 2013



## Air Quality Director

#### **Responsibilities:**

• Provide overall leadership and management of the air quality programs of the Division. Director:

Alice Edwards

Challenges:

• Declining Federal Funding

3%

## Air Quality Director Budget

2013 Legislature - Operating Budget Allocation Totals - Governor Structure

Numbers and Language

Agency: Department of Environmental Conservation

(Subcommittee Book p. 30-31)

Appropriation: Environmental Health Allocation: Air Quality Director

	,										
	[1]	[2]	[3]	[4]	[5]	[6]		[6] - [1]		] - [4]	[6] - [5]
	12Actual	13 CC	13 Auth	13MgtPln	Adj Base _	Gov _	12Actual 1	to Gov	13MgtPln to	Gov _	Adj Base to Gov
Total	240.6	273.7	273.7	273.7	274.4	274.4	33.8	14.0 %	0.7	0.3 %	0.0
Objects of Expenditure											
Personal Services	204.3	210.7	210.7	210.7	211.4	211.4	7.1	3.5 %	0.7	0.3 %	0.0
Travel	14.2	12.6	12.6	12.6	12.6	12.6	-1.6	-11.3 %	0.0		0.0
Services	18.0	39.8	39.8	39.8	39.8	39.8	21.8	121.1 %	0.0		0.0
Commodities	3.2	10.6	10.6	10.6	10.6	10.6	7.4	231.3 %	0.0		0.0
Capital Outlay	0.9	0.0	0.0	0.0	0.0	0.0	-0.9	-100.0 %	0.0		0.0
Grants, Benefits	0.0	0.0	0.0	0.0	0.0	0.0	0.0		0.0		0.0
Miscellaneous	0.0	0.0	0.0	0.0	0.0	0.0	0.0		0.0		0.0
Funding Sources											
1004 Gen Fund (UGF)	240.6	273.7	273.7	273.7	274.4	274.4	33.8	14.0 %	0.7	0.3 %	0.0
Positions											
Perm Full Time	2	2	2	2	2	2	0		0		0
Perm Part Time	0	0	0	0	0	0	0		0		0
Temporary	0	0	0	0	0	0	0		0		0

## Air Quality Component

#### **Responsibilities:**

- Issue air quality permits to facilities that release potentially harmful pollutants.
- Provide compliance assistance and enforcement (inspections and operating report reviews).
- Provide community assistance to protect air quality.
- Conduct air quality assessments.

#### Challenges:

- Fairbanks Air Quality (PM-2.5)
- Rural Road Dust (PM-10)
- Rapidly Changing Federal Regulations

97%

## About Air Quality

#### • Air Permits Program

- Title I construction and minor permits
- Title V operating permits
- Compliance assurance inspections

#### • Air Non-Point & Mobile Source Program

- Partner with communities to address non-industrial air quality
- Education and outreach
- Community-based pollution control programs and plans

#### • Air Monitoring and Quality Assurance Program

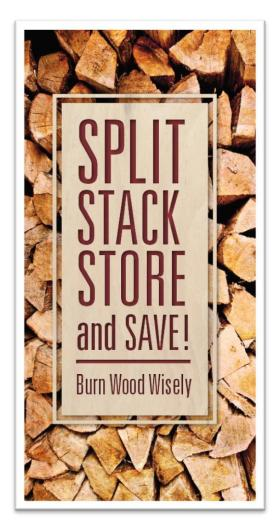
- Air quality monitoring network operation and audits
- Meteorological oversight for open burn approvals
- Air advisories



#### February 14, 2013

## Air Quality Accomplishments

- Implemented a public education campaign in rural Alaska to educate the public about the impact of air quality on health.
- Issued 3 major air construction permits, 37 minor permits, and 6 administrative amendments.
- Reduced the operating permit renewal backlog by 33% since FY2010.
- Expanded the near-real-time monitoring data access available now on the Department's website.

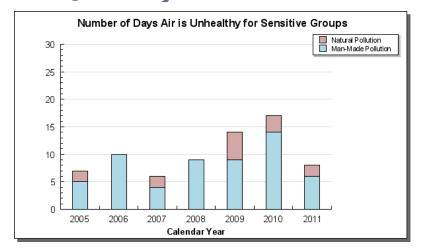


### Air Quality Web Services

- Sign up for air alerts and information
- Air permits, approvals, public notices
- Air quality advisories
- Air quality complaint form
- Emission estimates for industrial units
- Real time air quality monitoring data
- Working to expand and improve services



### Air Quality Performance Measures



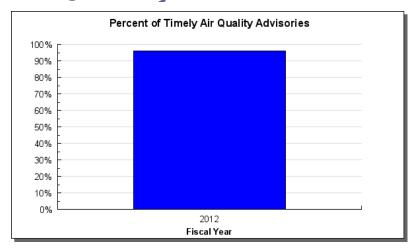


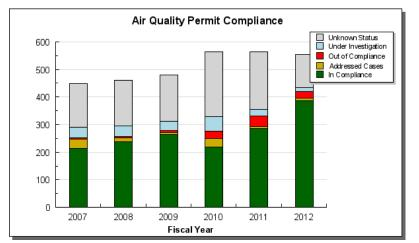
Pollutants of concern are carbon monoxide, fine particulate matter, and coarse particulate matter.

The number of development projects seeking construction permits increased in FY2012.

February 14, 2013

Air Quality Performance Measures





Air quality advisories are posted to the Department's web page and distributed electronically to interested parties.

Sources known to be in compliance with their air permits increased nearly 20% from FY2011 to FY2012.



### Air Quality Budget

2013 Legislature - Operating Budget Allocation Totals - Governor Structure

#### (Subcommittee Book p. 32-33)

#### Numbers and Language

#### Agency: Department of Environmental Conservation

#### Appropriation: Environmental Health Allocation: Air Quality

	[1] 12Actual	[2] 13 CC	[3] 13 Auth	[4] 13MgtPln	[5] Adj Base	[6] Gov	12Actual	[6] - [1] to Gov	[ 13MgtPln_t	6] - [4] co Gov	[ Adj Base t	6] - [5] to <u>Gov</u>
Total	8,334.3	10,182.0	10,209.8	10,209.8	10,209.8	10,109.8	1,775.5	21.3 %	-100.0	-1.0 %	-100.0	-1.0 %
Objects of Expenditure												
Personal Services	5,979.6	6,322.4	6,322.4	6,322.4	6,322.4	6,322.4	342.8	5.7 %	0.0		0.0	
Travel	224.3	249.9	257.7	257.7	257.7	257.7	33.4	14.9 %	0.0		0.0	
Services	1,800.0	3,237.5	3,257.5	3,257.5	3,257.5	3,157.5	1,357.5	75.4 %	-100.0	-3.1 %	-100.0	-3.1 %
Commodities	208.1	217.2	217.2	217.2	217.2	217.2	9.1	4.4 %	0.0		0.0	
Capital Outlay	22.3	55.0	55.0	55.0	55.0	55.0	32.7	146.6 %	0.0		0.0	
Grants, Benefits	100.0	100.0	100.0	100.0	100.0	100.0	0.0		0.0		0.0	
Miscellaneous	0.0	0.0	0.0	0.0	0.0	0.0	0.0		0.0		0.0	
Funding Sources												
1002 Fed Rcpts (Fed)	1,636.3	1,870.5	1,870.5	1,870.5	1,870.5	1,870.5	234.2	14.3 %	0.0		0.0	
1003 G/F Match (UGF)	1,042.2	1,077.9	1,077.9	1,077.9	1,077.9	1,077.9	35.7	3.4 %	0.0		0.0	
1004 Gen Fund (UGF)	539.2	530.3	558.1	558.1	558.1	558.1	18.9	3.5 %	0.0		0.0	
1005 GF/Prgm (DGF)	1,322.7	1,791.6	1,791.6	1,791.6	1,791.6	1,791.6	468.9	35.5 %	0.0		0.0	
1007 I/A Rcpts (Other)	61.7	166.0	166.0	166.0	166.0	166.0	104.3	169.0 %	0.0		0.0	
1061 CIP Rcpts (Other)	418.6	146.9	146.9	146.9	146.9	146.9	-271.7	-64.9 %	0.0		0.0	
1093 Clean Air (Other)	3,252.4	4,450.5	4,450.5	4,450.5	4,450.5	4,450.5	1,198.1	36.8 %	0.0		0.0	
1108 Stat Desig (Other)	61.2	148.3	148.3	148.3	148.3	48.3	-12.9	-21.1 %	-100.0	-67.4 %	-100.0	-67.4 %
Positions												
Perm Full Time	61	61	61	63	63	63	2	3.3 %	0		0	
Perm Part Time	0	0	0	0	0	0	0		0		0	
Temporary	3	3	3	1	1	1	-2	-66.7 %	0		0	
						a .	<u> </u>					

February 14, 2013



## Air Quality Budget

(Subcommittee Book p. 32-33)

#### Budget Changes:

#### •Anchorage Vehicle Inspection Program

#### -\$100.0 SDPR

•Due to the March 2012 suspension of the vehicle inspection and maintenance program (I/M) program in Anchorage, statutory designated program receipt authority is no longer needed for this program.

## **Division 10-Year Plan Highlights**

- Operating Budget
  - Modeling and analysis of air quality associated with large mining operations.
  - Permitting and compliance activities associated with AGIA starting in FY2016.
  - Assist rural communities with air pollution from dust, landfill burning, and wood smoke.

(Care	IRONMENTAL CO	GERVATI	
	TE OF ALASKA		

## Questions?

