

Energy-Efficiency Programs

Progress Update for Alaska Legislature 2.2.2009





Home Energy Rebate

Overview

- \$200 million for weatherization (income-based, no-cost program)
- \$100 million for rebates
 (for those NOT qualifying for weatherization program: rebates for eligible improvements ratings required)
- \$60 million additional for rebates 9/2008 (to carry program into 2009 calendar year)
- Large training component for both programs



Allocations

Anchorage Region Southcentral Region Fairbanks Region Interior Region Juneau Region Southeast Region Northern Region Western Region Southwest Region

Rebate

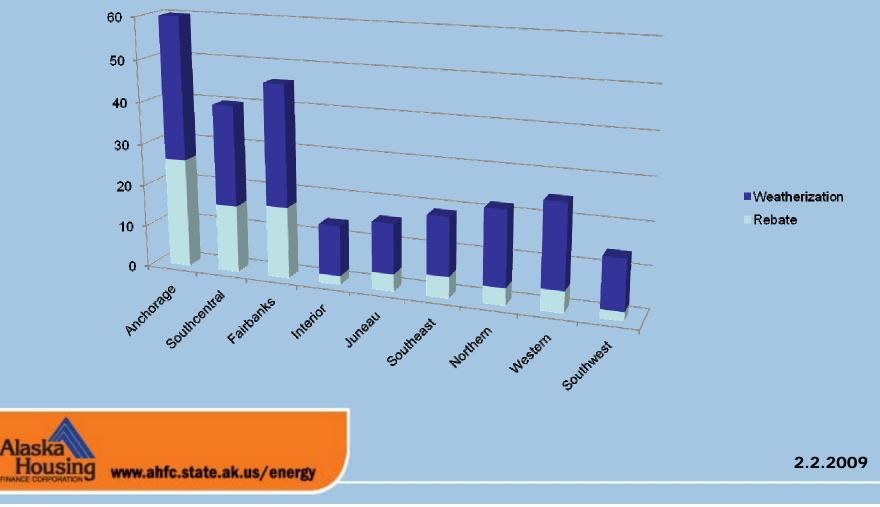
\$26 million
\$16 million
\$17 million
\$2 million
\$4 million
\$5 million
\$4 million
\$5 million
\$2 million

Weatherization

- \$34 million
- \$24 million
- \$29 million
- \$12 million
- \$12 million
- \$14 million
- \$18 million
- \$20 million
- \$12 million



Rebate & Weatherization Allocations \$300 million



Program Start-Up

- April 2008: Programs approved
 - AHFC operates under emergency regulations
 - Training & personnel ramp-up started
- May 2008: Programs launched
- July 2008: Public hearing & final regulations adopted
- Summer 2008: Continued ramp-up & training

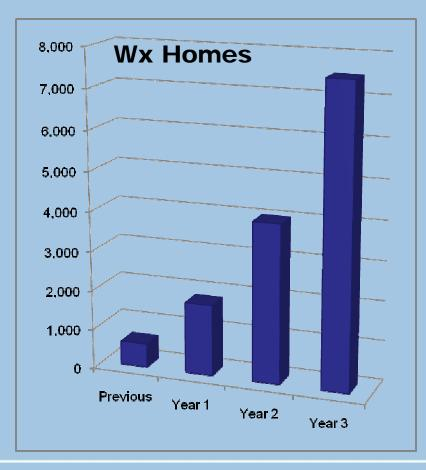




Progress Report

- Previous program weatherized 600 homes.
- This year that number will triple to 1800.
- Year 2: 4000
- Year 3: 7500

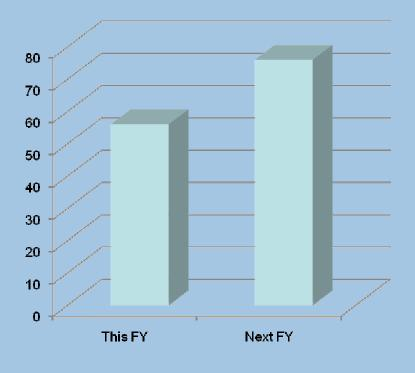




Progress Report

- \$30 million currently on the street.
- **\$59.9 million** projected for next fiscal year.
- Communities and surrounding areas served: 56 this year and 76 next year.
- Statewide weatherization providers & housing authorities continue ramping up.







Program Snapshot Weatherization homes this fiscal year

Current Status of Wx Homes



Homes	Status
700	Completed
500	Near Completion
600	Assessment/Early Construction



Statewide Weatherization Providers

- Alaska Community
 Development Corporation
- Interior Weatherization
- Municipality of Anchorage
- Rural Community Action
 Program
- RuralCap-Juneau
- Tanana Chiefs Conference





Weatherization

Alaska Housing Authorities Weatherization





- Aleutian Housing Authority
- AVCP Regional Housing Authority
- Baranof Island Housing Authority
- Bering Straits Regional Housing Authority
- Bristol Bay Housing Authority
- Cook Inlet Housing Authority
- Copper River Basin Reg. Housing
- Interior Regional Housing Authority
- Kodiak Island Housing Authority
- North Pacific Rim Housing Authority
- Northwest Inupiat Housing Authority
- Tagiugmiullu Nunamiullu (TNHA) through North Slope Borough
- Tlingit-Haida Regional Housing Authority
- Ketchikan Indian Community
- Metlakatla Housing Authority

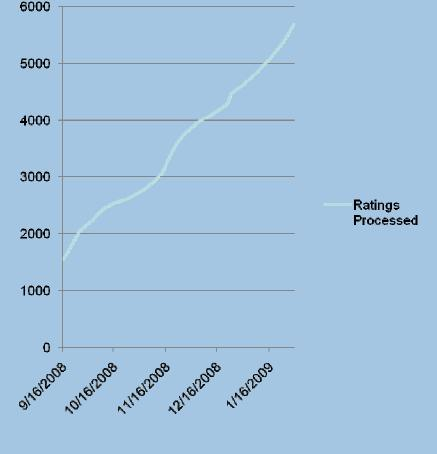
Normal Home Energy Rebate PROGRAM



Home Energy Rebate

Ratings Processed

- *Estimate: Over* 8000 ratings performed by raters
- 5681 ratings processed
- Approximately **\$53.8 million** committed
- 100-150 applications received per day
- Over 200 inquiries per day
- **329** Post-Improvement rebates paid average: **\$5907**
- 162 New 5 Star Plus rebates paid totaling \$1.2 million





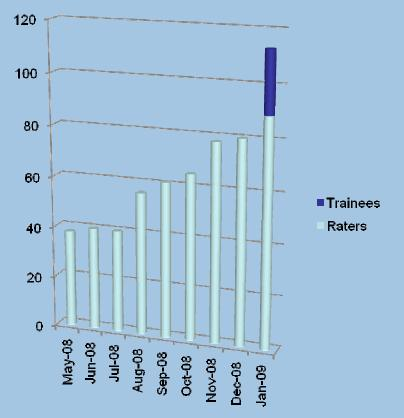
www.ahfc.state.ak.us/energy

1/30/2009

Normal Home Energy Rebate PROGRAM

Rater Availability

- Raters
 - 38 at program start
 - 89 at present
 - 24 in training status
- Roving rater program
- Centralized sign-up list
 - <u>www.akrebate.com</u> or call 1-877-AK-REBATE
 - Ability to check place on waiting list



1/26/2009

Home Energy Rebate

Wait List

Statewide: 8380



Alaska

www.ahfc.state.ak.us/energy

Sample Communities

Anchorage-5882 Kodiak-181 Juneau-96 Fairbanks-40 Bethel-3 Dillingham-4

Total Dispatched: 6441

1/30/2009

Normal Home Energy Rebate

Program Snapshot

Rebates vs. Amount Spent by Sampled Homeowners

AHFC Rebate Amount

\$1,782,664 divided by 300 rebates = **\$5942** average rebate Homeowner Paid Costs

\$2,841,226
divided by 300
=\$9,470 average spent
-\$5942 average rebate
=\$3528 homeowner investment



Home Energy Rebate

Program Snapshot

Energy & CO2 Impacts from Sampled Homes

HOMES	Before	After	Total	Per Home
Energy Cost	\$1,211,080	\$941,242	\$269,837	\$1355/year
CO2 lbs/year	9,627,880	7,194,342	2,433,538	12,228 lbs/yr
Rating Stars	2.8	4.1		1.21 increase

Total energy saved in BTUs = 17.2 billion

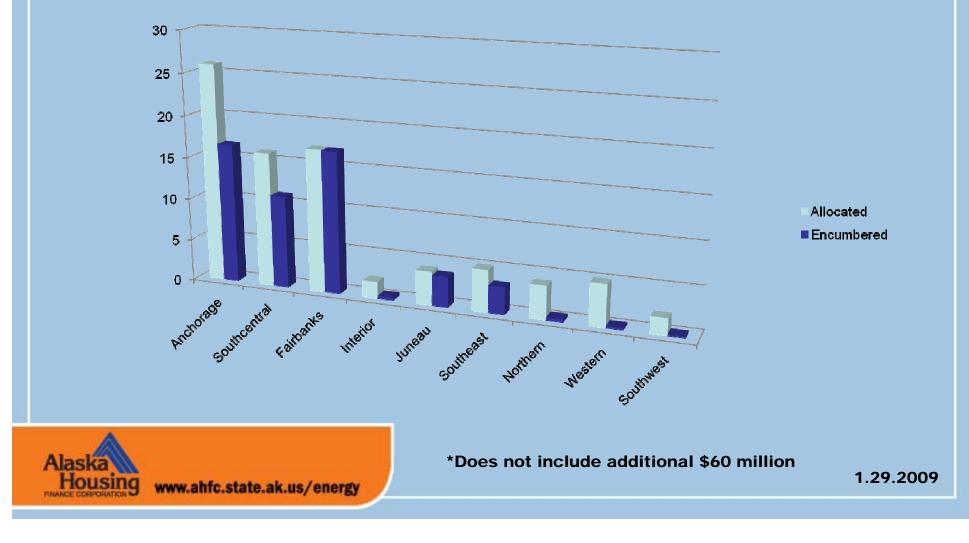


www.ahfc.state.ak.us/energy

1.26.2009

Normal Home Energy Rebate

Original Allocation* vs Encumbrances by Region (millions \$)



Home Energy Rebate

Anchorage Region Southcentral Region Fairbanks Region Interior Region Juneau Region Southeast Region Northern Region Western Region Southwest Region

Allocated

\$26 million
\$16 million
\$17 million
\$2 million
\$4 million
\$5 million
\$4 million
\$5 million
\$2 million

Encumbered

- \$16.6 million
- \$11 million
- \$16.9 million
- \$0.36 million
- \$3.6 million
- \$3.2 million
- \$0.36 million
- \$0.25 million
- \$0.19 million

Allocations do not include additional \$60 million



www.ahfc.state.ak.us/energy

1.29.2009

Training



Weatherization PROGRAM



www.ahfc.state.ak.us/energy

Home Energy Rebate

Training

Classes for:

- Weatherization Service Providers
- Housing Authorities
- Energy Raters
- Contractors
- General Public





Training Progress Report

April-December 2008

Professional Classes: 121 Professional Students: 2615 Consumer Classes: 13 Consumer Students: 464

TOTAL Classes: 134 TOTAL Students: 3079

Training provided in 14 regional communities



- Anchorage
- Barrow
- Bethel
- Cordova
- Fairbanks
- Juneau
- Hydaburg
- Ketchikan
- King Salmon
- Kodiak
- Kotzebue
- Nome
- Palmer/Wasilla
- Seward



Training Partners

- Alaska Building Science Network
- Alaska Works
- Alaska Craftsman Home Program
- Northern Building Science Group
- UAF Cooperative Extension
- UAS Building Science Program
- Wisdom & Associates
- Cold Climate Housing Research Center
- Opportunity Council
- Building Performance Institute



Weatherization PROGRAM Home Energy Rebate PROGRAM



Energy-Efficiency Programs





Home Energy Rebate