Senate Finance Subcommittee

Environmental Conservation Overview

Christina Carpenter, Acting Commissioner Megan Kohler, Administrative Services Director February 25, 2025



DEC's Mission

Conserving, improving, and protecting Alaska's natural resources and environment to enhance the health, safety, and economic and social well-being of Alaskans.

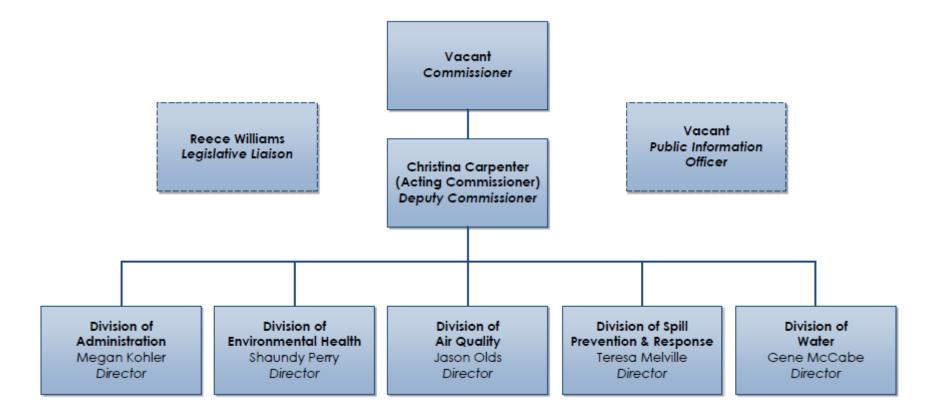








DEC's Leadership





Air Quality

- Permit industrial air emissions.
- Monitor & assess air quality
- Address small & mobile air pollution sources
- Conduct inspections & ensure compliance

Environmental Health

- Ensure safe food & drinking water
- Oversee landfills & pesticide applicators
- Provide animal care & importation standards
- Conduct analytical testing
- Conduct inspections & ensure compliance

Water

- Permit water discharges
- Oversee water quality standards, assessment & restoration
- Provide technical assistance
- Finance sanitation improvements
- Conduct inspections & determine compliance

Spill Prevention & Response

- Respond to spills
- Require spill prevention & response plans
- Evaluate response drills
- Manage cleanup of contamination
- Conduct inspections & ensure compliance



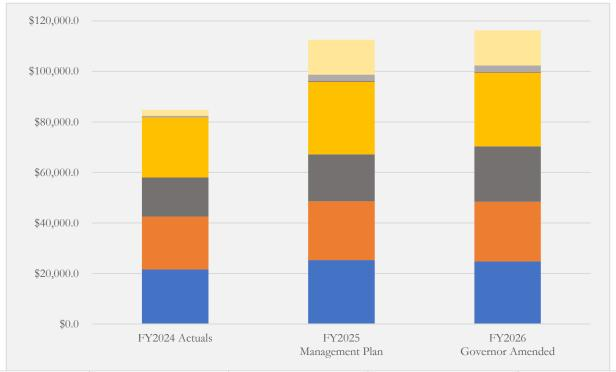
FY2026 Governor Budget Changes

(\$ in thousands)

Line	Division	Change Record Title	Fund Source	Amount
1	Administration	Add Authority to Adhere to Alaska Statute 37.07.020(e)	Inter-Agency Receipts (1007)	\$3,000.0
2	Facilities Operations and Maintenance State Owned	Maintain Environmental Health Lab Operations	Unrestricted General Funds (1004)	\$45.0
3	Water Align Receipt Authority Receipts (1005), Statutory Designate Program Receipts (1108), AK LNG Inte		Statutory Designated	\$0.0
4	Environmental Health	Increased Cost for Shellfish Testing Supplies	Unrestricted General Funds (1004)	\$40.0
5	Water	Clean Water Act Section 404 Dredge and Fill Permitting Program	Unrestricted General Funds (1004)	\$1,450.1



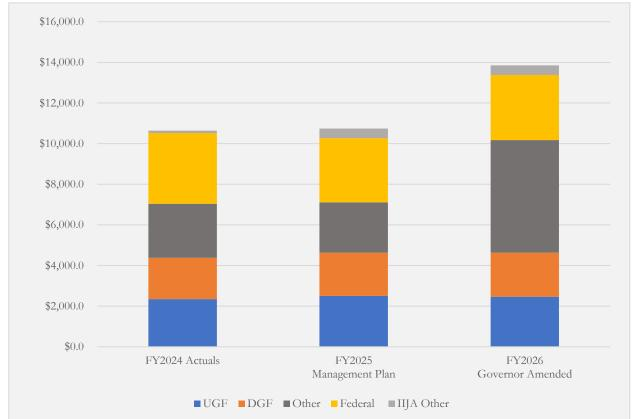
Department Overview (in thousands)



	FY2024 Actuals	FY2025 Management Plan	FY2026 Governor Amended	Difference FY2025 and FY2026	% Difference FY2025 and FY2026
UGF	\$21,579.8	\$25,323.6	\$24,707.9	(\$615.7)	-2.4%
DGF	\$20,921.0	\$23,240.1	\$23,672.1	\$432.0	1.9%
IIJA DGF	\$31.5	\$250.0	\$250.0	\$0.0	0.0%
Other	\$15,466.3	\$18,643.1	\$21,972.1	\$3,329.0	17.9%
IIJA Other	\$661.6	\$2,668.8	\$2,668.8	\$0.0	17.9% 0.0% 1.8%
Federal	\$23,796.5	\$28,574.6	\$29,084.4	\$509.8	1.8%
IIJA FED	\$2,314.6	\$13,828.6	\$13,828.6	\$0.0	0.0%
Total	\$84,771.3	\$112,528.8	\$116,183.9	\$3,655.1	3.2%



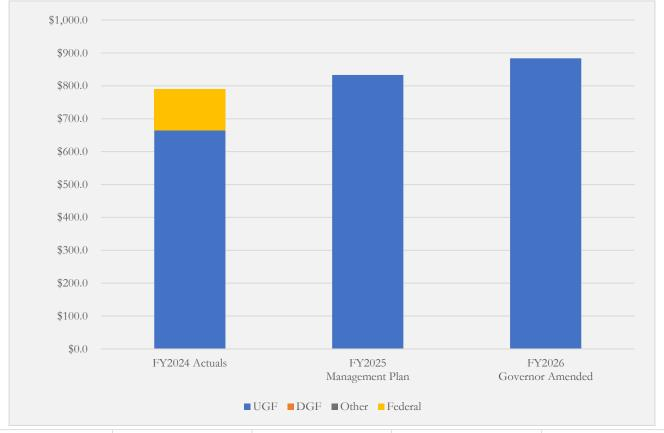
Division of Administration (in thousands)



	FY2024 Actuals	FY2025 Management Plan	FY2026 Governor Amended	Difference FY2025 and FY2026	% Difference FY2025 and FY2026
UGF	\$2,346.0	\$2,505.2	\$2,461.4	(\$43.8)	-1.7%
DGF	\$2,029.4	\$2,127.9	\$2,167.0	\$39.1	1.8%
Other	\$2,667.3	\$2,479.6	\$5,544.6	\$3,065.0	123.6%
IIJA Other	\$119.9	\$471.7	\$471.7	\$0.0	0.0%
Federal	\$3,479.5	\$3,161.4	\$3,209.9	\$48.5	1.5%
Total	\$10,642.1	\$10,745.8	\$13,854.6	\$3,108.8	28.9%

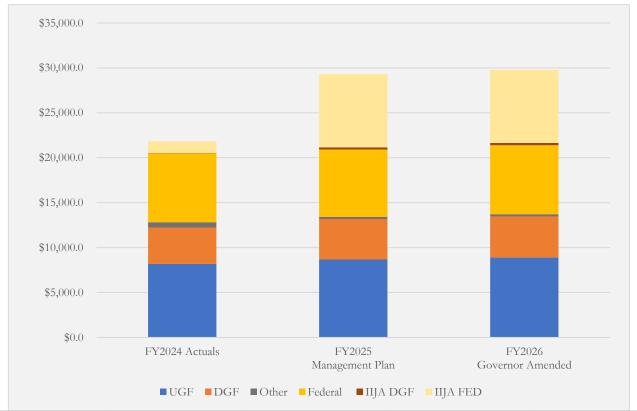
DEC FY2026 Operating Budget:Facilities Operations and Maintenance State Owned

(in thousands)



	FY2024 Actuals	FY2025 Management Plan	FY2026 Governor Amended	Difference FY2025 and FY2026	% Difference FY2025 and FY2026
UGF	\$665.0	\$833.2	\$883.8	\$50.6	6.1%
DGF	\$0.0	\$0.0	\$0.0	\$0.0	0.0% 0.0%
Other	\$0.0	\$0.0	\$0.0	\$0.0	0.0%
Federal	\$125.0	\$0.0	\$0.0	\$0.0	0.0%
Total	\$790.0	\$833.2	\$883.8	\$50.6	6.1%

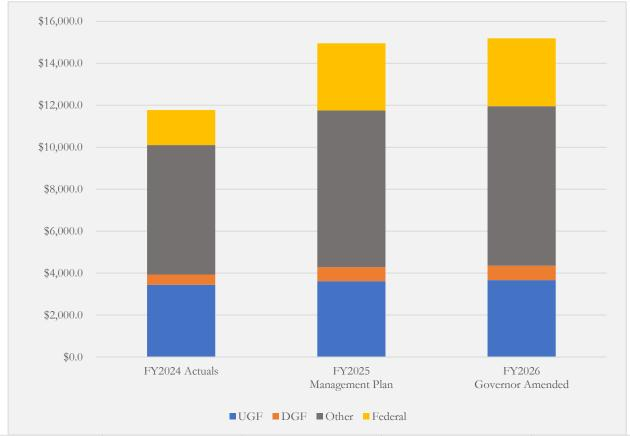
Division of Environmental Health (in thousands)



	FY2024 Actuals	FY2025 Management Plan	FY2026 Governor Amended	Difference FY2025 and FY2026	% Difference FY2025 and FY2026
UGF	\$8,182.5	\$8,681.0	\$8,895.2	\$214.2	2.5%
DGF	\$4,062.9	\$4,494.2	\$4,572.2	\$78.0	1.7%
IIJA DGF	\$31.5	\$250.0	\$250.0	\$0.0	0.0%
Other	\$574.3	\$249.0	\$250.7	\$1.7	0.7% 2.3%
Federal	\$7,683.9	\$7,493.3	\$7,667.4	\$174.1	2.3%
IIJA FED	\$1,288.6	\$8,126.1	\$8,126.1	\$0.0	0.0%
Total	\$21,823.7	\$29,293.6	\$29,761.6	\$468.0	1.6%

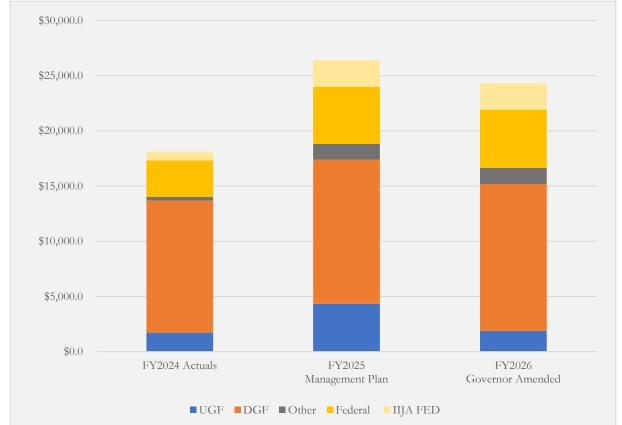


Division of Air Quality (in thousands)



	FY2024 Actuals	FY2025 Management Plan	FY2026 Governor Amended	Difference FY2025 and FY2026	% Difference FY2025 and FY2026
UGF	\$3,442.9	\$3,612.0	\$3,669.3	\$57.3	1.6%
DGF	\$490.4	\$674.2	\$681.4	\$7.2	1.1%
Other	\$6,168.8	\$7,467.0	\$7,604.4	\$137.4	1.1% 1.8%
Federal	\$1,672.9	\$3,201.8	\$3,235.9	\$34.1	1.1%
Total	\$11,775.0	\$14,955.0	\$15,191.0	\$236.0	1.6%

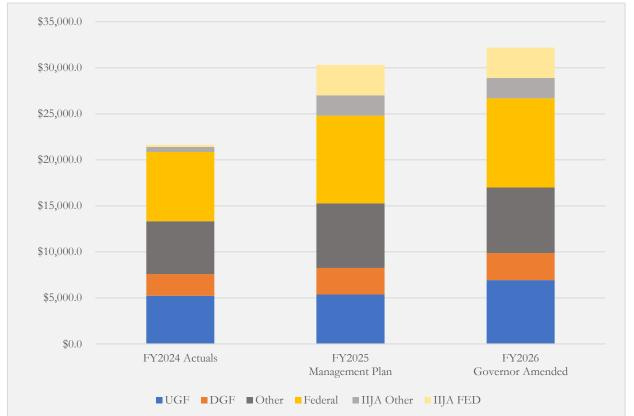
Spill Prevention and Response (in thousands)



	FY2024 Actuals	FY2025 Management Plan	FY2026 Governor Amended	Difference FY2025 and FY2026	% Difference FY2025 and FY2026
UGF	\$1,711.9	\$4,319.8	\$1,870.8	(\$2,449.0)	-56.7%
DGF	\$11,970.9	\$13,065.0	\$13,317.2	\$252.2	1.9%
Other	\$330.7	\$1,426.2	\$1,442.4	\$16.2	1.9% 1.1% 1.9%
Federal	\$3,307.2	\$5,181.8	\$5,279.8	\$98.0	1.9%
IIJA FED	\$801.0	\$2,400.0	\$2,400.0	\$0.0	0.0%
Total	\$18,121.7	\$26,392.8	\$24,310.2	(\$2,082.6)	-7.9%



Division of Water (in thousands)



	FY2024 Actuals	FY2025 Management Plan	FY2026 Governor Amended	Difference FY2025 and FY2026	% Difference FY2025 and FY2026
UGF	\$5,231.5	\$5,372.4	\$6,927.4	\$1,555.0	28.9%
DGF	\$2,367.4	\$2,878.8	\$2,934.3	\$55.5	1.9%
Other	\$5,725.2	\$7,021.3	\$7,130.0	\$108.7	1.5% 0.0%
IIJA Other	\$541.7	\$2,197.1	\$2,197.1	\$0.0	0.0%
Federal	\$7,528.0	\$9,536.3	\$9,691.4	\$155.1	1.6%
IIJA FED	\$225.0	\$3,302.5	\$3,302.5	\$0.0	0.0%
Total	\$21,618.8	\$30,308.4	\$32,182.7	\$1,874.3	6.2%

Questions?



Acting Commissioner

Christina Carpenter 907-465-5066

Dec.Commissioner@alaska.gov

Administrative Services Director

Megan Kohler 907-269-4198

Megan.Kohler@alaska.gov

Legislative Liaison

Reece Williams 907-465-5871

Reece.Williams@alaska.gov

