# SENATE BILL 25

Sponsored by: Sen. Wielechowski



May 2022 House Finance Committee

### SB 25: The Alaska Online Checkbook Act

- Codifies and modernizes Alaska's Online Checkbook website
- \*Requires the state to provide monthly and annual financial information to the public on a user-friendly website.
- Creates a one-stop-shop for information on revenue and expenses.
- Provides detailed information on state expenditures and revenue including date, vendor, agency, and expense type

# Alaskans Deserve Better Transparency

Table ES-1: Top 10 and Bottom 10 States in Providing Online Access to Government Spending Data

Top 10 States

State	Grade	Score	Rank		
Ohio	A+	98	1 (tie)		
West Virginia	A+	98	1 (tie)		
Minnesota	Α	94	3 (tie)		
Wisconsin	Α	94	3 (tie)		
Arizona	Α-	93	5 (tie)		
Connecticut	Α-	93	5 (tie)		
lowa	A-	91	7		
Louisiana	Α-	90	8		
South Carolina	B+	87	9		
Kentucky	В	85	10 (tie)		
Nevada	В	85	10 (tie)		

**Bottom 10 States** 

State	Grade	Score	Rank
Wyoming	F	35	50
Alaska	F	46	49
California	F	47	48
Hawaii	F	48	47
Tennessee	D-	54	46
Rhode Island	D	55	45
Alabama	D	56	44
Georgia	D	57	43
Idaho	D	58	42
Oklahoma	D+	60	41

Source: Following The Money 2019, U.S. PIRG Education Fund

- In 2018 Alaska received a failing grade from the U.S PIRG
   Education Fund for providing online access to government spending data.
- Alaska has no statutory requirements to maintain an online checkbook.

### SB 25: A Win-Win-Win for Alaskans

- Will provide policy makers with user-friendly access to actual unaudited revenue and expenditure data
- Makes state government more accountable by making information readily available to the public.
- Allows vendors to submit more competitive bids by reviewing previous payments.



### SB 25 Improves Transparency and Usability

### **Current Checkbook Online**

- Can be taken down at any time.
- Not searchable online, data must be downloaded as a PDF or Excel file.
- Does not include revenue reports.
- Does not allow year to year spending comparison.
- Does not include spending for the University of Alaska or public corporations.

### Alaska Online Checkbook Act

- Monthly & annual reporting requirements codified in Alaska Statutes.
- Data is searchable online by agency, vendor, year, purpose, amount, and accounting code.
- Includes both revenue & expenditures.
- Allows year to year spending comparisons.
- Includes revenue & expenses of University of Alaska & public corporations.

### Revenues

- Receipts or deposits.
- Proceeds from taxes.
- Agency earnings (sales, services, licenses, permits, etc.).
- Other revenues (Interest, Lease, Gifts, Donations, etc.).

### **Expenditures**

- The names and locations of any persons to whom payment was made.
- The amounts of the expenditures disbursed.
- The type of transaction, by account code, including the purpose of the expenditure.

### **Employees and Contractors**

- The number of full-time, part-time, and temporary employees by agency.
- The number of independent contractors by agency.
- Total general fund payroll by agency.

### Account Balances and Debt

- Statutory Budget Reserve (SBR).
- Constitutional Budget Reserve (CBR).
- Permanent Fund Earnings Reserve Account (ERA).
- Total long-term debt by agency.

### The Current Checkbook Website is Outdated

### **Current Checkbook Online**

Administration / Finance / Financial Reports / Checkbook Online / Reports

#### FINANCIAL REPORTS

#### **Checkbook Online**

#### **Summary and Detail Reports of Expenditures**

NOTE: The State of Alaska implemented a new financial and procurement system, IRIS, on July 1, 2015. Starting with Fiscal Year 2016, Checkbook Online reports will look different from previous fiscal years due to this change.

Click on a heading from the list below to view reports for that year.

Fiscal Year 2020 (07/01/2019 - 02/29/2020)

Fiscal Year 2019 (07/01/2018 - 06/30/2019)

Fiscal Year 2018 (07/01/2017 - 06/30/2018)

Fiscal Year 2017 (07/01/2016 - 06/30/2017)

Fiscal Year 2016 (07/01/2015 - 08/31/2016)

Fiscal Year 2015 (07/01/2014 - 08/31/2015)

Fiscal Year 2014 (07/01/2013 - 08/31/2014)

Fiscal Year 2013 (07/01/2012 - 08/31/2013)

Fiscal Year 2012 (07/01/2011 - 08/31/2012)

Fiscal Year 2011 (07/01/2010 - 08/31/2011)

Fiscal Year 2010 (07/01/2009 - 08/31/2010)

Fiscal Year 2009 (07/01/2008 - 08/31/2009)

Fiscal Year 2008 (07/01/2007 - 08/31/2008)

#### DOF REPORTS & LINKS

AVAILABLE BALANCE IN THE CONSTITUTIONAL BUDGET RESERVE

CHECKBOOK ONLINE

COMPENSATION & TRAVEL REPORT OF EXECUTIVE POSITIONS

COMPREHENSIVE ANNUAL FINANCIAL REPORT (CAFR)

PAYMENT DETAIL REPORTS

STATEWIDE COST ALLOCATION PLAN

STATE TRANSPARENCY REPORTS OVERVIEW

**HELPFUL LINKS** 

COMMENTS & SUGGESTIONS

AGENCY CONTACTS

- Download Information By Fiscal Year Only.
- Must Download ALL Information.
- Difficult to search.

#### Fiscal Year 2020 (07/01/2019 - 02/29/2020)

Full Report - PDF / MS Excel

#### **Detail Reports**

- Detail by Accounting Object PDF / MS Excel / CSV
- Detail by Organization PDF / MS Excel / CSV
- Detail by Vendor PDF / MS Excel / CSV

#### **Summary Reports**

- Summary by Accounting Object PDF / MS Excel / CSV
- · Summary by Organization PDF / MS Excel / CSV
- Summary by Vendor PDF / MS Excel / CSV

C!---| V---- 2040 (07/04/2040 - 06/20/2040)

# Current Website Requires Downloading Spreadsheet

	2000									
В3		▼ ; × ✓ f <sub>x</sub>	Office of the Go	vernor						
	Α	В	С	D	Е	F	G	Н	1 1 1	J
				ACCT						
			ACCT	CATEGORY				VENDOR	ISSUE	
1	DEPT -	DEPT NAME	▼ CATEGO ▼	DESCRIPTION	ACCT CODE	ACCT CODE DESCRIPTION	✓ VENDOR NAME	▼ STATE	DATE	AMOUNT
280	01	Office of the Governor	3000	Services	3046	Advertising	ABBY LAFORCE	AK	05/27/16	2,867.99
281	01	Office of the Governor	3000	Services	3046	Advertising	ABBY LAFORCE	AK	06/03/16	1,368.45
282	01	Office of the Governor	3000	Services	3046	Advertising	ANCHORAGE DAILY NEWS	AK	09/29/15	1,460.00
283	01	Office of the Governor	3000	Services	3046	Advertising	ANCHORAGE DAILY NEWS	AK	12/31/15	1,073.92
284	01	Office of the Governor	3000	Services	3046	Advertising	ANCHORAGE DAILY NEWS	AK	01/22/16	695.00
285	01	Office of the Governor	3000	Services	3046	Advertising	ANCHORAGE DAILY NEWS	AK	04/27/16	1,378.38
286	01	Office of the Governor	3000	Services	3046	Advertising	ANCHORAGE DAILY NEWS	AK	06/07/16	353.64
287	01	Office of the Governor	3000	Services	3046	Advertising	ARCTIC PROMOTIONS INC	AK	05/04/16	3,700.00
288	01	Office of the Governor	3000	Services	3046	Advertising	FAIRBANKS DAILY NEWS MINER	AK	10/28/15	1,111.50
289	01	Office of the Governor	3000	Services	3046	Advertising	JUNEAU HOSPITALITY	AK	05/27/16	3,600.00
470	01	Office of the Governor	4000	Commodities	4002	Business Supplies	AAA MOVING & STORAGE INC	AK	05/24/16	196.82
471	01	Office of the Governor	4000	Commodities	4002	Business Supplies	AAA MOVING & STORAGE INC	AK	06/20/16	182.50
472	01	Office of the Governor	4000	Commodities	4002	Business Supplies	ARCTIC OFFICE PRODUCTS INC	AK	08/18/15	154.53
473	01	Office of the Governor	4000	Commodities	4002	Business Supplies	ARCTIC OFFICE PRODUCTS INC	AK	08/27/15	38.58
474	01	Office of the Governor	4000	Commodities	4002	Business Supplies	ARCTIC OFFICE PRODUCTS INC	AK	09/08/15	655.43
475	01	Office of the Governor	4000	Commodities	4002	Business Supplies	ARCTIC OFFICE PRODUCTS INC	AK	09/29/15	788.90
476	01	Office of the Governor	4000	Commodities	4002	Business Supplies	ARCTIC OFFICE PRODUCTS INC	AK	10/20/15	96.66
477	01	Office of the Governor	4000	Commodities	4002	Business Supplies	ARCTIC OFFICE PRODUCTS INC	AK	10/28/15	406.64
478	01	Office of the Governor	4000	Commodities	4002	Business Supplies	ARCTIC OFFICE PRODUCTS INC	AK	11/17/15	34.77
479	01	Office of the Governor	4000	Commodities	4002	Business Supplies	ARCTIC OFFICE PRODUCTS INC	AK	11/23/15	620.83
480		Office of the Governor	4000	Commodities	4002	Business Supplies	ARCTIC OFFICE PRODUCTS INC	AK	12/17/15	585.08
481		Office of the Governor	4000	Commodities	4002	Business Supplies	ARCTIC OFFICE PRODUCTS INC	AK	01/13/16	282.11
482	01	Office of the Governor	4000	Commodities	4002	Business Supplies	ARCTIC OFFICE PRODUCTS INC	AK	01/22/16	151.23
483	01	Office of the Governor	4000	Commodities	4002	Business Supplies	ARCTIC OFFICE PRODUCTS INC	AK	02/03/16	960.96
484	01	Office of the Governor	4000	Commodities	4002	Business Supplies	ARCTIC OFFICE PRODUCTS INC	AK	02/12/16	74.91
485	01	Office of the Governor	4000	Commodities	4002	Business Supplies	ARCTIC OFFICE PRODUCTS INC	AK	02/23/16	345.82
486	01	Office of the Governor	4000	Commodities	4002	Business Supplies	ARCTIC OFFICE PRODUCTS INC	AK	03/03/16	601.70
487	01	Office of the Governor	4000	Commodities	4002	Business Supplies	ARCTIC OFFICE PRODUCTS INC	AK	03/10/16	177.65
488	01	Office of the Governor	4000	Commodities	4002	Business Supplies	ARCTIC OFFICE PRODUCTS INC	AK	03/25/16	1,074.72
489	01	Office of the Governor	4000	Commodities	4002	Business Supplies	ARCTIC OFFICE PRODUCTS INC	AK	04/13/16	99.98

- In FY 2016 There Were 78,156 Individual Reports In The "Online Checkbook".
- You Must Use Search Functions
   Within Excel To Find Vendors.
- Cannot Easily Track Spending By Year.

Snapshot of Checkbook Online- http://doa.alaska.gov/

### Example: Ohio

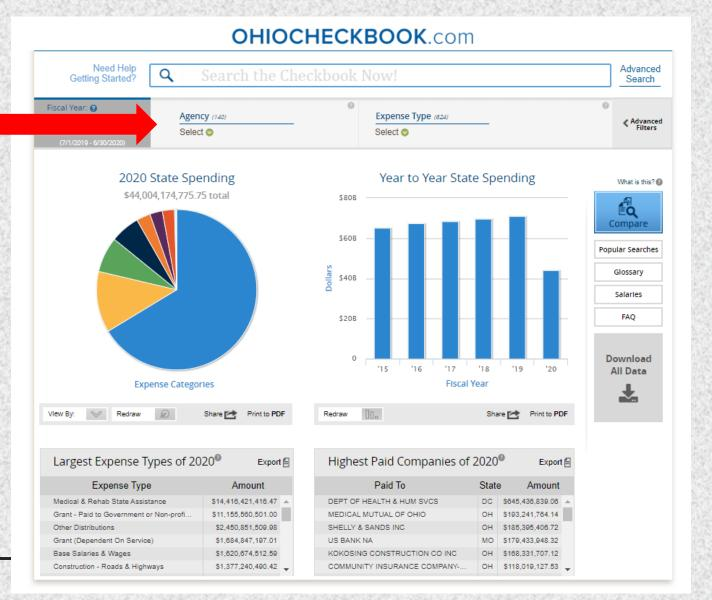




May 2022 House Finance Committee

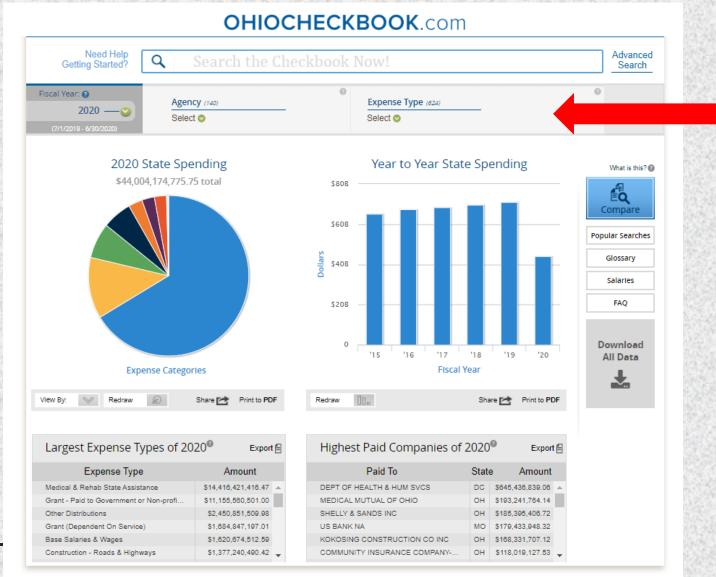
### Example: Ohio

Search By Agency



May 2022 House Finance Committee

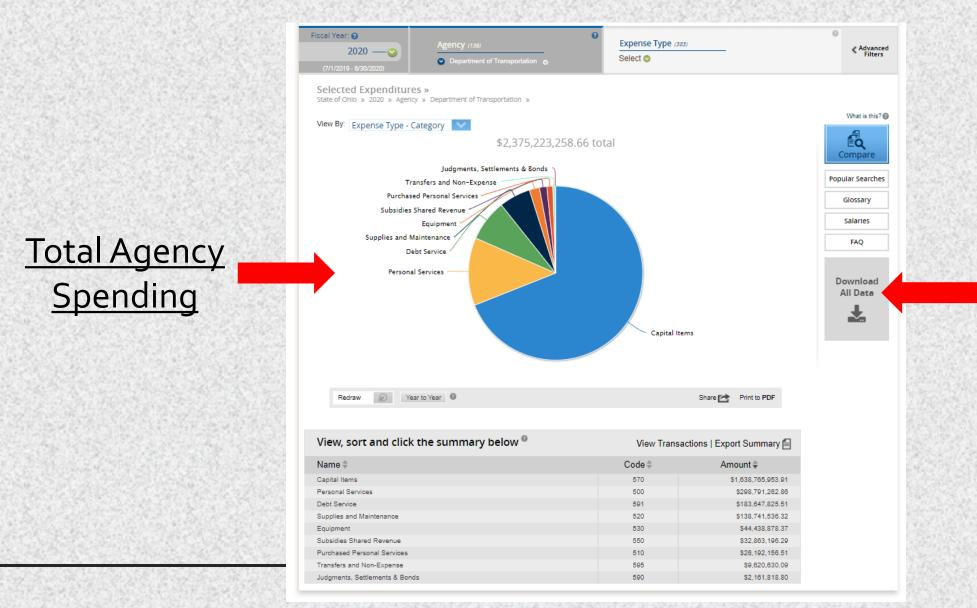
# Example: Ohio



Search By Expense Type

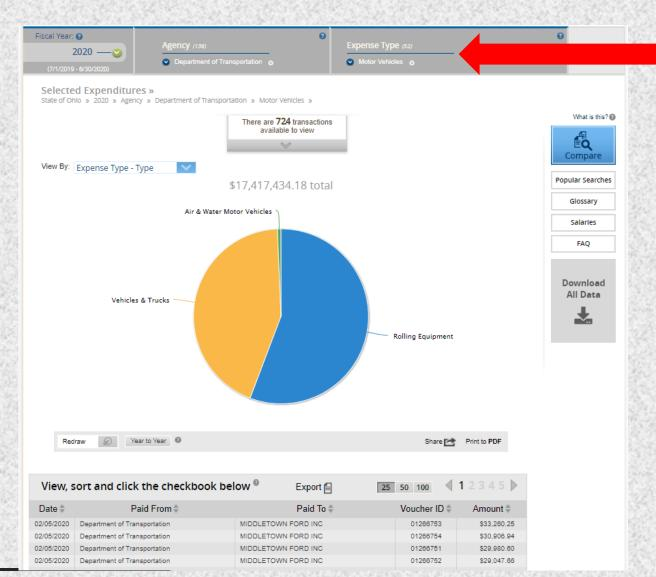
May 2022 House Finance Committee

# Example: Ohio by Department



<u>Download</u> Data

# Example: Ohio by Expense Type

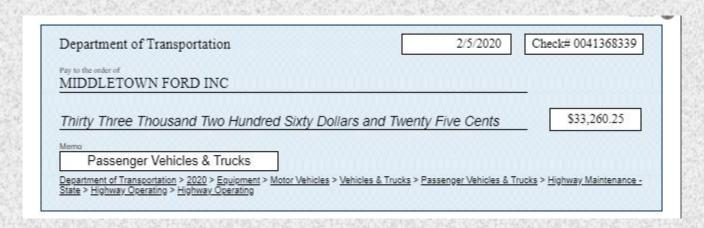


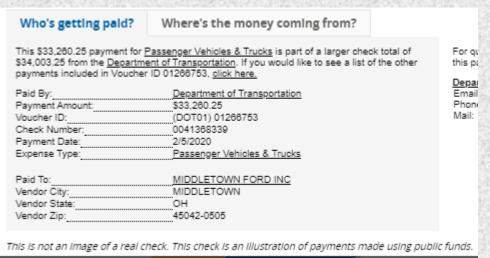
**Expense Type** 

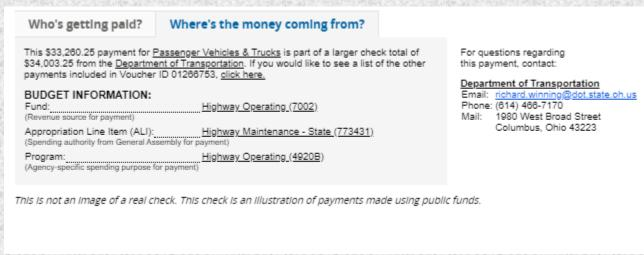
<u>Listed</u> Transactions



# Example: Ohio by Expense Type







### SB 25: Additional Benefits

- Mississippi reported that every information request fulfilled by its transparency website rather than by a state employee saves the state between \$750 and \$1,000 in staff time.
- South Carolina open records requests dropped by two-thirds after the creation
  of its transparency website, reducing staff time and saving an estimated tens of
  thousands of dollars.
- The Texas Comptroller used its transparency website to evaluate spending. By
  monitoring contracts more closely and sourcing services from new vendors when
  the potential for cost-cutting was identified, the state saved more than \$163
  million.

# QUESTIONS?

