APRIL 2021

The Economic Benefits of Alaska's Construction Industry

PREPARED FOR:

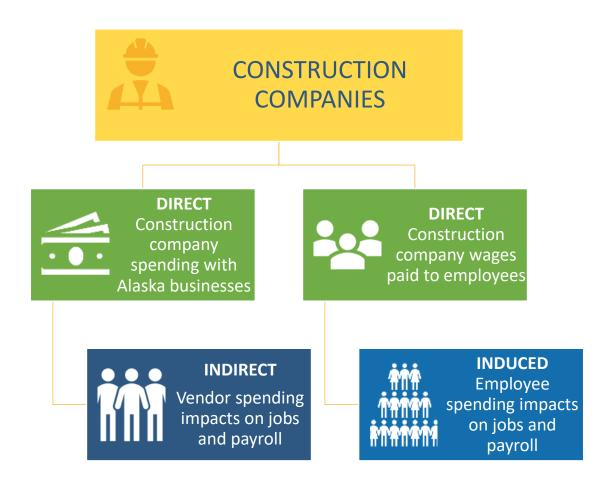








HOW MONEY FLOWS THROUGH OUR ECONOMY



IN 2019, ALASKA'S CONSTRUCTION INDUSTRY...

Employed Alaskans

- Employed 24,000 workers, including wage & salary, and self-employed workers
- 81% Alaska Residents making 86% of Alaska wages
- 1 in 20 Alaska jobs (5%) was in construction

Paid Alaskans

 Paid \$2.3 billion in labor income, or 7% of all earnings in Alaska

Generated Multiplier Effects

- Total impacts of 42,000 jobs and \$3.4 billion in wages
 - 9% of total employment in Alaska
 - 10% of total labor income in Alaska



2,507 CONSTRUCTION INDUSTRY EMPLOYERS

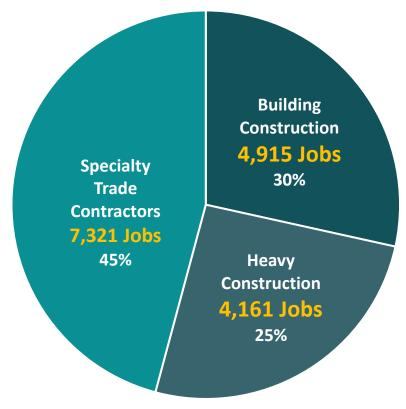
Alaska Construction Industry Employers, Jobs, and Wages, 2019 (By Top 10 Boroughs) **Borough/Census Area Total Number Total Jobs Total Wages** of Employers (Monthly Average) (\$Millions) **Anchorage Municipality** 886 7,660 \$645 Fairbanks North Star Borough 341 2.729 \$237 466 \$179 Matanuska-Susitna Borough 2,495 251 919 \$56 Kenai Peninsula Borough Juneau City and Borough 123 622 \$41 Ketchikan Gateway Borough 280 \$18 Valdez-Cordova Census Area 37 185 \$19 45 184 \$13 Kodiak Island Borough Sitka City and Borough 155 \$12 Haines Borough 16 \$10 All Other Boroughs/Census Areas 238 1,076 \$102 **Total** 2,507 16,396 \$1,332

Source: Alaska Department of Labor and Workforce Development



CONSTRUCTION WAGE AND SALARY JOBS, BY TYPE

Total Wage and Salary Employment: 16,396



Source: Alaska Department of Labor and Workforce Development.



CONSTRUCTION WAGES

Total Wage & Salary Wages: \$1.3 B



Source: Alaska Department of Labor and Workforce Development.

Wage & Salary Wages: \$1.3 B

+ Self-Employed Wages: \$1.0 B

Total Wages: \$2.3 B

Average Annual Construction Worker Wage:

\$81,258

43% above average Alaska wage (\$56,983)



TOTAL ECONOMIC IMPACT

- Statewide construction industry-related jobs represent 9% of all Alaska jobs (42,000 of 453,788)
- Construction industry-related activity accounted for \$3.4B in labor income, 10% of Alaska's total labor income (\$32.7B)

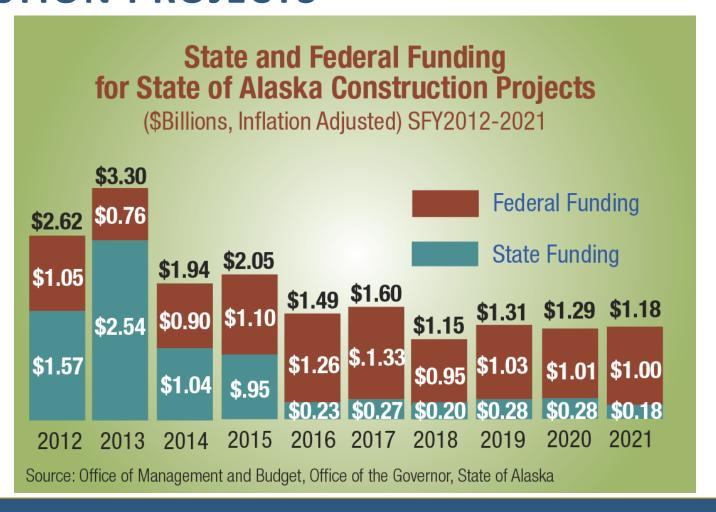
Construction Industry-Related Jobs and Labor Income Impacts in Alaska, 2019

Impacts	Jobs	Labor Income
Direct Indirect & Induced	24,000 18,000	\$2.3 billion \$1.1 billion
Total	42,000	\$3.4 billion

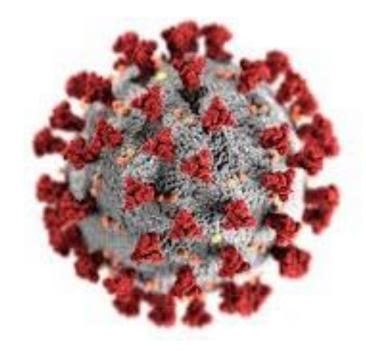
Sources: Direct impacts, U.S. Bureau of Economic Analysis. Indirect and induced impacts, McKinley Research Group estimates



STATE/FEDERAL FUNDING FOR STATE OF ALASKA CONSTRUCTION PROJECTS



COVID-19 IMPACTS



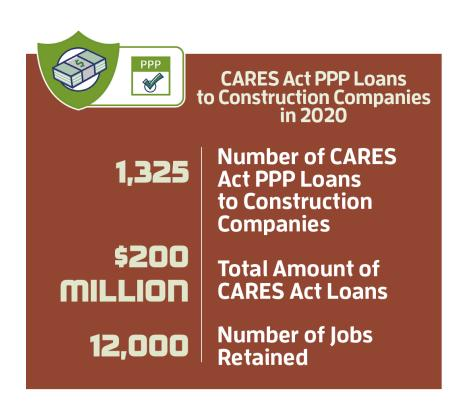


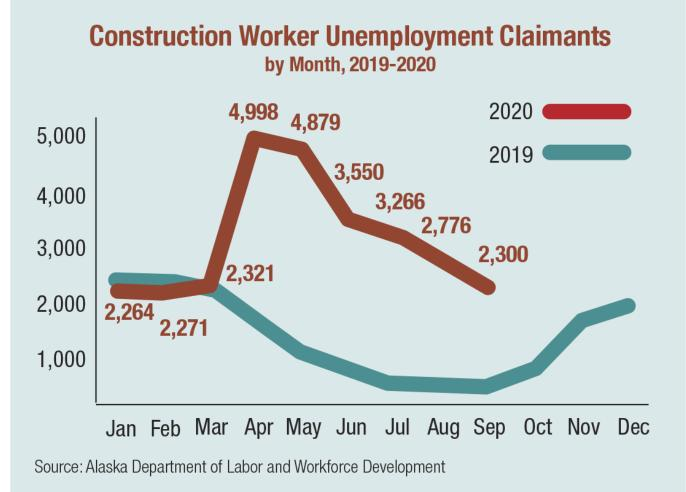
CONSTRUCTION ACTIVITY IMPACTS

- As essential workers, the construction industry continued work on projects across Alaska throughout the pandemic.
- However, due to revenue constraints, supply chain challenges, and complicated logistics, construction activity was significantly impacted in 2020; these impacts are expected to continue in 2021



CONSTRUCTION COMPANY IMPACTS







THE BIG TAKEAWAYS

1

24,000 construction jobs, earning

\$2.3 B

(81% Alaska Resident Hire and 86% Alaska Resident Wages Paid) 2

Total Economic Impact of Industry:

42,000 jobs

(9% of Alaska's jobs)

\$3.4 B

(10% of Alaska earnings)


3

Oil prices and COVID-19 have significantly impacted Alaska's construction activity and construction companies

Want to know more?

Download the Economic Benefit Report

www.agcak.org





Alicia Siira
Executive Director
AGC of Alaska
Alicia@agcak.org
907-865-0546