

# Alaska Department of Health & Social Services

House Health and Social Services Finance Subcommittee
Budget Overview

Albert Wall, Deputy Commissioner
Clinton Lasley, Deputy Commissioner
Sylvan Robb, Assistant Commissioner

March 8, 2021



# Mission: To promote and protect the health and well-being of Alaskans

- Positions: 3,263
- 14 appropriations operating as 10 divisions and Medicaid
  - Medicaid
  - Division of Behavioral Health
  - Division of Health Care Services
  - Division of Senior and Disabilities Services
  - Division of Public Assistance (includes Senior Benefits Payment Program)
  - Division of Public Health
  - Alaska Pioneer Homes
  - Alaska Psychiatric Institute
  - Office of Children's Services
  - Division of Juvenile Justice
  - Departmental Support Services (includes Human Services Community Matching Grants and Community Initiative Match Grants)



## Alaska Department of Health and Social Services Adam Crum, Commissioner

## Chief Medical Officer

### **PUBLIC HEALTH**

Director: Heidi Hedberg

- Chronic Disease Prevention & Health Promotion
- Epidemiology
- Health Analytics and Vital Records
- Office of Substance Misuse & Addiction Prevention
- Public Health Nursing
- Rural & Community Health Systems
- State Medical Examiner's Office
- State Public Health Laboratories
- Women's, Children's & Family Health
- Alaska Council on Emergency Medical Services
- Alaska Vaccine Assessment Council
- ◆ Child Fatality Review Committee
- Maternal and Child Death Review Committee
- SHARP Advisory Council

### Deputy Commissioner

Medicaid & Health Care Policy

Albert E. Wall

- Medicaid Director
- Rate Review
- Medicaid Program Integrity

### **BEHAVIORAL HEALTH**

Director: Gennifer Moreau

- Alaska Mental Health Board
- Advisory Board on Alcoholism and Drug Abuse
- Suicide Prevention Council

#### **HEALTH CARE SERVICES**

Director: Renee Gayhart

- Accounting Recovery
- Background Check
- Certification & Licensing
- Health Facility Survey
- Medicaid Management Information System (MMIS)
- Quality Assuarance
- Tribal Health
- Medical Care Advisory Committee
- Pharmacy/Therapeutics Comm.

### **PUBLIC ASSISTANCE**

Director: Shawnda O'Brien

### **SENIOR & DISABILITIES SVCS**

Director: John Lee

- Governor's Council on Disabilities and Special Education
- \* Alaska Commission on Aging

### Chief Data Officer Heidi Lengdorfer

### Public Information Clinton Bennett Communications Director

### Legislative Relations Suzanne Cunningham

### Health Care Policy Advisor Heather Carpenter

Policy Advisor Laura Russell

### Regulations

### **Deputy Commissioner**

Family, Community & Integrated Services Clinton Lasley

### **ALASKA PIONEER HOMES**

Director: Heidi Hamilton

• Alaska Pioneer Homes Advisory

### ALASKA PSYCHIATRIC INSTITUTE

Chief Executive Officer: Scott York

### **CHILDREN'S SERVICES**

Acting Director: Kim Guay

#### JUVENILE JUSTICE

Director: Tracy Dompeling

Juvenile Justice Advisory Committee

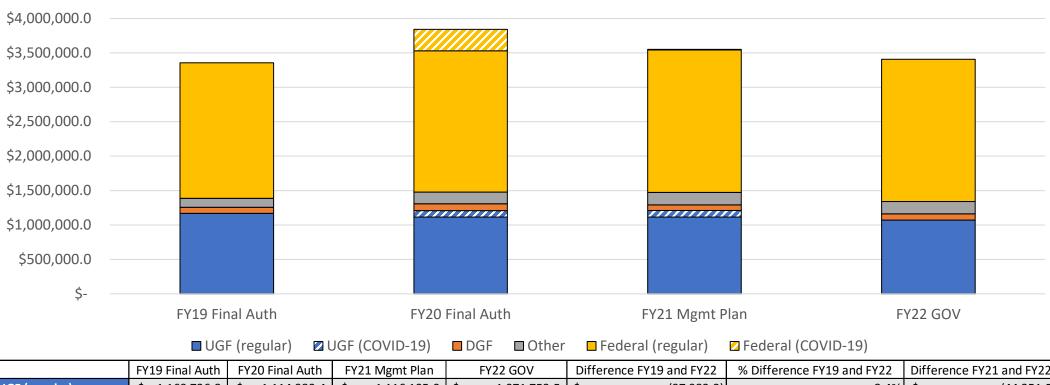
### **Assistant Commissioner**

Finance & Management Services
Sylvan Robb

- Administrative Services
- Human Resources
- Budget
- Finance
- Grant, Contracts and Facilities
- Information Technology Services
- Medicaid, Allocations and Audit Services



## Department Operating Budget Comparison FY2019-FY2022 (in thousands)



	FY	19 Final Auth	FY	20 Final Auth	FY:	21 Mgmt Plan	FY22 GOV	Di	fference FY19 and FY22	% Difference FY19 and FY22	Diffe	erence FY21 and FY22
UGF (regular)	\$	1,169,736.8	\$	1,114,980.4	\$	1,116,105.0	\$ 1,071,753.5	\$	(97,983.3)	-8.4%	\$	(44,351.5)
DGF	\$	87,213.1	\$	99,229.9	\$	82,307.6	\$ 89,812.6	\$	2,599.5	3.0%	\$	7,505.0
Other	\$	131,559.8	\$	169,457.3	\$	181,255.6	\$ 179,292.1	\$	47,732.3	36.3%	\$	(1,963.5)
Federal (regular)	\$	1,967,149.6	\$	2,053,250.0	\$	2,068,678.0	\$ 2,066,989.6	\$	99,840.0	5.1%	\$	(1,688.4)
Subtotal regular	\$	3,355,659.3	\$	3,436,917.6	\$	3,448,346.2	\$ 3,407,847.8	\$	52,188.5	1.6%	\$	(40,498.4)
UGF (COVID-19)			\$	94,091.1	\$	94,056.7					\$	(94,056.7)
Federal (COVID-19)			\$	310,121.3	\$	9,000.0					\$	(9,000.0)
Subtotal (COVID-19)			\$	404,212.4	\$	103,056.7					\$	(103,056.7)
Total	\$	3,355,659.3	\$	3,841,130.0	\$	3,551,402.9	\$ 3,407,847.8	\$	52,188.5	1.6%	\$	(143,555.1)



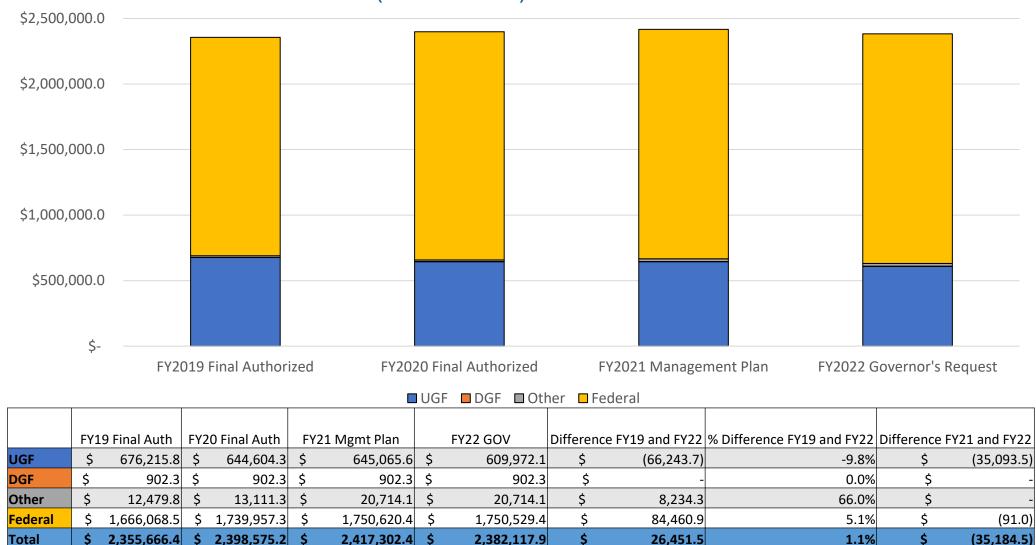
## **Medicaid Services**

- Medicaid is an open-ended mandatory formula grant program the spending is controlled by eligibility and benefit criteria as outlined in state regulation and federally approved state Medicaid plan
- Positions: 0
- Unduplicated Enrollees: 261,855 as of 06/30/2020
- Utilization 77.1%
- Blended Federal Medical Assistance Percentage (FMAP) 72-73%



### Department of Health & Social Services

# Medicaid Services Operating Budget Comparison FY2019-FY2022 (in thousands)





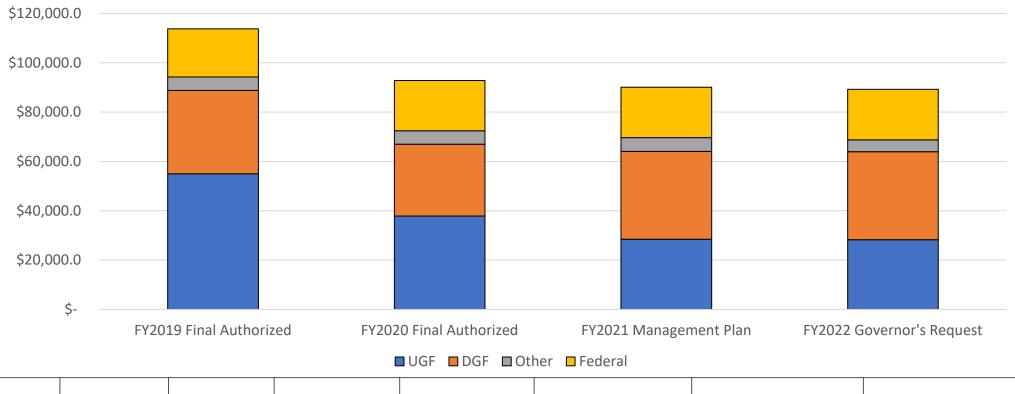
## Division of Behavioral Health

- Manage an integrated and comprehensive behavioral health system based on sound policy, effective practices and partnerships
- Positions: 95
- Operating through 8 budgeted components:
  - Behavioral Health Treatment & Recovery Grants
  - Alcohol Safety Action Program/Therapeutic Courts
  - Behavioral Health Administration
    - Includes: Medicaid Provider Assistance Services, Research & Analysis/AKAIMS, BHTRG and BHPEIG Quality Assurance, and Administrative Support.
  - Behavioral Health Prevention & Early Intervention Grants
  - Designated Evaluation and Treatment
  - AK Mental Health Board/Advisory Board on Alcohol & Drug Abuse
  - Suicide Prevention Council
  - Residential Child Care



## Department of Health & Social Services

# Behavioral Health Operating Budget Comparison FY2019-FY2022 (in thousands)



	FY19	Final Auth*	FY20	Final Auth	FY2	21 Mgmt Plan	FY22 GOV	Differer	nce FY19 and FY22	% Difference FY19 and FY22	Difference	e FY21 and FY22
UGF	\$	54,980.1	\$	37,874.1	\$	28,480.6	\$ 28,272.9	\$	(26,707.2)	-48.6%	\$	(207.7)
DGF	\$	33,820.3	\$	29,111.0	\$	35,606.9	\$ 35,683.1	\$	1,862.8	5.5%	\$	76.2
Other	\$	5,402.6	\$	5,418.2	\$	5,526.5	\$ 4,778.5	\$	(624.1)	-11.6%	\$	(748.0)
Federal	\$	19,575.5	\$	20,405.9	\$	20,431.9	\$ 20,465.8	\$	890.3	4.5%	\$	33.9
Total	\$	113,778.5	\$	92,809.2	\$	90,045.9	\$ 89,200.3	\$	(24,578.2)	-21.6%	\$	(845.6)



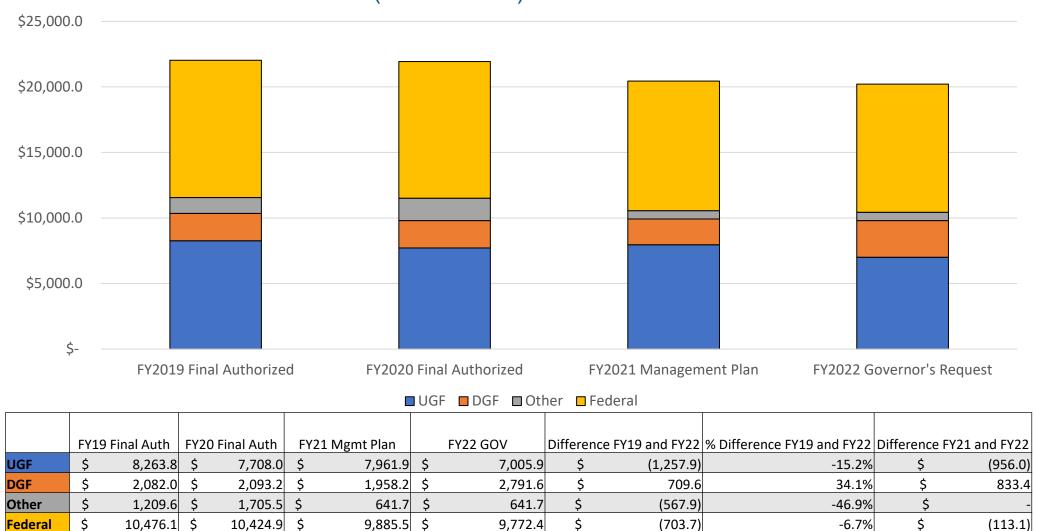


## Division of Health Care Services

- Manage health care coverage for Alaskans in need
- Positions: 116
- Operating through ten units
  - Medicaid Operations
  - Pharmacy & Ancillary Services
  - Tribal Health Program
  - Systems & Analysis
  - Accounting & Recovery
  - Health Facilities Licensing and Certification
  - Residential Licensing
  - Background Check
  - Quality Assurance
  - Clinical Review Team



# Health Care Services Operating Budget Comparison FY2019-FY2022 (in thousands)



20,211.6

(1,819.9)

-8.3%

(235.7)



Total

22,031.5 \$

21,931.6 \$

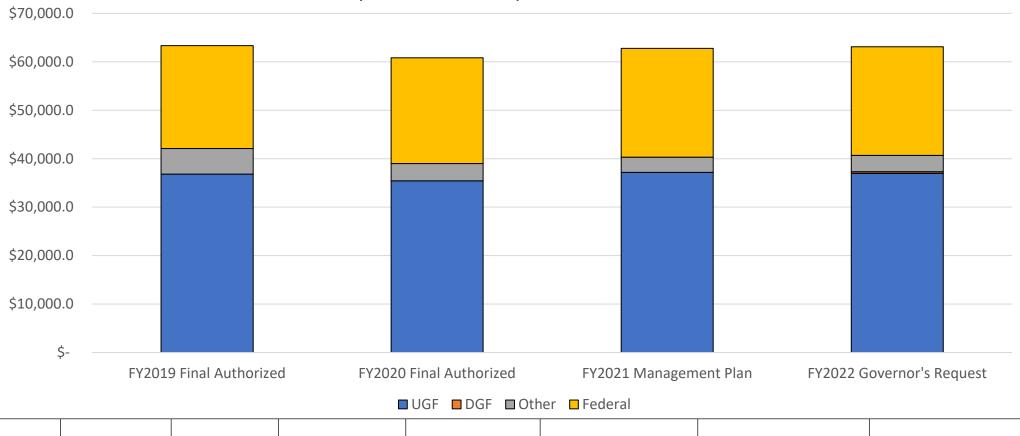
20,447.3

# Division of Senior and Disabilities Services

- Promote the independence of Alaskan seniors and persons with physical and developmental disabilities
- Positions: 172
- Operating through 14 units:
  - Adult Protective Services
  - Assessment Unit
  - Review Unit
  - Central Application Processing
  - Central Intake
  - Early Intervention/Infant Learning Program
  - Grant Services
  - Intellectual and Developmental Disabilities Unit
  - Nursing Unit
  - Policy and Program Development
  - Provider Certification and Compliance
  - Quality Assurance/Fair Hearing
  - Research and Analysis
  - Training



# Senior and Disabilities Services Operating Budget Comparison FY2019-FY2022 (in thousands)



	FY19	Final Auth	FY20	Final Auth	FY2	21 Mgmt Plan	FY22 GOV	Differer	nce FY19 and FY22	% Difference FY19 and FY22	Difference	FY21 and FY22
UGF	\$	36,810.0	\$	35,444.4	\$	37,164.9	\$ 36,987.4	\$	177.4	0.5%	\$	(177.5)
DGF	\$	-	\$	-	\$	-	\$ 313.0	\$	313.0	100.0%	\$	313.0
Other	\$	5,299.5	\$	3,539.1	\$	3,154.0	\$ 3,368.1	\$	(1,931.4)	-36.4%	\$	214.1
Federal	\$	21,234.7	\$	21,860.5	\$	22,446.3	\$ 22,430.7	\$	1,196.0	5.6%	\$	(15.6)
Total	\$	63,344.2	\$	60,844.0	\$	62,765.2	\$ 63,099.2	\$	(245.0)	-0.4%	\$	334.0

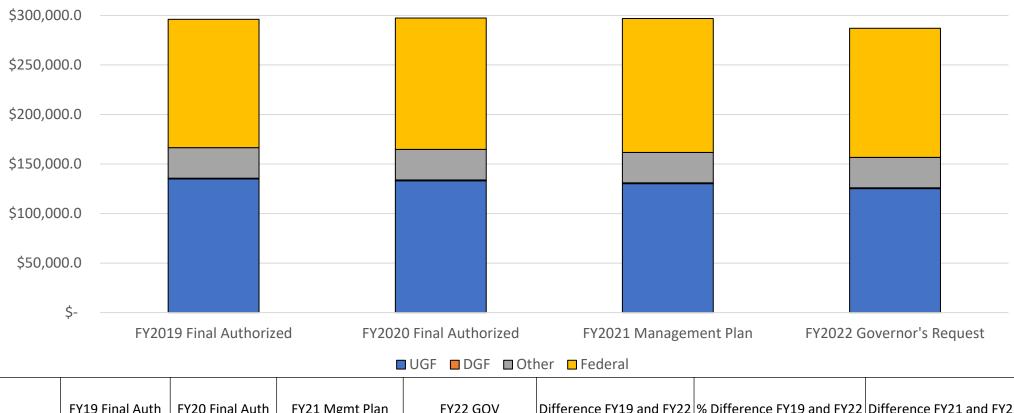


## Division of Public Assistance

- Provide self-sufficiency and provide for basic living expenses to Alaskans in need
- Positions: 458
- Operating the following programs:
  - Adult Public Assistance
  - Child Care
  - Chronic and Acute Medical Assistance
  - Family Nutrition
  - SNAP Benefits
  - General Relief Assistance
  - Heating Assistance
  - Medicaid Eligibility
  - Senior Benefits
  - Temporary Assistance



# Public Assistance\* Operating Budget Comparison FY2019-FY2022 (in thousands)



	FY19	Final Auth	FY20	20 Final Auth		FY21 Mgmt Plan		FY22 GOV	Differen	ce FY19 and FY22	% Difference FY19 and FY22	Difference FY	21 and FY22
UGF	\$	134,821.1	\$	133,042.6	\$	130,178.8	\$	125,216.7	\$	(9,604.4)	-7.1%	\$	(4,962.1)
DGF	\$	818.0	\$	818.0	\$	818.0	\$	818.0	\$	-	0.0%	\$	-
Other	\$	30,876.8	\$	30,926.6	\$	30,678.9	\$	30,691.9	\$	(184.9)	-0.6%	\$	13.0
Federal	\$	129,483.0	\$	132,619.2	\$	135,286.9	\$	130,236.7	\$	753.7	0.6%	\$	(5,050.2)
Total	\$	295,998.9	\$	297,406.4	\$	296,962.6	\$	286,963.3	\$	(9,035.6)	-3.1%	\$	(9,999.3)

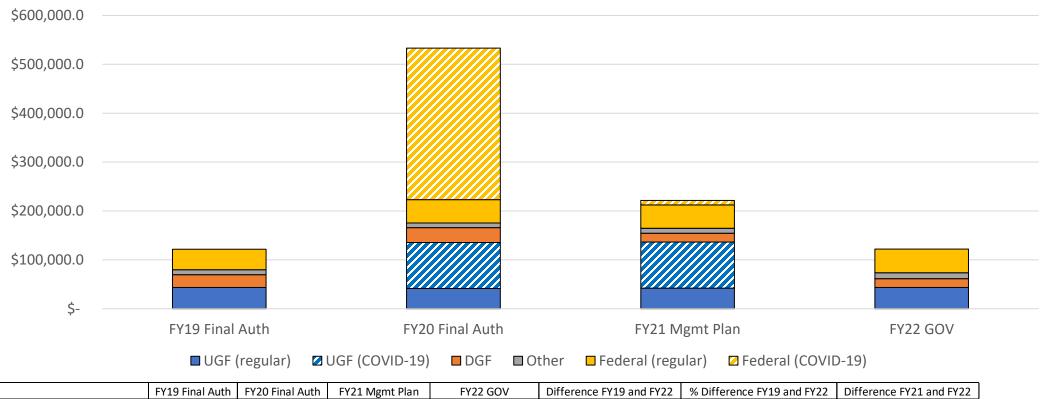


## Division of Public Health

- Protect and promote the health of Alaskans
- Positions: 427
- Operating through nine units:
  - Chronic Disease Prevention and Health Promotion
  - Epidemiology
  - Health Analytics and Vital Records
  - Laboratories
  - Office of Substance Misuse and Addition Prevention
  - Public Health Nursing
  - Rural and Community Health Systems
  - State Medical Examiner
  - Women's, Children's & Family Health



# Public Health Operating Budget Comparison FY2019-FY2022 (in thousands)



	FY19 Final Auth FY20 Final Auth F		F١	Y21 Mgmt Plan	FY22 GOV	D	ifference FY19 and FY22	% Difference FY19 and FY22	Dif	fference FY21 and FY22	
UGF (regular)	\$	43,304.3	\$ 41,404.3	\$	42,196.4	\$ 43,334.9	\$	30.6	0.1%	\$	1,138.5
DGF	\$	26,259.8	\$ 30,492.9	\$	18,023.6	\$ 18,171.4	\$	(8,088.4)	-30.8%	\$	147.8
Other	\$	10,378.6	\$ 9,526.3	\$	10,323.7	\$ 11,969.7	\$	1,591.1	15.3%	\$	1,646.0
Federal (regular)	\$	41,678.5	\$ 47,565.8	\$	47,762.0	\$ 48,502.2	\$	6,823.7	16.4%	\$	740.2
Subtotal regular	\$	121,621.2	\$ 128,989.3	\$	118,305.7	\$ 121,978.2	\$	357.0	0.3%	\$	3,672.5
UGF (COVID-19)			\$ 94,091.1	\$	94,056.7					\$	(94,056.7)
Federal (COVID-19)			\$ 310,121.3	\$	9,000.0					\$	(9,000.0)
Subtotal COVID-19			\$ 404,212.4	\$	103,056.7					\$	(103,056.7)
Total	\$	121,621.2	\$ 533,201.7	\$	221,362.4	\$ 121,978.2	\$	357.0	0.3%	\$	(99,384.2)



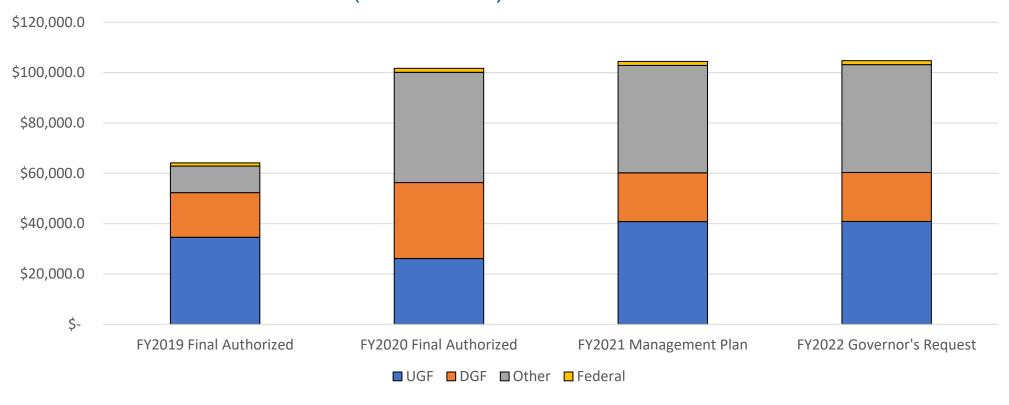
## Alaska Pioneer Homes

- Provide the highest quality of life in a safe home environment for older Alaskans and Veterans
- Positions: 421
- Eligible population: Individuals 60 years old or older with minimum one year Alaska residency
- Capacity ~500 beds
- Offering five levels of care in six locations
  - Alaska Veterans and Pioneers Home (Palmer)
  - Anchorage Pioneer Home
  - Fairbanks Pioneer Home
  - Juneau Pioneer Home
  - Ketchikan Pioneer Home
  - Sitka Pioneer Home



## Department of Health & Social Services

# Alaska Pioneer Homes Operating Budget Comparison FY2019-FY2022 (in thousands)



	FY19	9 Final Auth	FY2	0 Final Auth	FY2	FY21 Mgmt Plan		FY22 GOV		nce FY19 and FY22	% Difference FY19 and FY22	Difference	ce FY21 and FY22
UGF	\$	34,592.8	\$	26,157.2	\$	40,838.6	\$	40,861.8	\$	6,269.0	18.1%	\$	23.2
DGF	\$	17,730.7	\$	30,139.2	\$	19,356.2	\$	19,490.8	\$	1,760.1	9.9%	\$	134.6
Other	\$	10,552.8	\$	43,832.3	\$	42,668.5	\$	42,804.5	\$	32,251.7	305.6%	\$	136.0
<b>Federal</b>	\$	1,241.0	\$	1,577.8	\$	1,591.9	\$	1,602.9	\$	361.9	29.2%	\$	11.0
Total	\$	64,117.3	\$	101,706.5	\$	104,455.2	\$	104,760.0	\$	40,642.7	63.4%	\$	304.8

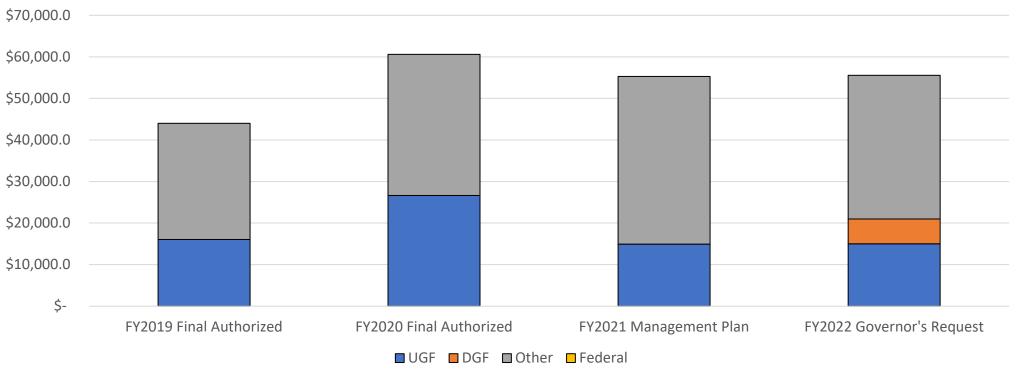


## Alaska Psychiatric Institute

- Vision: Excellent experiences for patients, families, community supports, students, and staff with quality treatment and best practices in mental health care.
- Positions: 328
- Located in Anchorage
- Currently 60 bed capacity, maximum 80 beds
- Between 450-550 admissions and discharges annually



# Alaska Psychiatric Institute Operating Budget Comparison FY2019-FY2022 (in thousands)



	FY19 F	inal Auth*	FY20	Final Auth	FY2	21 Mgmt Plan	FY22 GOV	Difference	e FY19 and FY22	% Difference FY19 and FY22	Differen	ce FY21 and FY22
UGF	\$	16,049.4	\$	26,655.9	\$	14,914.7	\$ 14,993.6	\$	(1,055.8)	-6.6%	\$	78.9
DGF	\$	-	\$	-	\$	-	\$ 6,000.0	\$	6,000.0	100.0%	\$	6,000.0
Other	\$	27,949.9	\$	33,966.5	\$	40,393.8	\$ 34,561.4	\$	6,611.5	23.7%	\$	(5,832.4)
<b>Federal</b>	\$	-	\$	-	\$	-	\$ -	\$	-	0.0%	\$	-
Total	\$	43,999.3	\$	60,622.4	\$	55,308.5	\$ 55,555.0	\$	11,555.7	26.3%	\$	246.5





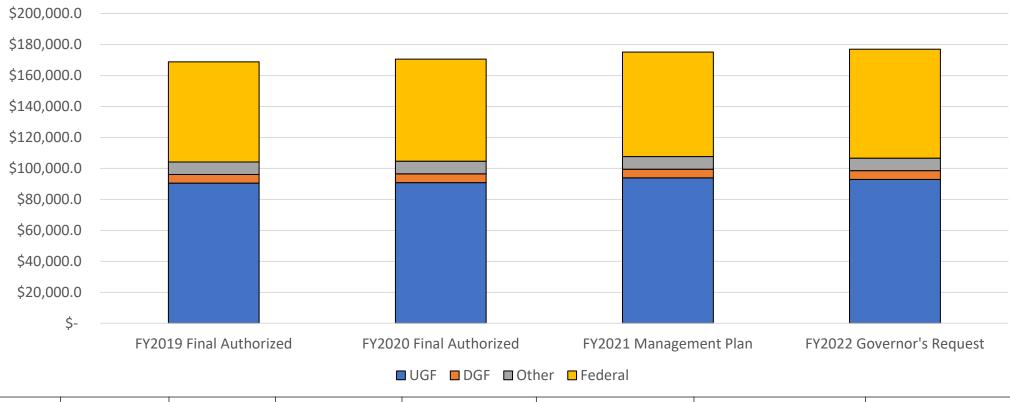
## Office of Children's Services

- Ensure the safety, permanency and well-being of children by strengthening families, engaging communities, and partnering with tribes
- Positions: 586
- Staff in 21 communities covering all children in Alaska
- Operating prevention services, investigations, foster care, family reunification, adoptions and guardianships
- Enhance collaboration with Tribes on the delivery of child welfare services



### Department of Health & Social Services

# Office of Children's Services Operating Budget Comparison FY2019-FY2022 (in thousands)



	FY19	Final Auth	FY20	Final Auth	FY	21 Mgmt Plan	FY22 GOV	Differe	nce FY19 and FY22	% Difference FY19 and FY22	Differen	ce FY21 and FY22
UGF	\$	90,499.7	\$	90,842.7	\$	93,907.4	\$ 92,944.2	\$	2,444.5	2.7%	\$	(963.2)
DGF	\$	5,600.0	\$	5,673.3	\$	5,600.0	\$ 5,600.0	\$	-	0.0%	ç	-
Other	\$	8,121.2	\$	8,123.7	\$	8,127.7	\$ 8,129.1	\$	7.9	0.1%	\$	1.4
Federal	\$	64,638.2	\$	65,971.6	\$	67,512.3	\$ 70,317.2	\$	5,679.0	8.8%	\$	2,804.9
Total	\$	168,859.1	\$	170,611.3	\$	175,147.4	\$ 176,990.5	\$	8,131.4	4.8%	\$	1,843.1

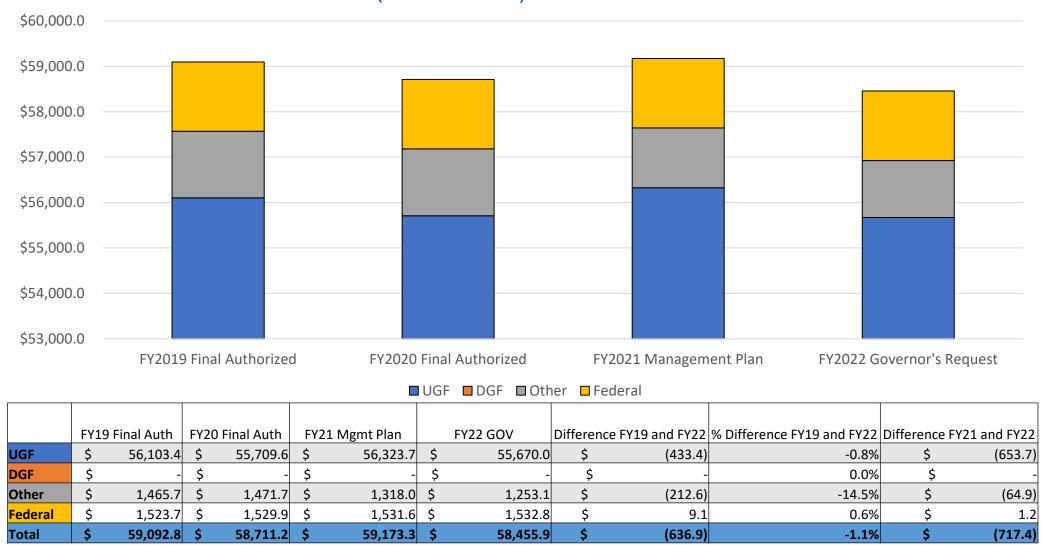


## Division of Juvenile Justice

- Hold juvenile offenders accountable for their behavior, promote the safety and restoration of victims and communities, and assist offenders and their families in developing skills to prevent crime
- Positions: 427
- Operates fifteen probation offices with staff who receive and respond to allegations of youth delinquency including diverting youth from formal interventions where appropriate
- Operates six youth detention and treatment facilities with a capacity of 207
  - Bethel Youth Facility
  - Fairbanks Youth Facility
  - Johnson Youth Center (Juneau)
  - Kenai Peninsula Youth Facility (Kenai)
  - Mat-Su Youth Facility (Palmer)
  - McLaughlin Youth Center (Anchorage)



# Juvenile Justice Operating Budget Comparison FY2019-FY2022 (in thousands)



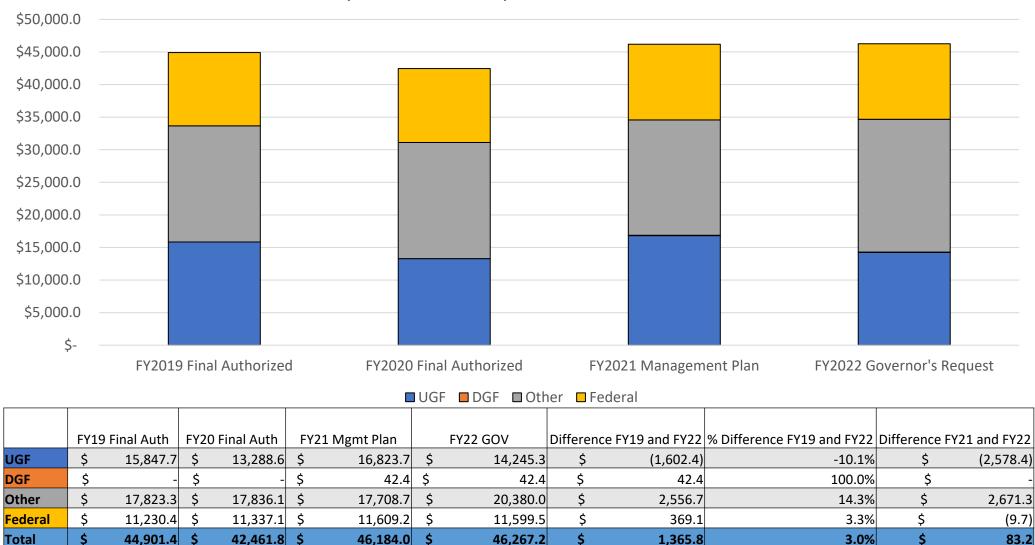


## Departmental Support Services

- Includes the Commissioner's Office, Office of Rate Review, Quality Assurance, Public Affairs, Health Information Team and Finance and Management Services
- Positions: 233
- Finance and Management Services provides support services to the entire department through seven units:
  - Human resources oversight
  - Procurement oversight, grants, contracts and facilities management
  - Information technology
  - Budget
  - Finance and revenue
  - Cost allocation and audit response
  - Administrative support and direction



## Departmental Support Services Operating Budget Comparison FY2019-FY2022 (in thousands)





Total

## Questions?

