University of Alaska

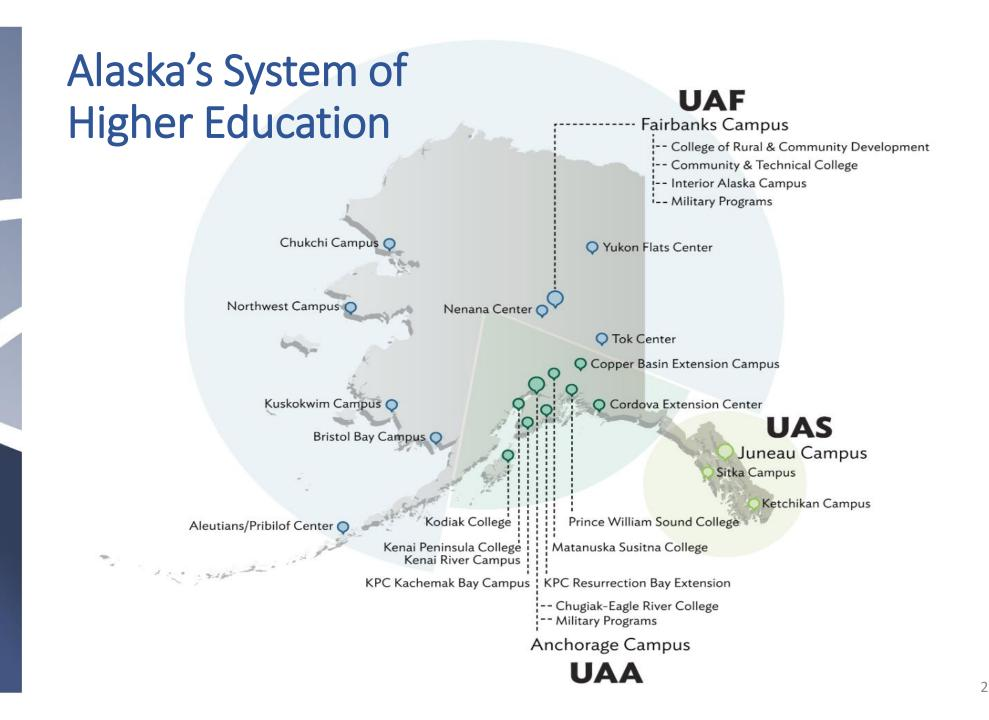
Reskilling & Upskilling for Alaskans

Teri Cothren Associate Vice President

Senate Finance Committee

April 8, 2021







UA's Critical Workforce Mission

- Alaska's most comprehensive provider of workforce training
- UA offers more than 200 programs in workforce development
 - Non-credit industry recognized certifications, endorsements, certificates
 - Associate Degrees
 - Bachelor, Masters and Doctorate Degrees
- Programs in high-demand industries needed for Alaska's economic growth





Value of Postsecondary Education

- Median earnings jump from:
 - \$35,328 for high school graduates
 - \$44,619 for Alaskans with an associate degree
 - \$57,708 for those with a bachelor's degree
 - \$77,402 for holders of graduate or professional degrees
- Lower unemployment rates and upward mobility
- Provide skills required for employment and career advancement



UA Workforce Reports – Industries Highlighted



Administration & Finance



Aviation



Construction



Fisheries & Marine Science



Health



Information Technology



Mining



Oil & Gas



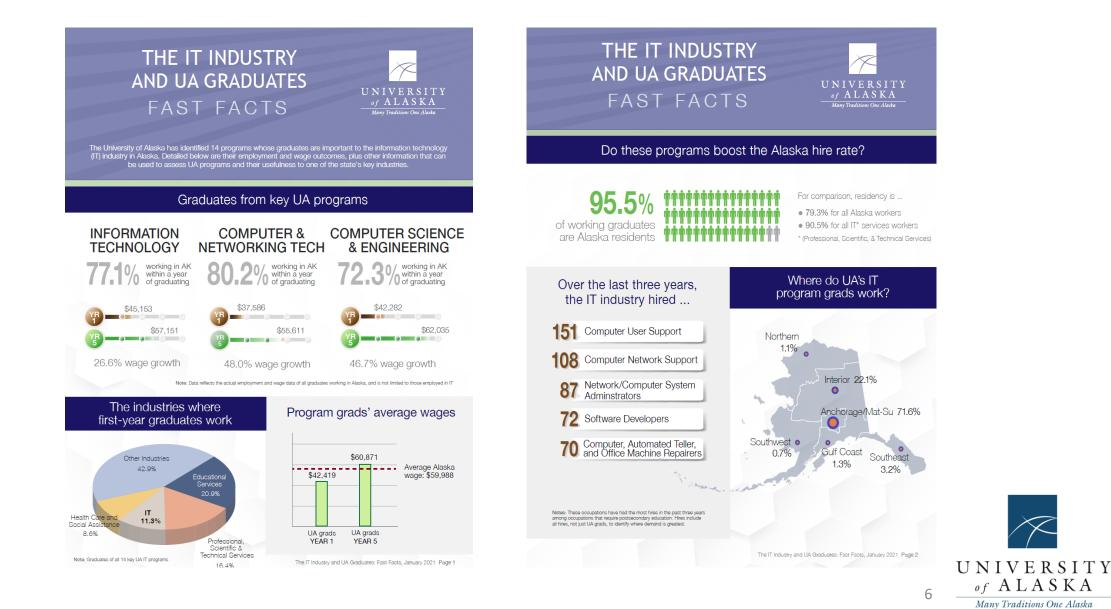
Teacher Education



X

Available at: www.alaska.edu/research/wd/reports.php

UA Workforce Reports



Summary of First-Year Employment

The industries where first-year graduates work

Mining/Quarrying/ Oil & Gas Extraction 4.9%

Professional/ Scientific/Technical

8.3%

Public Administration 8.6% Other Industries 28.2%

Educational Services

26.3%

Health Care and Social Assistance

23.7%

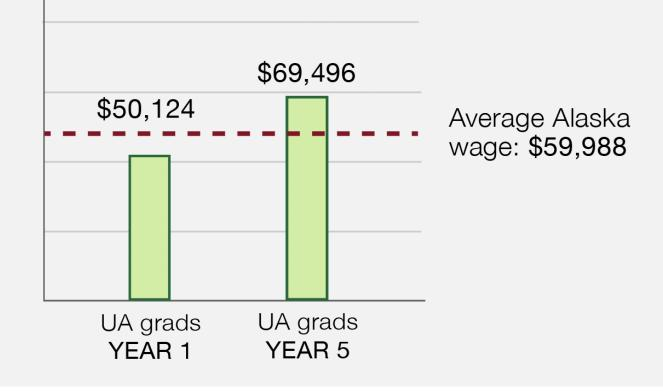


Aggregate of all 17,725 UA graduates included in the 9 industry workforce reports



Average Wages of UA Graduates

UA grads' average wages




Aggregate of all 17,725 UA graduates included in the 9 industry workforce reports



Percent of UA Graduates Working in Alaska

96.3% of working graduates are Alaska residents



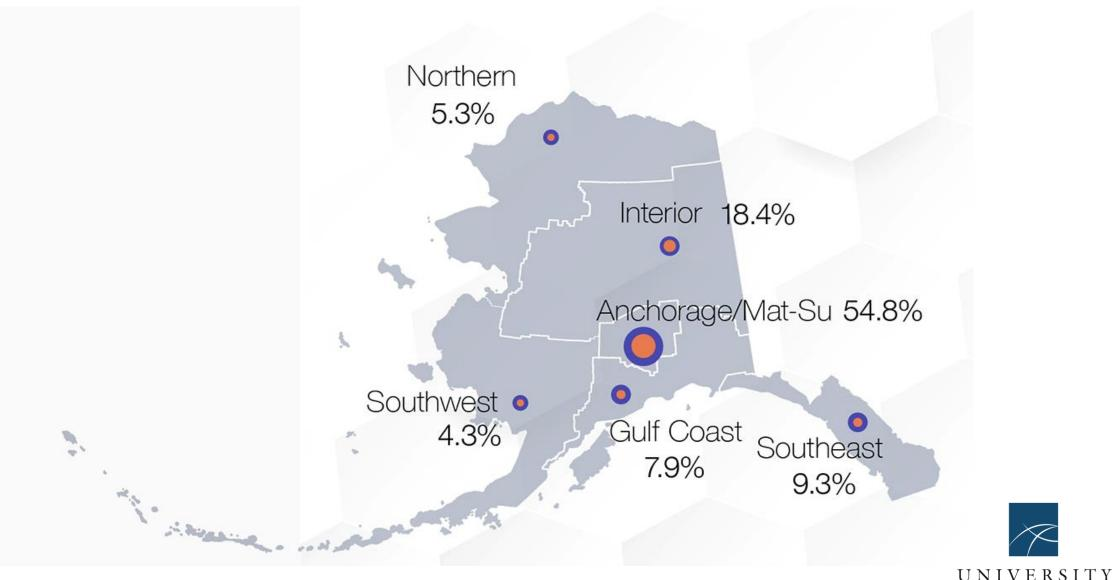
For comparison, residency for all Alaska workers is





Aggregate of all 17,725 UA graduates included in the 9 industry workforce reports

Where UA Graduates Work in Alaska



Aggregate of all 17,725 UA graduates included in the 9 industry workforce reports

of ALASKA Many Traditions One Alaska

UA is Key to Meeting AK's High-Demand Workforce Needs

Projected job growth or loss by Alaska industry, 2018 to 2028

Health Care/Social Asst, Public/Private1 Accommodation and Food Services Professional, Scientific, Technical Svcs Mining, incl Oil and Gas Construction Manufacturing Admin/Support, Waste Mgmt, Remediation Other Services (exc Government) Retail Trade Transportation and Warehousing² Agriculture, Forestry, Fishing, Hunting Management of Companies and Enterprises Wholesale Trade Arts, Entertainment, and Recreation Utilities **Financial Activities** Federal Government³ Information -464 🕒 State Government⁵ -494 🕒 Educational Services, Public/Private⁴ -572 🔘 Local Government⁶ -651 -



UA Workforce Report – Oil and Gas

THE OIL AND GAS INDUSTRY AND UA GRADUATES FAST FACTS try. Detailed below are their employment and wage outcomes, plus other informat be used to assess UA programs and their usefulness to one of the state's key indi Graduates from key UA programs ENGINEERING PROCESS TECH WELDING working in AK working in AK working in Ak within a year of graduating within a year of graduating vithin a year of graduating \$108,599 \$131,691 \$65.302 0 52.6% wage growth 53.0% wage growth 78.3% wade growth The industries where Grads' wages above average first-year graduates work \$103,185 Other \$63,369 34.1% Average Alaska Oil and wage: \$59,988 gas

Notes: Graduates of all 54 key UA programs. Oil and gas includes related sectors such as piceline construction/transportation and engineering service UA grads

YEAR 1

UA grads

The Oil and Gas Industry and UA Graduates: Fast Facts, September 2020 Page


YEAR 5

UA Oil and Gas Graduate Highlights

- How many programs serve the oil and gas industry? 54
 - Do these programs boost the Alaska hire rate?
 93.5% of working grads are Alaska residents
 Residency is 70.9% for all oil and gas workers
- What percentage of grads obtain employment in Alaska on average in their first-year? **79.3%**
- What are the wages above the State average?
 +\$3,381 Year 1
 +\$43,197 Year 5



UA Workforce Report – Mining

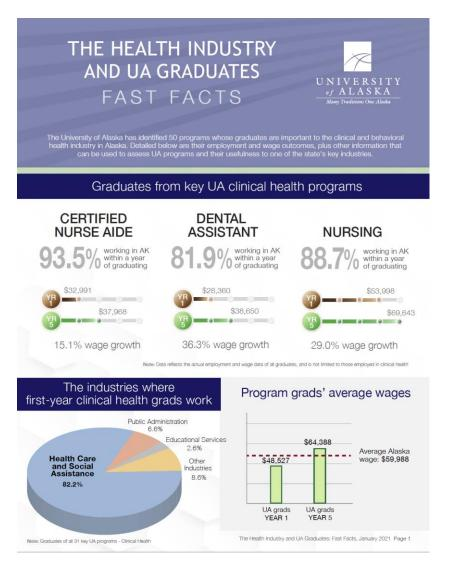


UA Mining Graduate Highlights

- How many programs serve the mining industry?
 44
- Do these programs boost the Alaska hire rate?
 92.7% of working grads are Alaska residents
 - Residency is 65.3% for all mining workers
- What percentage of grads obtain employment in Alaska on average in their first-year? **79.9%**
- What are the wages compared to the State average wage by year five? +\$44,413 for a total of \$104,401



UA Workforce Report – Health



UA Clinical & Behavioral Health Grad Highlights

- How many health programs does UA offer? 50
- Do these programs boost the Alaska hire rate?
 - 96.7% of working grads are Alaska residents
 - Residency is 85.5% for all health workers
- What percentage of first-year grads work in health care and social assistance?
 - 82.2% of clinical graduates
 - **o** 57.8% of behavioral health graduates
- What are the grads average five-year wages?
 - \$64,388 for clinical graduates
 - \$52,304 for behavioral health graduates





Conclusion

UA supports Essential Worker Grant Program (SB 10)

- Providing postsecondary education funding
- Reskilling and upskilling Alaskans
- Supporting Alaska's economic recovery



Thank you

Teri Cothren

Associate Vice President Workforce Development Office of Academics, Students & Research University of Alaska 907-786-1171 | tgcothren@alaska.edu http://www.alaska.edu/research/wd/

