## ELECTION PERFORMANCE & PROCEDURE REVIEW



## INTENT OF HEARING

- The intent of this presentation to examine potential concerns from the 2016 primary election.
- It is not the intent of this presentation to influence the outcome of any election or for any purpose prohibited by AS 24.60.030 Standards of Conduct.
- The State Legislature has the authority/responsibility of elections oversight and review per Article V, Section 3 and Article II, Section 12 of the Alaska State Constitution.



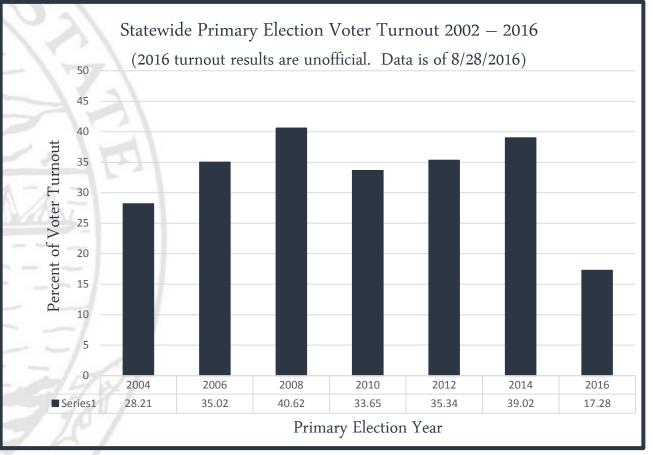
## INTENT OF HEARING (CONT.)

- Election data within this presentation is compiled from Division of Elections unofficial ballot counts posted on August 26, 2016. Official ballot counts are scheduled for certification by the Division of Elections on September 2, 2016.
- Information presented on potential primary election concerns is derived from
  Division of Elections unofficial primary results data, recent media reports, and
  public statements made by the Lt. Governor and Division of Elections Director.
  This presentation does **not** include anecdotal accounts of potential concerns outside
  of this criteria.
- Voters from around Alaska will be able to provide public comments following this presentation.



## 2016 PRIMARY ELECTION

### Statewide Primary Election Turnout 2004 - 2016



Source: Alaska Division of Elections

Senate State Affairs Election Performance & Procedure Review

## 2016 PRIMARY ELECTION

Areas of Potential Concern

Following the August 16, 2016 statewide primary election, there were reports of potential concerns from the following election precincts. These areas with potential concerns will be discussed in the following order:

- 1) House District 40 Shungnak
- 2) House District 38 Chefornak
- 3) House District 38 Newtok
- 4) House District 6 Copper Center



# POTENTIAL CONCERN

## District 40 – Shungnak

## District 40 - Shungnak

### GENERAL INFORMATION

#### SHUNGNAK

#### PRIMARY HISTORY

- 2016 Primary
  - ◊ Registered Voters: 159
  - ◊ Cards Cast: 100
  - Voter Turnout: 62.89%

#### • 2014 Primary

- Registered voters: 158
- Cards Cast: 69
- ◊ Voter Turnout: 43.67%

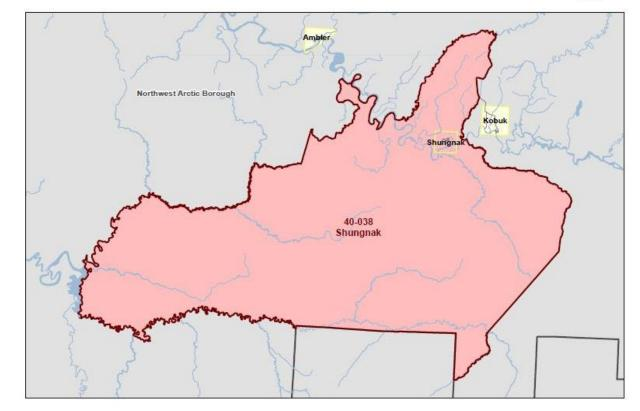
#### • 2012 Primary

- Registered Voters: 146
- Cards Cast: 62
- ◊ Turnout: 42.47%

Source: Alaska Division of Elections Note: Election district were redrawn following 2012.

#### Voting Precinct 40-038 Shungnak Redistricting Plan July 14, 2013

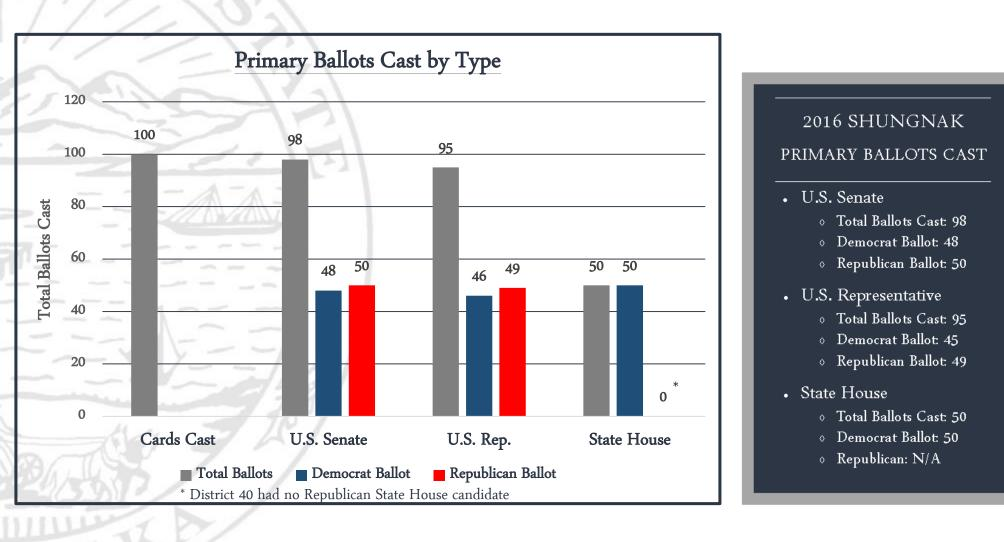






## District 40 - Shungnak

### 2016 PRIMARY DETAIL





Source: Division of Elections 8/26/16 unofficial results

## DISTRICT 40 – SHUNGNAK

### POTENTIAL CONCERNS

## Media reports and state officials claimed:

- Shungnak had unusually high voter turnout
  - HD 40 average: 23.47%
  - Shungnak: 62.89%
  - Voters were given **both** Republican and Democratic primary ballots
    - Division of Elections reported 100 cards cast, however, there were only 50 voters
  - Election officials may not have had required election training

## Arctic Sounder

Update: House District 40 primary election coverage August 17, 2016, 9:30 a.m.

"Shungnak's voter turnout was greater than of the other villages..."

## Alaska Dispatch News

Questions arise over close House race after revelation of ballot mistake

August 19, 2016

"Voters in the tiny far-north village of Shungnak were...mistakenly given both the Republican and combined Democratic-Libertarian-Alaskan Independence party ballots."

#### Senate State Affairs Election Performance

& Procedure Review

## POTENTIAL CONCERN: BOTH BALLOTS

Lt. Governor Byron Mallot and Division of Elections Director Josie Bahnke acknowledged the mistake of providing voters both Republican and Democrat ballots:

## Alaska Dispatch News

Questions arise over close House race after revelation of ballot mistake August 19, 2016

"State Division of Elections Director Josie Bahnke said there's no need to redo the election because voters didn't vote twice in any race, including in the Alaska House District 40 contest, covering the Northwest Arctic and North Slope boroughs.

"It's not like there's double votes," she said." (emphasis added)



LIEUTENANT GOVERNOR BYRON MALLOTT

Statement by Lt. Governor Byron Mallott on Primary Election Unofficial Results August 19, 2016

"With respect to the Shungnak precinct, the Division [of Elections] is aware of reports that the precinct workers gave voters both Republican and the [Democrat] ballot. The Democratic Primary allows any qualified voter to vote in their primary, so anyone who voted in their primary was legally entitled to do so under party rules. **Moreover, a candidate's name appears on only one ballot, not multiple ballots, so no voter was able to cast more than one vote for any individual candidate."** *(emphasis added)* 

#### Senate State Affairs Election Performance & Procedure Review

Why is this a Potential Concern?

Alaska Statute prohibits election officials from providing voters with more than one type of primary ballot:

### AS 15.25.060 – Preparation and Distribution of Ballots; Appropriate Ballot

(b) **A voter may vote only one primary election ballot.** A voter may vote a political party ballot only if the voter is registered as affiliated with that party, is allowed to participate in the party primary under the party's bylaws, or is registered as nonpartisan or undeclared rather than as affiliated with a particular political party and the party's bylaws do not restrict participation by nonpartisan or undeclared voters in the party's primary. For the purpose of determining which primary election ballot a voter may use, a voter's party affiliation is considered to be the affiliation registered with the director as of the 30th day before the primary election. If a voter changes party affiliation within the 30 days before the primary election, the voter's previous party affiliation shall be used for the determination under this subsection. *(Emphasis added)* 

#### Senate State Affairs

Election Performance & Procedure Review

### POTENTIAL CONCERN: LACK OF TRAINING

### Shungnak election workers potentially did not receive required training:

## KTVA ALASKA

### Mistake at the polls could cost North Slope Representative his seat

By Liz Raines 7:34 p.m. August 22, 2016 (Updated: 10:34 a.m. August 24, 2016)

"A simple mistake in last Tuesday's primary election may have cost Barrow's Rep. Benjamin Nageak his seat in the Legislature. Throughout the state, voters had to choose between a Republican or Democrat ballot, but in Shungnak, voters accidentally got both...

Division of Elections director Josie Bahnke said all polling officials receive training each election cycle, but the woman working the polls in Shungnak said she didn't receive any *(emphasis added)*.

"I did a few years ago in the last election they had for senators and stuff, but I haven't had an election for a few years," said Evelyn Woods, who is also the city's clerk.

Woods said she tried to report the problem Tuesday night, but couldn't.

"I tried to get ahold of them after, right after I closed down the polls at nine, but their phones were busy," Woods said of the election office in Nome. "There's a lot of other villages calling and I kept trying to get ahold of them that night, but they couldn't get any answers and it was getting kind of late."

#### Senate State Affairs Election Performance & Procedure Review

Why is this a Potential Concern?

Alaska Statute requires the Division of Elections Director to provide biennial training for election official prior to a primary election:

### Your Community Will Thank You.

It's as easy as 1-2-3.

1 (First, you'll attend a paid training) session to learn how to be a poll worker. Then, you're ready to go to work.

**2** On Election Day, you'll help set up the polling place before your neighbors arrive to vote.

**3** Finally, you'll check voters in at the polling place and issue ballots. Once the day is done, you and your fellow poll workers will close the polling place.

Your neighbors are counting on you. Fill out the form on the opposite page and apply today to pitch in at the polls.

#### Help carry the torch. Be a poll worker.

Source: Division of Elections poll worker application (highlight emphasis added)

### AS 15.10.107 – Staff Training

The director shall, before each primary election in even-numbered years, provide for a comprehensive training program for election officials, both the full-time members of the staff of the division of elections and those who are appointed as members of election boards under AS 15.10.120 - 15.10.140 and other temporary election employees. The director shall prepare and, not later than March 1, file with the lieutenant governor a plan that describes the comprehensive training program for election officials to be provided to those officials during that calendar year.

(Emphasis added)

### Senate State Affairs

Election Performance & Procedure Review

# POTENTIAL CONCERN

## DISTRICT 38 – CHEFORNAK

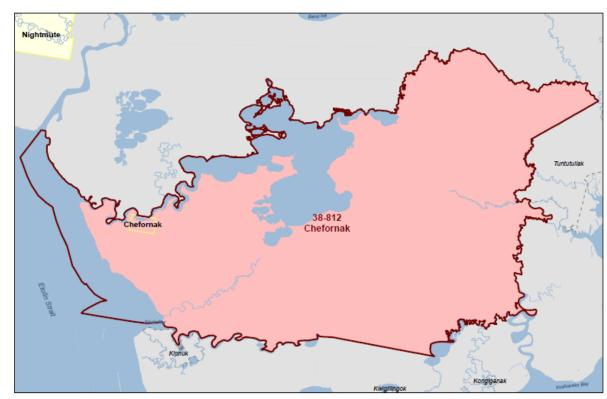
Potential Concern: 2016 Primary Election

## DISTRICT 38 – CHEFORNAK

### GENERAL INFORMATION

#### Voting Precinct 38-812 Chefornak Redistricting Plan July 14, 2013





### CHEFORNAK

#### PRIMARY HISTORY

- 2016 Primary
  - ◊ Registered Voters: 297
  - ◊ Cards Cast: 204
  - ◊ Voter Turnout: 68.69%

#### • 2014 Primary

- Registered voters: 283
- ◊ Cards Cast: 143
- ◊ Voter Turnout: 50.53%

#### • 2012 Primary

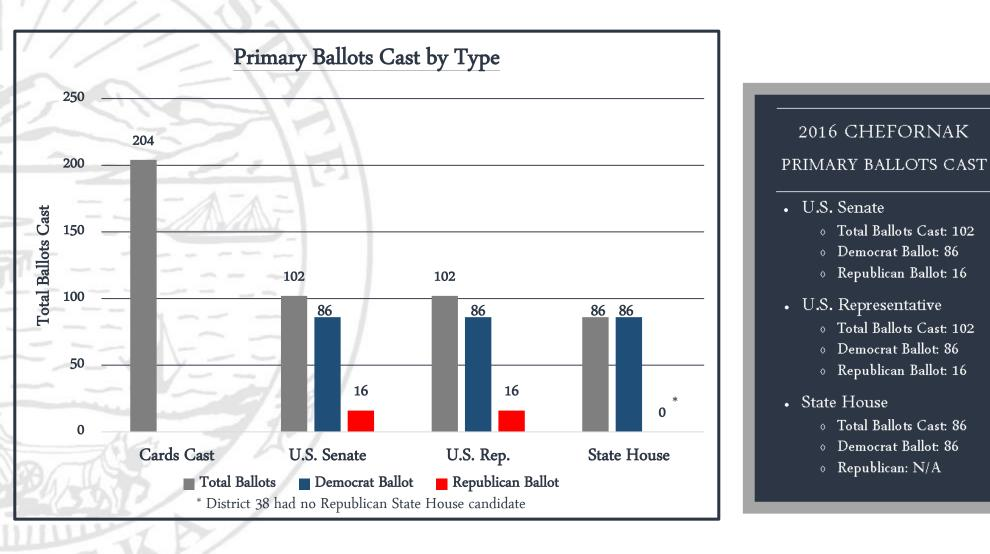
- Registered Voters: 238
- Cards Cast: 73
- ◊ Turnout: 30.67%

Source: Alaska Division of Elections Note: Election district were redrawn following 2012.

> Senate State Affairs Election Performance & Procedure Review

## DISTRICT 38 – CHEFORNAK

### 2016 PRIMARY DETAIL



Source: Division of Elections 8/26/16 unofficial results

## District 38 - CHefornak

### POTENTIAL CONCERNS

- Unusually high voter turnout:
  - 2016 Primary
    - HD 38 average: 30.35%
    - 2016 Chefornak: 68.69%
    - 2014 Primary
      - HB 38 average: 33.02%
      - Chefornak: 50.53%
  - Total votes for the U.S. Senate and Representative races are exactly 50 percent less compared to the number of cards cast:
    - Republican and Democratic ballots cast: 102
    - Total reported cards cast: 204



# POTENTIAL CONCERN

## DISTRICT 38 – NEWTOK

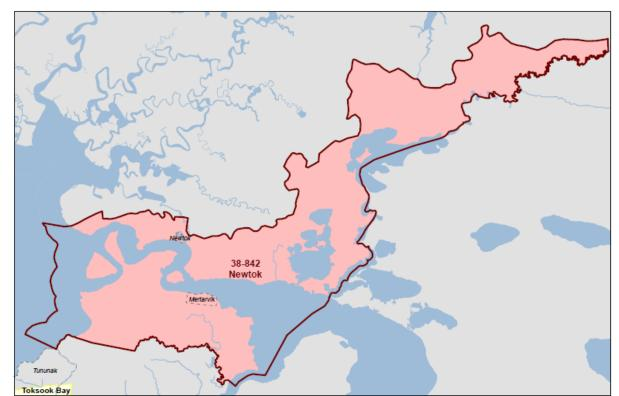
Potential Concern: 2016 Primary Election

## District 38 - Newtok

### GENERAL INFORMATION

#### Voting Precinct 38-842 Newtok Redistricting Plan July 14, 2013







#### NEWTOK

#### PRIMARY HISTORY

#### • 2016 Primary

- ♦ Registered Voters: 215
- ◊ Cards Cast: 227
- ◊ Voter Turnout 105.58%

#### • 2014 Primary

- Registered voters: 223
- ◊ Cards Cast: 102
- Voter Turnout 45.74%

#### • 2012 Primary

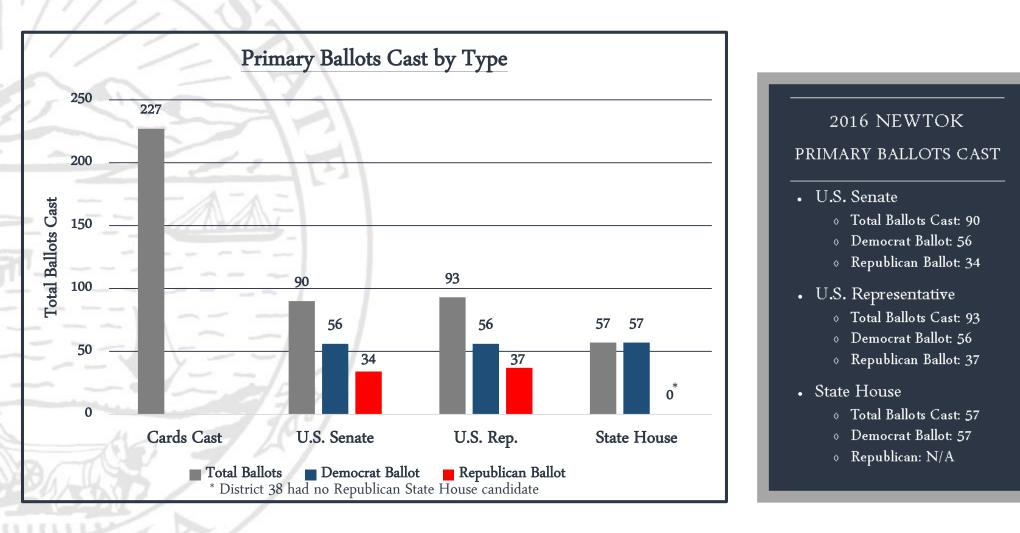
- Registered Voters: 206
- ◊ Cards Cast: 24.76
- ◊ Turnout 24.76%

Source: Alaska Division of Elections

Note: Election district were redrawn following 2012.

## District 38 - Newtok

### 2016 PRIMARY DETAIL



#### Senate State Affairs Election Performance & Procedure Review

Source: Division of Elections 8/26/16 unofficial results

## District 38 - Newtok

### POTENTIAL CONCERN

Amount of reported ballots cast by the Division of Elections is statistically confusing:

- Race with largest amount of voters: 93 (U.S. Representative)
  - Total Newtok registered voters: 215
- Reported number of cards cast: 227
  - For a total voter turnout of 105.58%



# POTENTIAL CONCERN

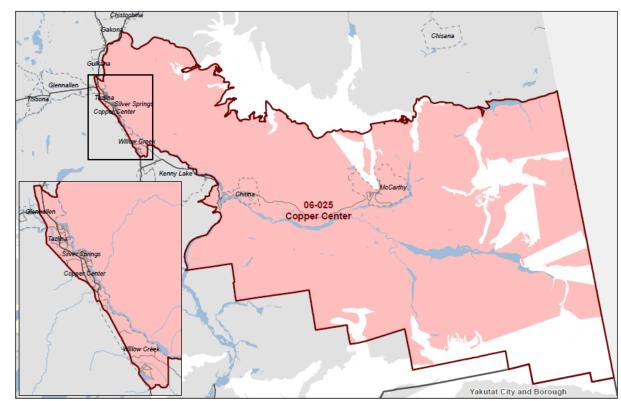
## DISTRICT 6 – COPPER CENTER

## DISTRICT 6 – COPPER CENTER

### GENERAL INFORMATION

#### Voting Precinct 06-025 Copper Center Redistricting Plan July 14, 2013







### COPPER CENTER PRIMARY HISTORY

- 2016 Primary
  - Registered Voters: 967
  - ♦ Cards Cast: 112
- 2014 Primary
  - Registered voters: 917
  - ◊ Cards Cast: 199
  - Voter Turnout 21.7%

Source: Alaska Division of Elections

• Voter Turnout 11.58%

## DISTRICT 6 - COPPER CENTER

### POTENTIAL CONCERN

Copper Center precinct did not report primary election results the night of the statewide primary held on August 16, 2016. The following unofficial Divisions of Elections primary update on August 23<sup>rd</sup> still showed no results for Copper Center.

State of Alaska - 2016 Primary Election Statement of Votes Cast August 16, 2016 Unofficial Results								
Jurisdiction Wide	TURN OU stato A	Li Cards Cast % Turnout	Reg. Voters	US SENAT	(Blatchford, Edgar (DEM)	Metcalfe, Ray (DEM)	Stevens, Cean (LIB)	
Jurisdiction Wide 06-005 Anderson 06-007 Arctic Village 06-010 Beaver 06-012 Cantwell 06-015 Central 06-020 Chistochina 06-023 Circle 06-024 Clear 06-024 Clear 06-025 Copper Center 06-026 Denali Park 06-027 Dot Lake 06-030 Eagle	178 108 59 201 151 216 71 201 <b>967</b> 284 119 211	24 13.48% 43 39.81% 23 38.98% 23 11.44% 35 23.18% 30 13.89% 16 22.54% 21 10.45% 0 0.00% 45 15.85% 9 7.56% 49 23.22%	178 108 59 201 151 216 71 201 <b>967</b> 284 119 211	8 9 6 4 4 8 0 30 0 14	3 16 5 4 2 0 1 1 1 0 7	3 16 4 2 2 1 2 4 0 18 0 6	2 5 0 2 3 1 3 <b>0</b> 1 0 1 0	

Source: Division of Elections unofficial Copper Center precinct totals reported on 8/23/2016



## DISTRICT 6 - COPPER CENTER

### POTENTIAL CONCERN CONT.

Unofficial results for the Copper Center precinct were reported on August 26,

2016, 11:18 p.m., ten days after the primary election had been held:

	Date:08/26/16 Time:23:18:20 Page:1 of 5						
Jurisdiction Wide	NO NAUT	Cards Cast % Turnout	Reg. Voters	Total Votes	Blatchford, Edgar (DEM)	Metcalfe, Ray (DEM)	Stevens, Cean (LIB)
06-005 Anderson 06-007 Arctic Village 06-010 Beaver 06-012 Cantwell 06-015 Central 06-020 Chistochina 06-023 Circle 06-024 Clear 06-025 Copper Center 06-025 Copper Center 06-026 Denali Park 06-027 Dot Lake 06-030 Eagle	178 108 59 201 151 216 71 201 <b>967</b> 284 119 211	24 13.48% 43 39.81% 23 38.98% 23 11.44% 35 23.18% 30 13.89% 16 22.54% 21 10.45% 112 11.58% 45 15.85% 9 7.56% 49 23.22%	178 108 59 201 151 216 71 201 967 284 119 211	8 37 9 6 6 4 4 8 20 30 0 14	3 16 5 4 2 0 1 1 7 11 0 7	3 16 4 2 2 1 2 4 12 18 0 6	2 5 0 2 3 1 3 1 3 1 1 0 1

Source: Division of Elections unofficial Copper Center precinct totals reported on 8/26/2016



## IN REVIEW

This presentation discussed the following election precincts that had potential primary election concerns:

- 1) House District 40 Shungnak
  - Voters allowed to vote both Republican and Democratic ballot
  - Election workers did not receive required training
- 2) House District 38 Chefornak
  - Ballots cast were double the amount of votes received by candidates
- 3) House District 38 Newtok
  - 105.58% voter turnout
- 4) House District 6 Copper Center
  - Ten-day delay before reporting unofficial election results





#### Senate State Affairs Election Performance & Procedure Review