

Department of Public Safety AST/AWT Overview

House Finance Subcommittee

Presentation by

Colonel James Cockrell / Colonel Steve Bear February 2, 2016



Alaska State Troopers (AST) Appropriation

FY2016 Management Plan

| TOTAL | 129,879.0 | |
|---------|-----------|--|
| UGF | 116,300.3 | |
| DGF | 2,123.9 | |
| Other | 5,995.0 | |
| Federal | 5,459.8 | |

TOTAL POSITIONS

643 PFT 18 PPT 11 Non Perm

FY2017 Governor's

| TOTAL | 128,031.4 |
|---------|-----------|
| UGF | 114,439.9 |
| DGF | 2,123.9 |
| Other | 5,998.7 |
| Federal | 5,468.9 |
| | 2,33 |

TOTAL POSITIONS

631 PFT

| יכי | |
|-----|----------|
| 18 | PPT |
| 5 | Non Perm |

Difference

| TOTAL | (1,847.6) |
|---------------------|-----------|
| UGF DGF Other | (1,860.4) |
| DGF | 0.0 |
| Other | 3.7 |
| Federal | 9.1 |
| | |

TOTAL POSITIONS

| (12) | PFT |
|------|----------|
| 0 | PPT |
| (6) | Non Perm |



Alaska State Troopers (AST) Appropriation

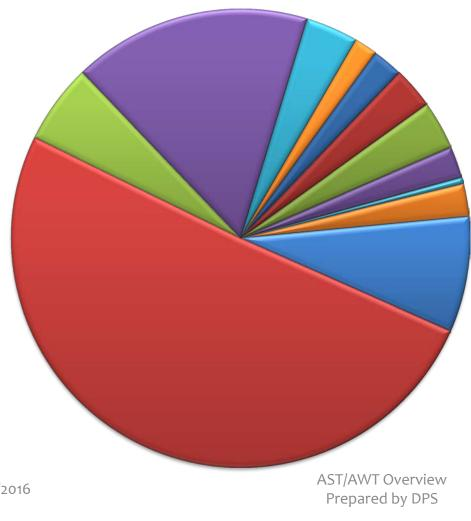
Allocations

- Special Projects
- Bureau of Highway Patrol
- Bureau of Judicial Services
- Prisoner Transportation
- Search & Rescue
- Rural Trooper Housing
- Statewide Drug & Alcohol
 Unit

- AST Detachments
- AK Bureau of Investigation
- Alaska Wildlife Troopers
- AWT Aircraft
- AWT Marine

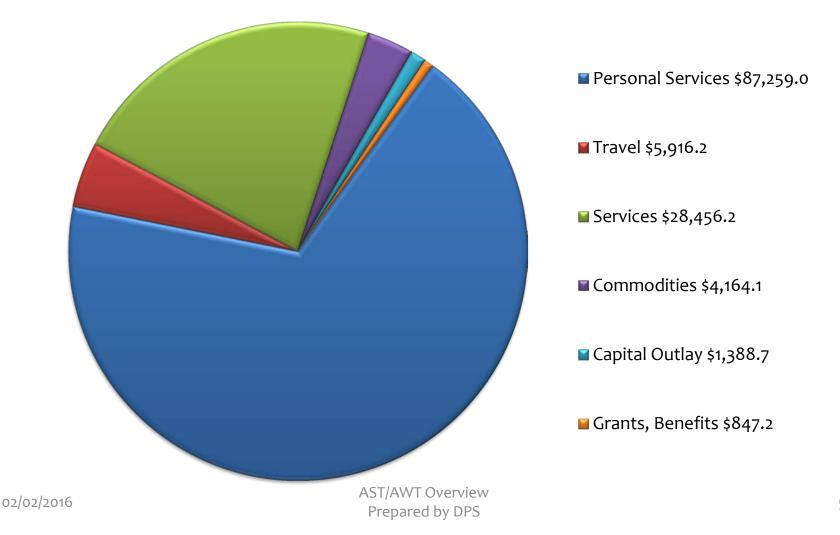


FY2017 Operating Budget AST Appropriation by Allocation – All Funds



- Special Projects \$2,758.8
- Bureau of Highway Patrol \$3,753.5
- Judicial Services \$4,374.9
- Prisoner Transport \$2,854.2
- Search & Rescue \$575.5
- Rural Trooper Housing \$2,957.9
- Stwd Drug & Alcohol Unit \$10,407.9
- AST Detachments \$64,819.6
- AK Bureau of Investigation \$7,199.9
- AK Wildlife Troopers \$21,527.4
- AWT Aircraft \$4,721.0
- AWT Marine \$2,080.8







The mission of the Alaska State Troopers is to preserve the peace, enforce the law, prevent and detect crime, and protect life and property



Alaska Bureau of Highway Patrol

Allocation

0.0

FY2016 Management Plan

| TOTAL | 3,756.2 | |
|-------|---------|--|
| UGF | 1,589.3 | |
| DGF | 0.0 | |
| Other | 2,166.9 | |

TOTAL POSITIONS

Federal

8 PFT

o PPT

o Non Perm

FY2017 Governor's

| TOTAL | 3,753.5 |
|---------|---------|
| UGF | 1,582.9 |
| DGF | 0.0 |
| Other | 2,170.6 |
| Federal | 0.0 |
| | |

TOTAL POSITIONS

8 PFT

o PPT

o Non Perm

Difference


TOTAL

| IOIAL | (2.7) |
|---------|-------|
| UGF | (6.4) |
| DGF | 0.0 |
| Other | 3.7 |
| Federal | 0.0 |

TOTAL POSITIONS

o PFT

o PPT



0.0

FY2016 Management Plan

| UGF | 4,262.2 |
|-------|---------|
| DGF | 63.4 |
| Other | 0.0 |

TOTAL POSITIONS

Federal

35 PFT

o PPT

o Non Perm

FY2017 Governor's

| TOTAL | 4,374.9 |
|---------|---------|
| UGF | 4,311.5 |
| DGF | 63.4 |
| Other | 0.0 |
| Federal | 0.0 |

TOTAL POSITIONS

35 PFT

o PPT

o Non Perm

Difference

| TOTAL | 49-3 |
|---------|------|
| UGF | 49.3 |
| DGF | 0.0 |
| Other | 0.0 |
| Federal | 0.0 |

TOTAL POSITIONS

o PFT

o PPT



| TOTAL | 2,854.2 |
|---------|---------|
| UGF | 2,784.2 |
| DGF | 0.0 |
| Other | 70.0 |
| Federal | 0.0 |

TOTAL POSITIONS

o PFT

o PPT

o Non Perm

FY2017 Governor's

| TOTAL | 2,854.2 |
|---------|---------|
| UGF | 2,784.2 |
| DGF | 0.0 |
| Other | 70.0 |
| Federal | 0.0 |
| | |

TOTAL POSITIONS

o PFT

o PPT

o Non Perm

Difference

| TOTAL | 0.0 |
|---------|-----|
| | |
| UGF | 0.0 |
| DGF | 0.0 |
| Other | 0.0 |
| Federal | 0.0 |

TOTAL POSITIONS

o PFT

o PPT



| TOTAL | 575.5 |
|---------|-------|
| UGF | 575.5 |
| DGF | 0.0 |
| Other | 0.0 |
| Federal | 0.0 |

TOTAL POSITIONS

o PFT

o PPT

o Non Perm

FY2017 Governor's

| TOTAL | 575.5 |
|---------|-------|
| UGF | 575.5 |
| DGF | 0.0 |
| Other | 0.0 |
| Federal | 0.0 |

TOTAL POSITIONS

o PFT

o PPT

o Non Perm

Difference

| TOTAL | 0.0 |
|---------|-----|
| | |
| UGF | 0.0 |
| DGF | 0.0 |
| Other | 0.0 |
| Federal | 0.0 |

TOTAL POSITIONS

o PFT

o PPT



| TOTAL | 3,042.1 |
|---------|---------|
| UGF | 1,396.6 |
| DGF | 1,645.5 |
| Other | 0.0 |
| Federal | 0.0 |

TOTAL POSITIONS

o PFT

o PPT

o Non Perm

FY2017 Governor's

| TOTAL | 2,957.9 |
|---------|---------|
| UGF | 1,312.4 |
| DGF | 1,645.5 |
| Other | 0.0 |
| Federal | 0.0 |
| | |

TOTAL POSITIONS

o PFT

o PPT

o Non Perm

Difference

| TOTAL | (84.2) |
|---------|--------|
| UGF | (84.2) |
| DGF | 0.0 |
| Other | 0.0 |
| Federal | 0.0 |
| | |

TOTAL POSITIONS

o PFT

o PPT



Statewide Drug & Alcohol Enforcement Unit Allocation

FY2016 Management Plan

| TOTAL | 11,009.3 |
|---------|----------|
| UGF | 7,824.4 |
| DGF | 40.0 |
| Other | 0.0 |
| Federal | 3,144.9 |

TOTAL POSITIONS

42 PFT

o PPT

1 Non Perm

FY2017 Governor's

| TOTAL | 10,407.9 |
|---------|----------|
| UGF | 7,215.9 |
| DGF | 40.0 |
| Other | 0.0 |
| Federal | 3,152.0 |

TOTAL POSITIONS

38 PFT o PPT

o Non Perm

Difference

| TOTAL | (601.4) |
|---------------------|---------|
| UGF DGF Other | (608.5) |
| DGF | 0.0 |
| Other | 0.0 |
| Federal | 7.1 |

TOTAL POSITIONS

(4) PFT

o PPT

(1) Non Perm



| \sim 7 | |
|----------|--|
| U./ | |
| • | |

Difference

| TOTAL | 65,530.7 |
|---------|----------|
| UGF | 64,202.6 |
| DGF | 275.0 |
| Other | 1,053.1 |
| Federal | 0.0 |

| TOTAL | 64,819.6 |
|---------|----------|
| UGF | 63,491.5 |
| DGF | 275.0 |
| Other | 1,053.1 |
| Federal | 0.0 |

| 21110101100 | |
|---------------------|-----------------------|
| TOTAL | (711.1) |
| UGF DGF Other | (711.1) 0.0 0.0 |
| Federal | 0.0 |

TOTAL POSITIONS

367 PFT

o PPT

7 Non Perm

TOTAL POSITIONS

FY2017 Governor's

366 PFT

o PPT

2 Non Perm

IUIAL PUSITIONS

(1) PFT

o PPT

(5) Non Perm



Alaska Bureau of Investigation

Allocation

FY2016 Management Plan

TOTAL 7,449.8 UGF 7,449.8 DGF 0.0 Other 0.0 Federal 0.0

TOTAL POSITIONS

46 PFT

o PPT

1 Non Perm

FY2017 Governor's

| TOTAL | 7,199.9 |
|---------|---------|
| UGF | 7,199.9 |
| DGF | 0.0 |
| Other | 0.0 |
| Federal | 0.0 |
| | |

TOTAL POSITIONS

44 PFT

o PPT

1 Non Perm

Difference

TOTAL

| IOIAL | (249.9) |
|------------|---------|
| UGF DGF | (249.9) |
| | 0.0 |
| Other | 0.0 |
| Federal | 0.0 |
| | |

TOTAL POSITIONS

(2) PFTo PPTo Non Perm



The mission of the Alaska Wildlife Troopers is to protect Alaska's natural resources through wildlife enforcement



| UGF | 20,412.3 |
|---------|----------|
| DGF | 100.0 |
| Other | 1,260.3 |
| Federal | 0.0 |

TOTAL POSITIONS

117 PFT

18 PPT

o Non Perm

FY2017 Governor's

| TOTAL | 21,527.4 |
|---------|----------|
| UGF | 20,167.1 |
| DGF | 100.0 |
| Other | 1,260.3 |
| Federal | 0.0 |
| | |

TOTAL POSITIONS

115 PFT18 PPT

o Non Perm

Difference

| UGF (245.2) DGF 0.0 Other 0.0 |
|-------------------------------|
| |
| Other 0.0 |
| O CITICI O.O |
| Federal o.o |

TOTAL POSITIONS

(2) PFTo PPTo Non Perm



| TOTAL | 4,421.0 |
|-------|---------|
| UGF | 3,364.9 |
| DGF | 0.0 |
| Other | 1,056.1 |

0.0

TOTAL POSITIONS

Federal

14 PFT

o PPT

o Non Perm

FY2017 Governor's

| TOTAL | 4,721.0 |
|---------|---------|
| UGF | 3,664.9 |
| DGF | 0.0 |
| Other | 1,056.1 |
| Federal | 0.0 |
| | |

TOTAL POSITIONS

14 PFT 0 PPT

o Non Perm

Difference

| TOTAL | 300.0 |
|---------|-------|
| UGF | 300.0 |
| DGF | 0.0 |
| Other | 0.0 |
| Federal | 0.0 |

TOTAL POSITIONS

o PFT o PPT



0.0

FY2016 Management Plan

| TOTAL | 2,385.2 | |
|-------|---------|--|
| UGF | 2,342.7 | |
| DGF | 0.0 | |
| Other | 42.5 | |

TOTAL POSITIONS

Federal

13 PFT

o PPT

o Non Perm

FY2017 Governor's

| TOTAL | 2,080.8 |
|---------|---------|
| UGF | 2,038.3 |
| DGF | 0.0 |
| Other | 42.5 |
| Federal | 0.0 |
| | |

TOTAL POSITIONS

10 PFT

o PPT

o Non Perm

Difference

| TOTAL | (304.4) |
|---------------------|---------|
| UGF DGF Other | (304.4) |
| DGF | 0.0 |
| Other | 0.0 |
| Federal | 0.0 |
| | |

TOTAL POSITIONS

(3) PFTo PPTo Non Perm



Thank You

Questions?