



VISION

ALASKA INDIVIDUALS, FAMILIES AND COMMUNITIES ARE SAFE AND HEALTHY
MISSION

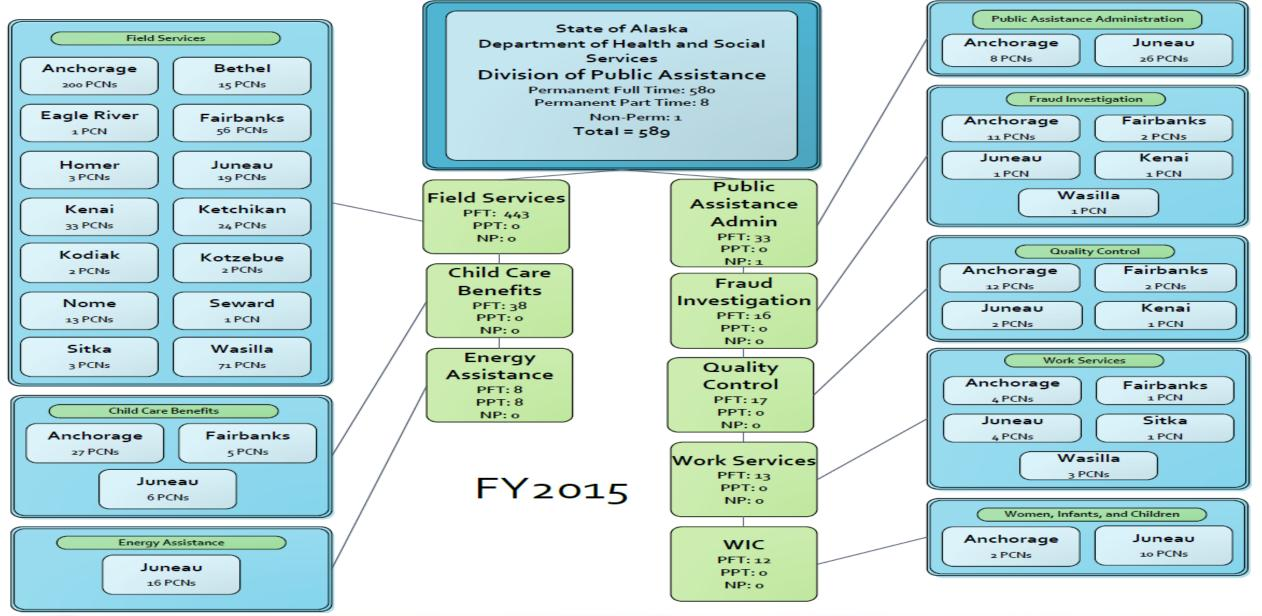
TO PROMOTE AND PROTECT THE HEALTH AND WELL-BEING OF ALASKANS

House Health and Social Services Committee - FY2016 Division Overview

Ron Kreher | Interim Director Division of Public Assistance

February 26, 2015

# **Division Organization Chart**





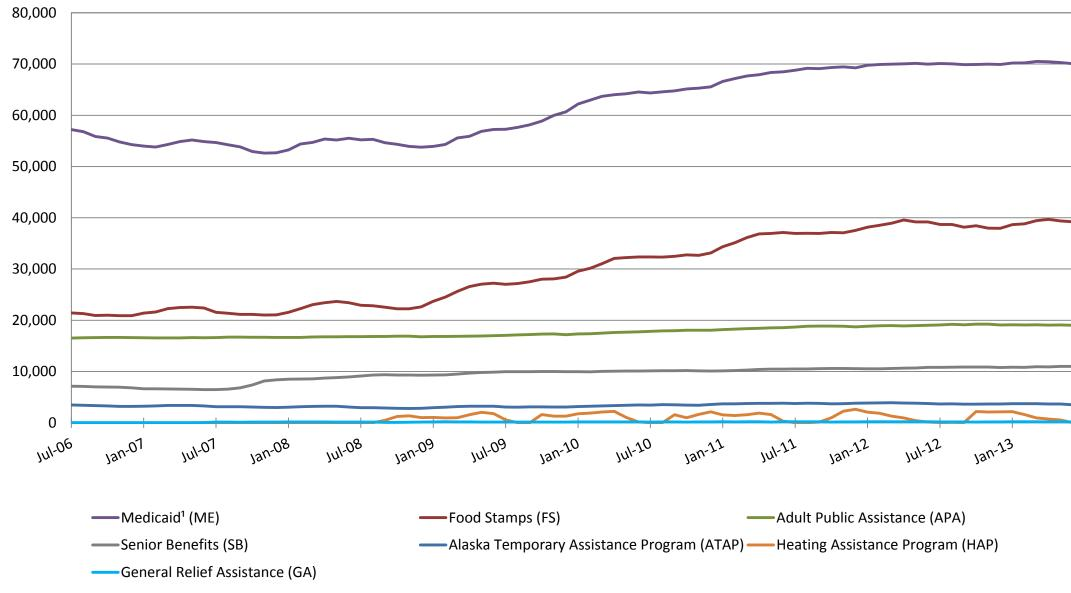
MISSION TO PROMOTE AND PROTECT THE HEALTH AND WELL-BEING OF ALASKANS

### **Division Overview**

- Mission: To Promote self-sufficiency and provide for basic living expenses to Alaskans in need.
- 589 FT/PT Positions
  - 76% of Work Force supports benefit determination and issuance
- 155,120 Total service population Nov. 2014
  - 20.7 Avg. % of Alaska's population receiving welfare
  - 18.6 Avg. % U.S population receiving welfare (2009 Census Data)



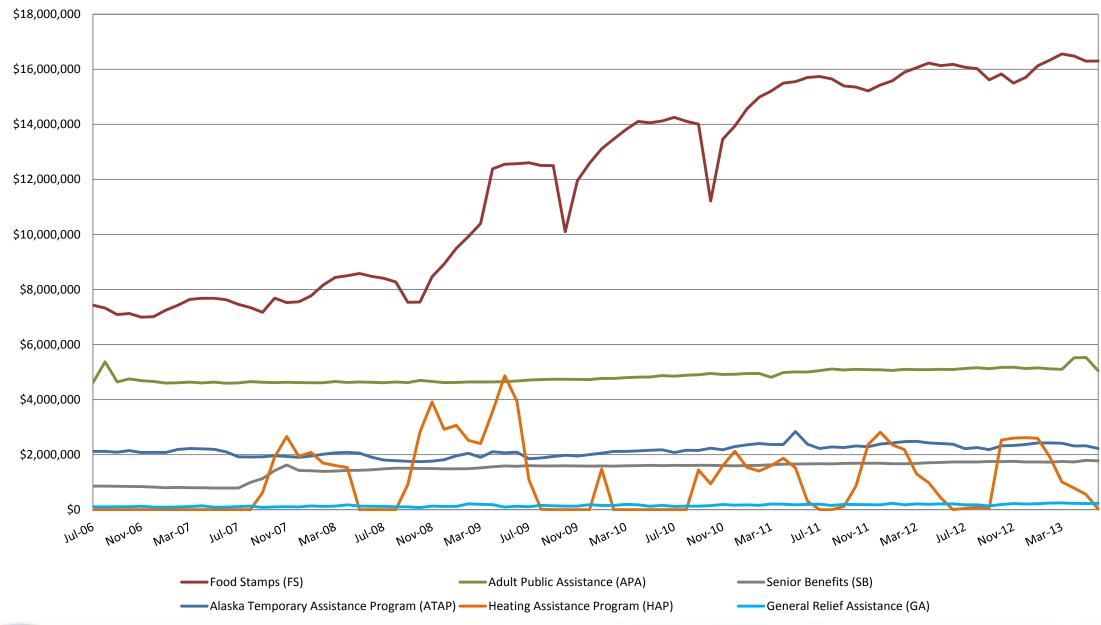
## **DPA Caseload History FY2007-2014**



<sup>&</sup>lt;sup>1</sup> Medicaid data are estimates and may vary from data reported by Health Care Services.

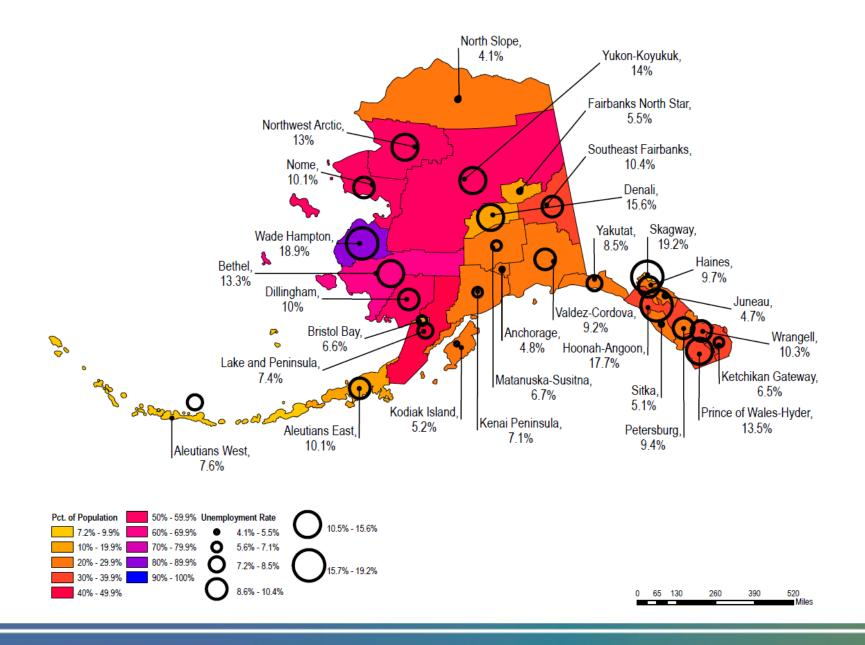


## **DPA Benefit History FY2007-2014**





#### DPA Recipients as a Percentage of Census Area Population & Unemployment Rate, SFY 2014





## **DPA Service Population**

#### PRIORITY 1 **HEALTH & WELLNESS ACROSS THE LIFESPAN** CORE SERVICE 1.1 CORE SERVICE 1.2 Provide quality of life in a safe living environment Protect and promote the health of Alaskans for Alaskans **PRIORITY 2 HEALTH CARE ACCESS DELIVERY & VALUE** CORE SERVICE 2.1 CORE SERVICE 2.2 Manage health care coverage for Alaskans in Facilitate access to affordable health care for Alaskans need PRIORITY 3 SAFE & RESPONSIBLE INDIVIDUALS, FAMILIES & COMMUNITIES **CORE SERVICE 3.1 CORE SERVICE 3.2** CORE SERVICE 3.3 Promote personal responsibility and Strengthen Alaska families Protect vulnerable Alaskans accountable decisions by Alaskans MIDDLE ADOLESCENCE [4-12] (13-19) PRENATAL CHILDHOOD ADULTHOOD DEATH 16.9% 11.5% 18.7% 13.5% 8.4% [26,050] **21.8%** [17,663] **9.2%** [28,779]



under 5 13

to 17

to 24

MISSION TO PROMOTE AND PROTECT THE HEALTH AND WELL-BEING OF ALASKANS

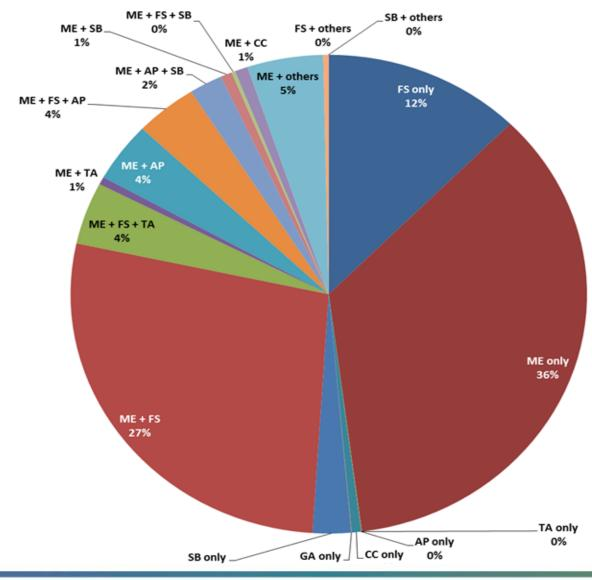
25 to 44

65 & older

45 to 64

# Individual Recipients – November 2014

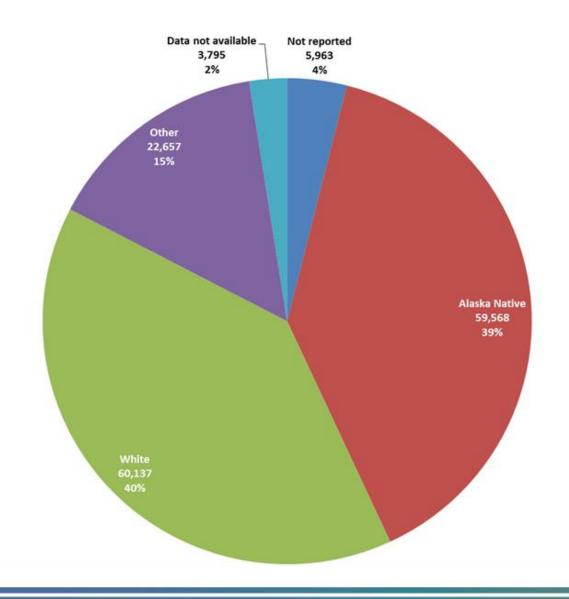
| Combination  | Recipients Percent                  |      |  |  |
|--------------|-------------------------------------|------|--|--|
| FS only      | 19,246                              | 12%  |  |  |
| ME only      | 55,194                              | 36%  |  |  |
| TA only      | 74                                  | 0%   |  |  |
| AP only      | 2                                   | 0%   |  |  |
| CC only      | 783                                 | 1%   |  |  |
| GA only      | 37                                  | 0%   |  |  |
| SB only      | 3,723                               | 2%   |  |  |
| ME + FS      | 42,540                              | 27%  |  |  |
|              |                                     |      |  |  |
| ME + FS + TA | 6,513                               | 4%   |  |  |
| ME + TA      | 803                                 | 1%   |  |  |
| ME + AP      | 6,258                               | 4%   |  |  |
|              |                                     |      |  |  |
| ME + FS + AP | 6,063                               | 4%   |  |  |
| ME + AP + SB | 3,241                               | 2%   |  |  |
| ME + SB      | 1,108                               | 1%   |  |  |
|              |                                     |      |  |  |
| ME + FS + SB | 346                                 | 0%   |  |  |
| ME + CC      | 1,261                               | 1%   |  |  |
| ME + others  | 7,391                               | 5%   |  |  |
| FS + others  | 530                                 | 0%   |  |  |
| SB + others  | 7                                   | 0%   |  |  |
| Total        | 155,120                             | 100% |  |  |
| FS           | Food Stamps                         |      |  |  |
| ME           | Medicaid                            |      |  |  |
| AP           | Adult Public Assistance             |      |  |  |
| СС           | Child Care                          |      |  |  |
| GA           | General Relief Assistance           |      |  |  |
| SB           | Senior Benefits                     |      |  |  |
| та           | Alaska Temporary Assistance Program |      |  |  |





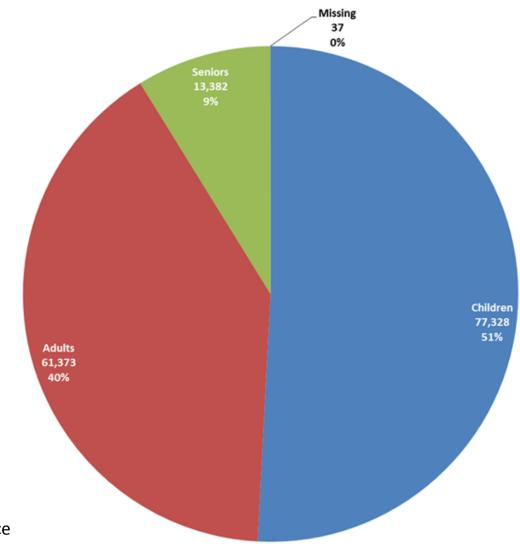
MISSION TO PROMOTE AND PROTECT THE HEALTH AND WELL-BEING OF ALASKANS

# Race, All Programs – November 2014





## Age, All Programs – November 2014



Children: 0 - 18 years Adults: 19 - 64 years Seniors: 65 + years

Age data is not available for recipients of only General Relief Assistance



| <b>Determine Eligibility</b> |  |                                    |
|------------------------------|--|------------------------------------|
|                              |  | SFY2014 Average Monthly Recipients |
|                              | Medicaid   | 115,591                            |
|                              | Supplemental Nutrition Assistance Program (SNAP) | 90,833                             |
|                              | Adult Public Assistance                          | 18,853                             |
|                              | Woman, Infant and Children                       | 20,735                             |
|                              | Alaska Temporary Assistance                      | 9,523                              |
|                              | Heating Assistance                               | 12,323 (Annual)                    |
|                              | Senior Benefits                                  | 11,086                             |
|                              | Farmers Market Nutrition Program                 | 5,965 (Annual)                     |
|                              | Child Care Assistance                            | 4,706                              |
|                              | Senior Farmers Market Nutrition Program          | 2,350 (Annual)                     |
|                              | Commodity Supplemental Food Program              | 2,100 (Annual)                     |
|                              | General Relief                                   | 172                                |
|                              | Chronic and Acute Medical Assistance             | 492                                |



| Issue Benefits |  |                             |
|----------------|--|-----------------------------|
|                |  | SFY2014 Annual Expenditures |
|                | Supplemental Nutrition Assistance Program (SNAP) | \$181,551,444               |
|                | Adult Public Assistance                          | \$59,493,505                |
|                | Woman, Infant and Children                       | \$16,842,502                |
|                | Alaska Temporary Assistance                      | \$28,179,521                |
|                | Heating Assistance                               |                             |
|                | Alaska Heating Assistance Program                | \$4,109,516                 |
|                | Low Income Heating Assistance Program            | \$9,254,202                 |
|                | Senior Benefits                                  | \$21,656,528                |
|                | Farmers Market Nutrition Program                 | \$179,000                   |
|                | Child Care Assistance                            | \$1,739,326 (Monthly)       |
|                | Senior Farmers Market Nutrition Program          | \$87,700                    |
|                | Commodity Supplemental Food                      | \$153,000                   |
|                | General Relief                                   | \$2,835,437                 |



#### **Monitor Beneficiary and Provider Compliance**

**Child Care Community Outreach Efforts** 

**Child Care Licensing** 

**Benefit Recovery** 

**Quality Assurance** 

Vendor Compliance Review and Monitoring

Fraud Investigation

- Referral and Investigate
- Data Mining
- Fraud Detection

Home and Site Visits

Research and Analysis



#### **Individual and Family Support Services**

#### **Work Services**

- Job Search and Work Activities
- Employment and Self Sufficiency Planning
- Supportive Services
- Skills Development
- Job Training
- Families First and Self-Sufficiency Activities

Policy and Program Review and Development



#### **Individual and Family Support Services**

#### Women, Infants and Children

- Breastfeeding Promotion and Support
- Health and Nutrition Education
- Access to Healthy Foods
- Nutrition Assessment
- Referral other Health and Social Services
- Immunization Referrals and Motor Voter Registration Assistance
- Access to Locally-Grown Fresh Fruits and Vegetables

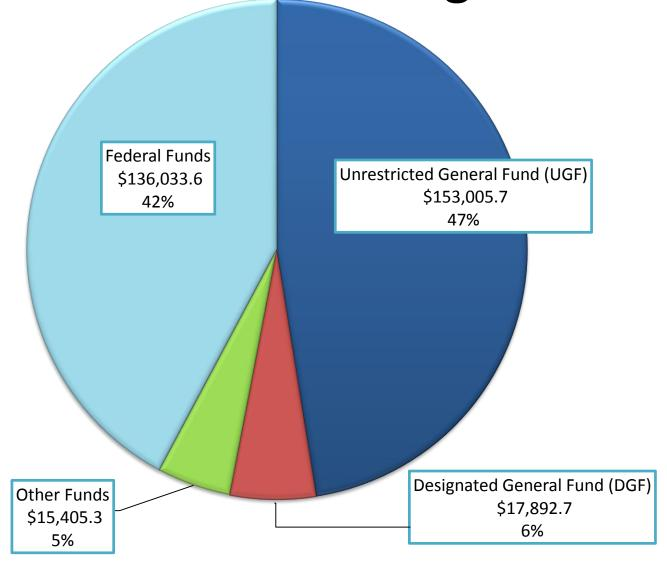


## **DPA Budget Overview**

- \$322,337.3 SFY16 Operating Budget Request
- 11.9% % of DHSS SFY16 Operating Budget Request
- 76% Issued to clients or vendors
- 24% Administrative Costs

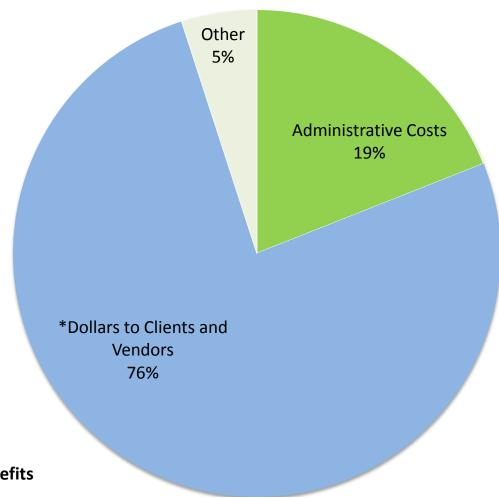


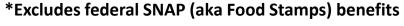
# Division Overall Funding Detail





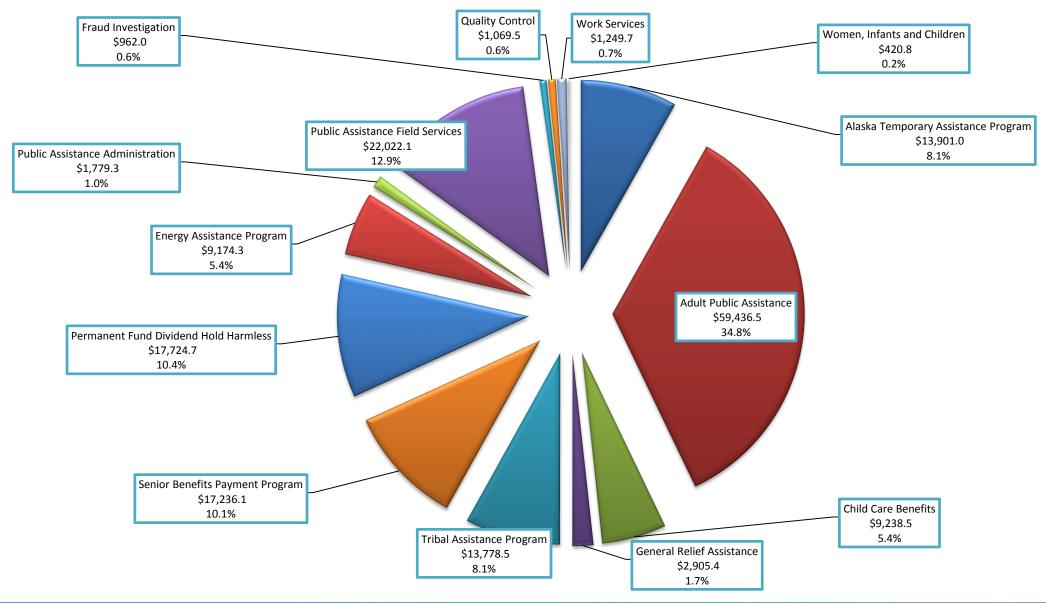
# FY2014 Public Assistance Expenditures







## Breakdown of General Funds





MISSION TO PROMOTE AND PROTECT THE HEALTH AND WELL-BEING OF ALASKANS

# Public Assistance FY2016 Governor's Operating Budget Transactions

| Alaska Temporary Assistance Program | (1,072.6) DGF                     | Reduce projected lapse balance.                               |
|-------------------------------------|-----------------------------------|---|
| Adult Public Assistance             | (2,372.4) UGF                     | Reduce projected lapse balance.                               |
| Tribal Assistance Program           | (681.8) UGF                       | Reduce projected lapse balance.                               |
| Senior Benefits Program             | (5,091.6) UGF                     | 20% reduction to the two lower payment levels of the program. |
| Energy Assistance<br>Program        | (3,500.0) UGF                     | Reduce projected lapse balance.                               |
| Field Services                      | 1,385.6 (Fed)<br>1,385.7 (MHTAAR) | Increment for Medicaid expansion.                             |



### Recent Successes

- \$907,161 in bonus awards for outstanding performance administering the Food Stamp Program in FFY 2013
- Major steps in development of a Quality Recognition & Improvement System with thread, Alaska's statewide Child Care Resource and Referral Network and other early childhood partners

#### Recent Successes

- \$7.78 million the SFY14 combined amount of cost avoidance, fraud claims and direct savings imposed for program disqualifications
- Successful implementation of the SPIRIT system for the Women, Infants and Children's program.
- Pilot of Hospital Presumptive Eligibility

## **Current Challenges**

#### Public Assistance Applications Out of Timeframes

| Program            | 12/1/2014 | 2/16/15 | 2/23/15 |
|--------------------|-----------|---------|---------|
| Medicaid           | 6,325     | 7,242   | 7,441   |
| All Other Programs | 3,662     | 3,413   | 3,243   |
| Total              | 9,987     | 10,655  | 10,684  |

- Most urgent challenge the division is addressing serious workload issues in advance of Medicaid Expansion.
- Leveraging technology effectively to reduce operational costs
- Business Process Improvements
- Implementing changes mandated by reauthorization of the Child Care and Development Block Grant in Nov. 2014



## Moving Forward

- Risk of potential increase to caseloads due to economic changes associated with the state revenue streams are anticipated.
- The division is looking at long range programmatic impacts of minimum wage increases.
- Pursuing Partnerships
  - Office of Children's Services
  - Public Health Section of Women's, Children's & Family Health
  - Department of Labor Workforce Innovation and Opportunity Act
  - Tribal Organizations Health Care, Tribal TANF, & Tribal Child Care



## QUESTIONS?

## Thank You

Division of Public Assistance: <a href="http://dhss.alaska.gov/dpa/Pages/default.aspx">http://dhss.alaska.gov/dpa/Pages/default.aspx</a>

Child Care Program: <a href="http://dhss.alaska.gov/dpa/Pages/ccare/default.aspx">http://dhss.alaska.gov/dpa/Pages/ccare/default.aspx</a>

WIC Nutrition Education: <a href="http://dhss.alaska.gov/dpa/Pages/nutri/wic/wiceducation.aspx">http://dhss.alaska.gov/dpa/Pages/nutri/wic/wiceducation.aspx</a>

