





# State of Alaska Department of Natural Resources Overview Senate Finance Committee February 23, 2015

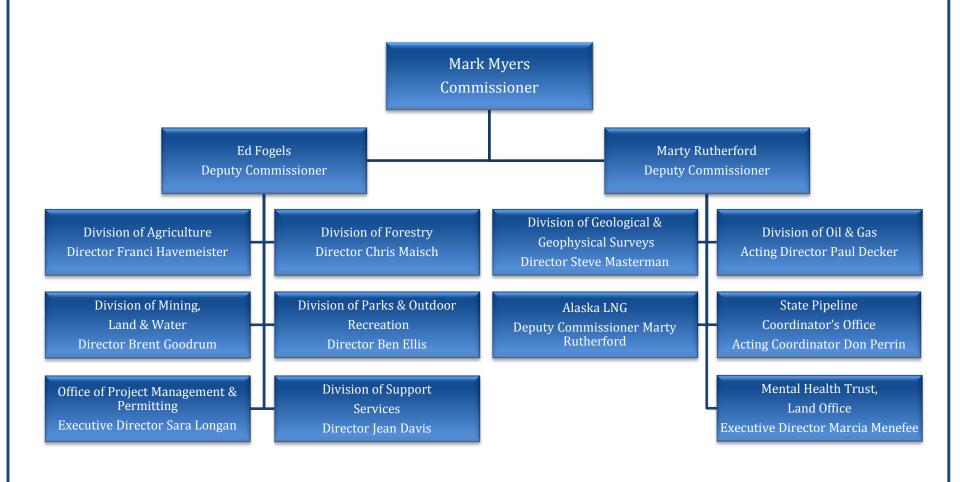








## DEPARTMENT OF NATURAL RESOURCES - ORGANIZATION CHART -




### DEPARTMENT OF NATURAL RESOURCES - CORE SERVICES -

- Foster responsible commercial development and use of state land and natural resources, consistent with the public interest, for long-term wealth and employment.
- Mitigate threat to the public from natural hazards by providing comprehensive fire protection services on state, private and municipal lands, and through identifying significant geologic hazards.
- Provide access to state lands for public and private use, settlement, and recreation.
- Ensure sufficient data acquisition and assessment of land and resources to foster responsible resource and community development and public safety.

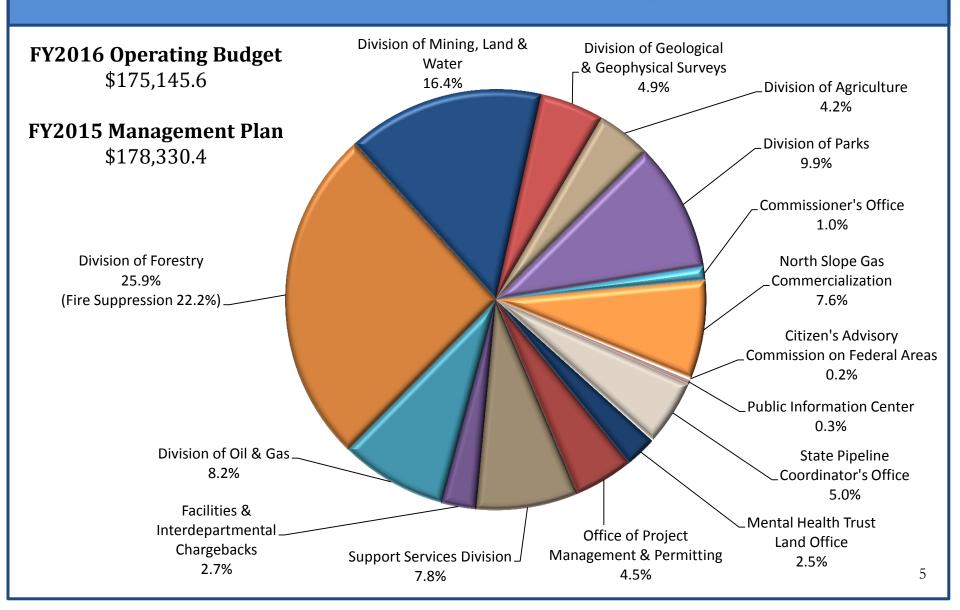
#### DNR FY2016 GOVERNOR AMENDED BUDGET - EMPLOYEES -

DNR will employ about 1,060 Alaskans in full-time and seasonal positions, in 29 locations, with main offices in Anchorage, Juneau, Fairbanks and Palmer, and regional offices throughout the state.

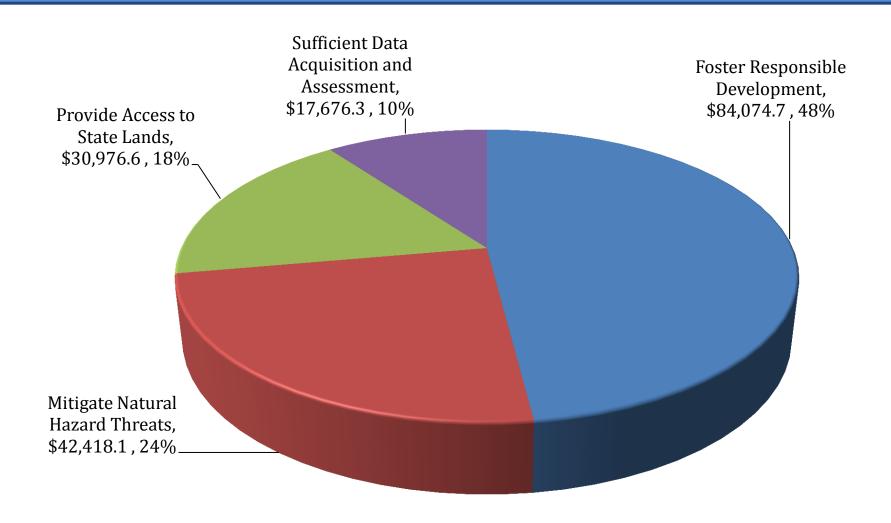
|                       | FT  | PT  | NP  | Total | •        |
|-----------------------|-----|-----|-----|-------|----------|
|                       |     |     |     |       |          |
| FY2012                |     |     |     |       | % Change |
| Management            |     |     |     |       | from     |
| Plan                  | 759 | 248 | 93  | 1,100 | FY2012   |
| FY2013                |     |     |     |       |          |
| Management            |     |     |     |       |          |
| Plan                  | 755 | 241 | 103 | 1,099 | -0.09%   |
| FY2014                |     |     |     |       |          |
| Management            |     |     |     |       |          |
| Plan                  | 757 | 243 | 112 | 1,112 | 1.09%    |
| FY2015                |     |     |     |       |          |
| Management            |     |     |     |       |          |
| Plan                  | 759 | 238 | 110 | 1,107 | 0.64%    |
| FY2016                |     |     |     |       |          |
| <b>Governor Amend</b> | 734 | 219 | 107 | 1,060 | -3.64%   |



### DNR FY2016 GOVERNOR AMENDED BUDGET - OPERATING BUDGET BY DIVISION / OFFICE -



### DNR FY2016 GOVERNOR AMENDED BUDGET - OPERATING BUDGET BY CORE SERVICES -



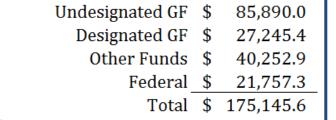
#### DNR FY2016 GOVERNOR AMENDED BUDGET - OPERATING BUDGET BY FUND TYPE -

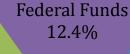
Reimbursable Services Agreements (RSAs)
Mental Health Receipts

• Industry Reimbursements

• Permanent Fund Receipts

- Fees (Parks, Recorder's Office, Permits)
- Land Disposal Income Fund
- Timber Receipts
- ARLF
- Vehicle Rental Tax





Other Funds 23.0%

Designated General Fund

15.6%

Undesignated General Fund 49.0%

### DNR FY2016 GOVERNOR AMENDED BUDGET - SUMMARY -

#### SUMMARY OF FY2016 GOVERNOR'S AMENDED BUDGET DEVELOPMENT

|  |                 |            | Funding Sources |              |            |              | <u>Positions</u> |            |           |              |  |  |
|--|-----------------|------------|-----------------|--------------|------------|--------------|------------------|------------|-----------|--------------|--|--|
|  | <u>Division</u> | <u>UGF</u> | <u>DGF</u>      | <u>Other</u> | <u>Fed</u> | <u>Total</u> | <u>PFT</u>       | <u>PPT</u> | <u>NP</u> | <u>Total</u> |  |  |
| FY2015 Management Plan:  |                 | 88,072.8   | 26,468.5        | 41,970.0     | 21,819.1   | 178,330.4    | 759              | 238        | 110       | 1,107        |  |  |
| FY2016 Adjusted Base (Legislative Finance) Actions:                          |                 |            |                 |              |            |              |                  |            |           |              |  |  |
| Net FY16 Contractual Salary Inc and Health Ins Rate Reductions               | Multiple        | 1,017.7    | 363.2           | 400.5        | 103.2      | 1,884.6      |                  |            |           | -            |  |  |
| Reversal of AKLNG Fiscal Note for SB138                                      | AKLNG           | (8,986.7)  |                 |              |            | (8,986.7)    | (6)              |            |           | (6)          |  |  |
| Reversal of Mental Health Trust Land Office Administrative Budget            | MHTLO           |            |                 | (4,071.4)    |            | (4,071.4)    |                  |            |           | -            |  |  |
| Reversal of Other One-Time Appropriations                                    | Multiple_       | (1,459.5)  |                 |              |            | (1,459.5)    |                  |            |           | -            |  |  |
| FY2016 Adjusted Base (Legislative Finance:                                   |                 | 78,644.3   | 26,831.7        | 38,299.1     | 21,922.3   | 165,697.4    | 753              | 238        | 110       | 1,101        |  |  |
|  |                 |            |                 |              |            |              |                  |            |           |              |  |  |
| FY2016 Governor Amended Budget Increments:                                   |                 |            |                 |              |            |              |                  |            |           |              |  |  |
| Restore Gas Pipeline AKLNG Project Funding to FY2015 Level (SB138)           | AKLNG           | 8,986.7    |                 |              |            | 8,986.7      | 6                |            |           | 6            |  |  |
| Additional Funding for Gas Pipeline AKLNG Project                            | AKLNG           | 4,200.0    |                 |              |            | 4,200.0      | 1                |            |           | 1            |  |  |
| Spending and Receipt Authority for Pipeline and Gas Line Projects            | SPCO            |            |                 | 585.2        |            | 585.2        |                  |            |           | -            |  |  |
| Restore Mental Health Trust Land Office Administrative Budget                | MHTLO           |            |                 | 4,071.4      |            | 4,071.4      |                  |            |           | -            |  |  |
| Additional Funding for Mental Health Trust Land Office Administrative Budget | MHTLO_          |            |                 | 255.6        |            | 255.6        |                  |            |           | -            |  |  |
| Subtotal Increments  |                 | 13,186.7   | 0.0             | 4,912.2      | 0.0        | 18,098.9     | 7                | 0          | 0         | 7            |  |  |

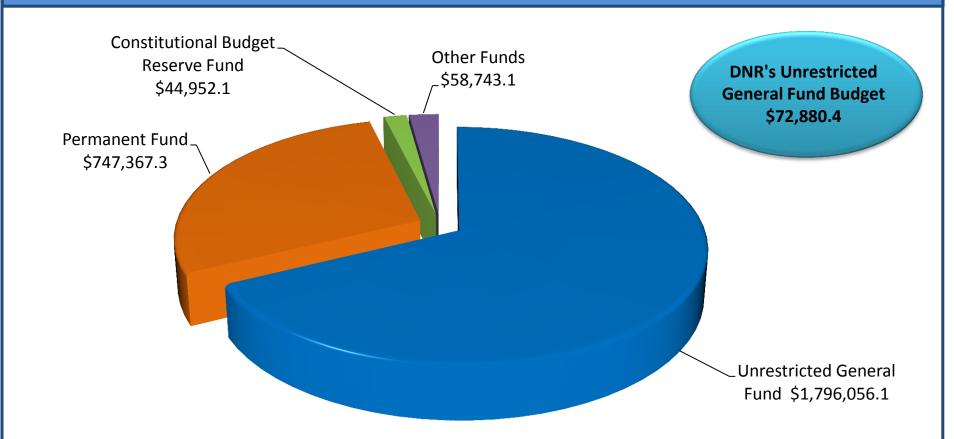
#### DNR FY2016 GOVERNOR AMENDED BUDGET - SUMMARY -

#### SUMMARY OF FY2016 GOVERNOR'S AMENDED BUDGET DEVELOPMENT

|  | Funding Sources |            |          |              | <u>Positions</u> |              |            |            |           |              |
|--|-----------------|------------|----------|--------------|------------------|--------------|------------|------------|-----------|--------------|
|  | Division        | <u>UGF</u> | DGF      | <u>Other</u> | <u>Fed</u>       | <u>Total</u> | <u>PFT</u> | <u>PPT</u> | <u>NP</u> | <u>Total</u> |
| FY2016 Governor Amended Budget Decrements (alphabetical by division):                              |                 |            |          |              |                  |              |            |            |           |              |
| Eliminate Funding for Natural Resources Conservation and Development Board                         | Agriculture     | (116.5)    |          |              |                  | (116.5)      |            |            |           | -            |
| Agricultural Program Consolidation and Efficiencies  | Agriculture     | (71.9)     |          |              |                  | (71.9)       | (1)        |            |           | (1)          |
| Eliminate Ethnobotany Program and Garden   | Agriculture     | (147.8)    |          |              |                  | (147.8)      | (1)        | (2)        |           | (3)          |
| Delete Special Assistant to the Commissioner Position C  | ommissioner     | (70.0)     |          |              |                  | (70.0)       | (1)        |            |           | (1)          |
| Elimination of Airborne Geophysical Surveys and Support for Geothermal and Coal Resources          | DGGS            | (1,000.0)  |          |              |                  | (1,000.0)    | (4)        |            |           | (4)          |
| Eliminate Iditarod Trail Oversight and Management  | DMLW            | (100.9)    |          | (137.0)      |                  | (237.9)      | (2)        |            |           | (2)          |
| Eliminate Public Access Assertion and Defense Unit   | DMLW            | (1,547.8)  |          |              |                  | (1,547.8)    | (6)        |            |           | (6)          |
| Consolidation of Regional Management in Forestry Area Office                                       | Forestry        | (50.0)     |          |              |                  | (50.0)       | (1)        |            |           | (1)          |
| Reorganize the McGrath Fire Suppression Protection Area and Discontinue the Wildland Fire Academy  | Forestry        | (1,100.0)  |          |              |                  | (1,100.0)    |            | (16)       |           | (16)         |
| Eliminate Coordination of Agency Input to Forest Service Tongass Planning and Timber Sale Projects | Forestry        | (111.0)    |          | (16.1)       |                  | (127.1)      | (1)        |            |           | (1)          |
| Restructure of Oil and Gas as a Result of Work Process Improvements                                | Oil & Gas       | (644.0)    |          |              |                  | (644.0)      | (3)        |            | (2)       | (5)          |
| Reduce Alaska National Interest Lands Conservation Act (ANICLA) Office                             | OPMP            | (226.0)    |          |              |                  | (226.0)      | (1)        |            |           | (1)          |
| Eliminate Coordination of Agency Input to Forest Service Tongass Planning and Timber Sale Projects | OPMP            | (37.5)     |          |              |                  | (37.5)       |            |            |           | -            |
| Reduce Receipt Authority for Permitting Coordination Projects                                      | OPMP            |            |          | (500.0)      |                  | (500.0)      |            |            |           | -            |
| Decrease Exxon Valdez Oil Spill Authorization to Match Trustee Council Budget                      | OPMP            |            |          | (246.9)      |                  | (246.9)      |            |            |           | -            |
| Reallocation of Administrative Duties to Recognize Efficiencies in Parks                           | Parks           | (25.0)     |          |              | (15.0)           | (40.0)       | (1)        |            |           | (1)          |
| Reorganization of State Pipeline Coordinator's Office  | SPCO            |            | (80.0)   | (438.9)      |                  | (518.9)      | (3)        |            |           | (3)          |
| Delete Petroleum Systems Integrity Office  | SPCO/PSIO       | (607.6)    |          |              |                  | (607.6)      |            |            |           | -            |
| Centralize Information Technology Functions and Services   | SSD             | (85.0)     |          |              |                  | (85.0)       | (1)        |            |           | (1)          |
| Recorder's Office Consolidation and Efficiencies   | SSD             |            | (173.3)  |              |                  | (173.3)      |            | (1)        |           | (1)          |
| Delete Excess Authorization from Miscellaneous Components  | Multiple_       |            |          | (952.5)      | (150.0)          | (1,102.5)    |            |            | (1)       | (1)          |
| Subtotal Decrements  |                 | (5,941.0)  | (253.3)  | (2,291.4)    | (165.0)          | (8,650.7)    | (26)       | (19)       | (3)       | (48)         |
|  |                 |            |          |              |                  |              |            |            |           |              |
| FY2016 Governor Amended:   | =               | 85,890.0   | 26,578.4 | 40,919.9     | 21,757.3         | 175,145.6    | 734        | 219        | 107       | 1,060        |
| Companies  |                 |            |          |              |                  |              |            |            |           |              |
| Comparisons:  % Change FY2016 Adjusted Base to FY2016 Governor Amended                             |                 | 9.2%       | -0.9%    | 6.8%         | -0.8%            | 5.7%         | -2.5%      | -8.0%      | -2.7%     | -3.7%        |
| % Change FY2015 Management Plan to FY2016 Governor Amended   |                 | -2.5%      | 0.4%     | -2.5%        | -0.3%            | -1.8%        | -3.3%      | -8.0%      | -2.7%     | -4.2%        |
| Comparison Excluding AKLNG:  |                 | 2.3/0      | 3.470    | 2.5/0        | 0.570            | 1.070        | 3.370      | 3.070      | 2.770     | 7.270        |
| ,  |                 | 72 702 2   | 26 570 4 | 40.010.0     | 21 757 2         | 161.058.0    | 727        | 210        | 107       | 1.053        |
| FY2016 Governor Amended excluding AKLNG  |                 | 72,703.3   | 26,578.4 | 40,919.9     | 21,757.3         | 161,958.9    | 727        | 219        | 107       | 1,053        |
| % Change FY2016 Adjusted Base to FY2016 Governor Amended excluding AKLNG                           |                 | -7.6%      | -0.9%    | 6.8%         | -0.8%            | -2.3%        | -3.5%      | -8.0%      | -2.7%     | -4.4%        |

#### DNR REVENUE GENERATION

DNR GENERATED REVENUE COMPARED TO DNR'S UNRESTRICTED GENERAL FUND BUDGET ANNUAL AVERAGE FOR FY2006 - FY2014 (IN THOUSANDS)



#### DNR generates an average of \$2.6 billion in revenue annually.

Additionally, of the \$3.38 billion in unrestricted general fund tax revenue collected by the Department of Revenue in FY2014, \$2.61 billion was generated from oil & gas and mining activities.

