# DHSS – Division of Juvenile Justice

# Presentation to House Finance Sub-Committee

June 18, 2013

# Results based measurement



# **Probation Offices**





Facilities providing Secure detention Facilities providing Treatment services Nome Fairbanks 🗐 Anchorage C Bethel 📵 Juneau Ketchikan





### > Intake Investigation

- Screening
- Interview
- Referral for services
- Victim impact
- Diversion, Adjustment
- Formal Response

#### Court Services

- Delinquency Petition
- Court Reports and Appearances
- Department of Law collaboration
- Victim Services

### Case Management

- Risk and Needs Assessment
- Treatment Planning
- Referral for services
- Placement
- Transitional services

### Supervision

- Assessments
- Juvenile Community Supervision
- Connect Juveniles to services
- Interstate compact

## Community Outreach

- School involvement
- Prevention services
- Community Presentations and Education



DHSS – Division of Juvenile Justice





- Measurement
  - Cost
  - Quality
  - Success

Effectiveness measure:

Rate of success for juveniles released from DJJ Probation

Efficiency measure:

Annual cost of services per number of Referrals

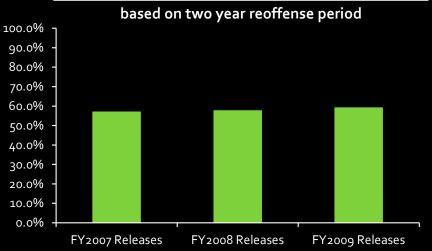


DHSS – Division of Juvenile Justice

# **Probation Performance Measurements:**

# Effectiveness:

# **DJJ FORMAL PROBATION SUCCESS**



$$Measurement = \frac{Probation\ costs}{Number\ of\ Referrals}$$

FY2012

Referrals: 3,859

Cost per Referral: \$3,313





### Operations

- Safety & Security
- Food
- Housing & Maintenance
- Building renovations and upgrades
- Medical
- Transportation
- Administration

#### Crisis Stabilization

- Health Assessment and Services
- Mental Health and Suicide screenings
- Behavioral Health Intervention
- Safety & Security

#### Detention Services

- Admissions
- Court
- Family Involvement

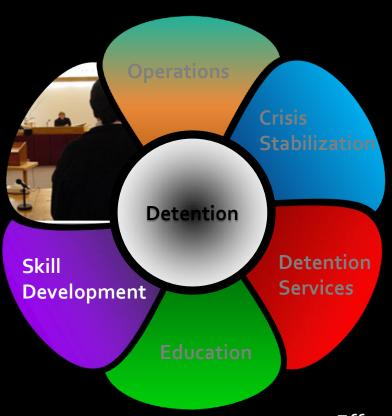
#### Education

- Maintain educational progress
- Math & Reading Skills

## Skill Development

- Life Skills Development
- Social Skills Development
- Substance Abuse Education
- Victim Impact Classes







- Measurement
  - Cost
  - Quality
  - Success

Effectiveness measure:

Rate of success for juveniles released from DJJ Detention

# Efficiency measure:

Annual cost of detention services based on average daily population.



**Detention Performance Measurements:** 

Effectiveness:

Readmits to detention


Efficiency:

Measure: cost per day based on average daily population

FY2012

Average Daily Population: 115.1

Cost per day per occupied bed: \$604





DHSS – Division of Juvenile Justice

## Operations

- Safety & Security
- Housing & Maintenance
- Food
- Building renovations and upgrades
- Medical
- Transportation
- Administration

#### Treatment Services

- Assessment
- Cultural
- Clinical
- Crisis intervention
- Strengthening Families
- Case Management
- Visitation

#### Education

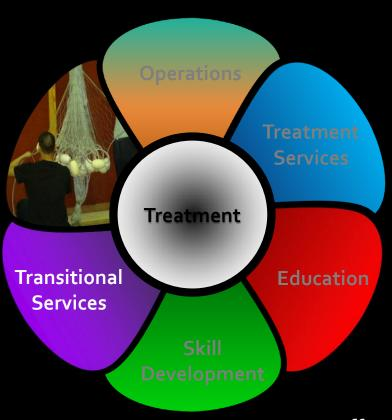
- High School diploma
- GED
- Math & Reading Skills

## Skill Development

- Aggression Replacement Training
- Vocational training
- Cultural competency
- Substance Abuse Treatment
- Victim Impact Classes)

#### > Transitional Services

- Case Planning
- Community Supervision
- Reassessment
- Referral services





- Measurement
  - Cost
  - Quality
  - Success

# Effectiveness measure:

Rate of success for juveniles released from DJJ Institutional Treatment

# Efficiency measure:

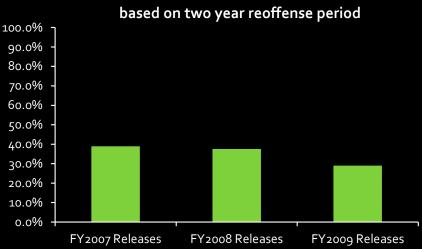
Annual cost of treatment services based on average daily population.



# **Treatment Performance Measurements:**

Effectiveness:





Efficiency: Measure: cost per day based on average daily population

 $\frac{Treatment Costs}{Average Daily Population} / 365$ 

FY2012

Average Daily Population: 96.1

Cost per day per occupied bed: \$515



DHSS – Division of Juvenile Justice





